

Table of Contents

Executive Summary/Accomplishments Fiscal year 2006-2007	
Ten Year Plan detailing future needs for Planning, Construction, Maintenance and Operations of the Highway System	Section 1
Coordination of State and Federal programs for Mass Transportation	Section 2
Summary of contract and procurement activity	Section 3

2007 Annual Report Section I- EXECUTIVE SUMMARY

Description of the Department of Transportation

The South Carolina Department of Transportation (SCDOT) is charged with the responsibility of systematic planning, design, construction, maintenance, and operation of the state highway system and coordinating mass transit services. SCDOT operates and maintains 41,500 miles of roads and bridges, which ranks as the fourth largest state-owned highway system in the nation according to the Federal Highway Administration. The agency's emphasis in 2007, and into the foreseeable future, is on system maintenance and preservation, safety, and environmental stewardship.

Mission and Values:

SCDOT coordinates state and federal programs relating to highways and public transportation among all departments, agencies, and government entities throughout South Carolina along with other duties and matters as may be delegated by law. The goal of the Department is to provide adequate, safe, and efficient transportation services for the movement of people and goods. With the recent increase in local-option sales taxes for transportation, the creation of the South Carolina Transportation Infrastructure Bank, and the continued development of regional and metropolitan planning organizations, the importance of partnering has grown. The Department has committed itself to collaboration and consultation in the exercise of its responsibilities.

SCDOT is now a cabinet agency taking much of its operational direction from the executive branch of state government, but it must continue to follow numerous federal laws and regulations associated with the Federal-Aid Highway and Federal Transit programs. SCDOT has embraced a number of recent trends in federal transportation policy, emphasizing the importance of:

- 1. Making highway safety the agency's number one priority
- 2. Proactively consulting with affected individuals and stakeholders
- 3. Addressing congestion management in innovative ways
- 4. Using intelligent transportation systems (ITS)
- 5. Making transportation plans consistent with local planned growth and development plans
- 6. Creating bicycle and pedestrian alternatives
- 7. Making projects and programs sensitive to the human and natural environment
- 8. Considering homeland security as a distinct planning factor
- 9. Forming Public-Private partnerships to meet the transportation needs of the state.

Major Achievements from the Past Year

- . The highlights of some of the major SCDOT achievements and awards for FY 2007 include the following:
 - FHWA and the Roadway Safety Foundation Awards for the CRISOS Program and the Work Zone High Visibility Campaign

- FHWA and the Roadway Safety Foundation Awards for the CRISOS Program and the Work Zone High Visibility Campaign
- 2007 Global Achievement Award "Quality Management in Construction and Maintenance, International Road Federation"
- National Certificate of Achievement for Excellence in Financial Reporting Program, Government Finance Officers Association (second award)
- FHWA Exemplary Ecosystem Award for Sandy Island
- Innovations in Outdoor Advertising Award, National Alliance of Highway Beautification Agencies
- Innovation Award in Transportation for the Integrated Transportation Management System from Intergraph
- SCDOT recycled 2,448,730 *tons* of material during FY 2007 that included 113,843 *tons* of recycled asphalt pavement and 110,375 *tons* of bridge concrete
- National Askew Award for Excellence presented to Herbert J. Cooper, Certified Public Manager, District 1 Engineering Office

Key Strategic Goals for Present and Future Years

SCDOT has a Strategic Plan that is also referred to as the "Five Big Rocks." Below are the key components of the Strategic Plan:

- Increase <u>safety</u> on South Carolina's transportation system and within the agency;
- Continue to maintain and preserve the infrastructure across South Carolina;
- Excel in *customer service*, internally and externally;
- Use resources wisely and efficiently; and
- Improve *employee development* for all employees.

Opportunities and Barriers

During the year, the South Carolina General Assembly held numerous public hearings and committee meetings on the subject of SCDOT reform. This was largely in response to the findings and concerns outlined in a 2006 report by the South Carolina Legislative Audit Council (LAC). As a result of the LAC report and a strong lobbying effort by the states environmental community to revise the way highway projects are selected, Act 114 reforming SCDOT was signed into law by Governor Mark Sanford in June 2007. This legislation will require the development of new procedures and regulations. Upon passage of Act 114, SCDOT immediately began taking action to transform the agency to conform to the requirements of the new law. Governor Sanford appointed H.B. Limehouse, Jr. as the first Secretary of Transportation. The newly constituted SCDOT Commission elected Commissioner Bobby T. Jones as its Chairman.

Aside from restructuring legislation, SCDOT continues to move forward with the implementation of Act 176 of 2005, which provides state funding for system maintenance. Highway maintenance funding resulting from that legislation exceeded first year projections by almost \$4M. Funds resulting from the passage of Act 176 allowed SCDOT to enter contracts to resurface approximately 295 miles of non-federally eligible secondary roads in 2007. The County Transportation Committees awarded contracts for the resurfacing of an additional 112 miles of non-federally eligible roads in 2007. This

resulted in a total of **407** miles; however, the state should be resurfacing roughly 1,400 miles of these roads per year.

The skyrocketing cost of oil has driven the prices of gasoline, asphalt, steel, and cement up to three times the rate of inflation found in the consumer price index (CPI). The revenue impact has been particularly troublesome because South Carolina does not index fuel user fee rates for inflation and because the state is overly dependent on motor fuel revenues for highway funding. State General Fund growth has outpaced state highway funding by almost a four-to-one ratio over the last forty years, yet very few revenue adjustments have been made to share this growth with the highway program. This financial reality was masked in recent years by the state's issuance of highway bonds, but these bonds have been virtually exhausted and recurring state-source highway revenues are the lowest per- mile in the nation.

This financial environment has fostered efficiency and productivity. According to a report by the Reason Foundation, The 16th Annual Report on the State Highway Systems, South Carolina is ranked second in the nation for overall cost effectiveness.

Because of South Carolina's relatively low user fee on motor fuel many truckers purchase fuel here before crossing the border into other states. The state is required by International Fuel Tax Agreement (IFTA) to compensate other states when truckers purchase fuel here that is consumed elsewhere. The federally mandated IFTA program is administered by the Department of Motor Vehicles on behalf of the trucking industry; however, funding for administration of the program is currently coming from the State Highway Fund rather than the General Fund. The IFTA program, is not only resulting in the loss of revenue to other states, it is also costing the Highway Fund roughly \$1 million per year to administer.

Federal highway funding for Federal Fiscal Year (FFY) 2006 was less than expected, especially for those programs that are used to develop the Statewide Transportation Improvement Program (STIP). This lower level of funding carried into FFY 2007 as the Federal Highway Administration operated under a Continuing Resolution until February 2007, when funding levels were finally raised to the levels that were promised in 2005. The lack of growth in the federal-aid program, along with inflation, had a negative impact on the agency's ability to accurately project cash flow for the year. This has caused unpredictability in the advertisement in the award of construction and resurfacing contracts, thus creating a level of uncertainty among the states' highway contractors.

Highway maintenance remains the Department's greatest challenge as the state's 41,500 miles of roads and 8,329 bridges continue to age. This is primarily a state responsibility since federal dollars must be used for specific purposes designated by Congress. While overall highway funding in South Carolina is expected to increase over the next five years, a portion will be in the form of Congressional earmarks. The predicted increases will require additional state matching dollars, thus putting a greater strain on the state's ability to provide highway maintenance dollars. Earmarks actually impact the STIP because funding comes out of the South Carolina federal funding. Because of this

SCDOT informed the state's congressional delegation in 2007 that it could only provide matching funds for earmark projects already poised to move forward as part of the STIP. All other earmarks will require matching dollars from outside sources.

Today's high fuel prices encourage people consider to alternative transportation such as rail and bus. This presents the Department with an opportunity to enhance transit services and advance rail planning. The greatest barrier to progress in the field of public transportation in SC remains funding, Less than 50 cents of every transit dollar sent to Washington is returned to SC for use in Mass Transit.

New Directions - The Secretary of Transportation recommended and the Commission approved the change in South Carolina State Highway Road signs as depicted to the right. These signs will go into effect during the normal replacement cycle of signs currently in use. The SC 90 route was chosen to unveil the new design because it signifies SCDOT's 90th year, 1917-2007.



Funding and Planning - Despite funding barriers, SCDOT has created opportunities to move forward. In 2007, the SCDOT Commission elected to reduce the state secondary system "cap" each time a road was removed from the state system. The Commission also shifted its method of disbursing secondary resurfacing dollars to a formula that takes statewide road conditions more heavily into consideration. The previous formula divided funds strictly on the basis of Engineering Districts, with priorities being set within each district based on need.

In the spring of 2007, the Commission reviewed a draft Statewide Project Priority List that had been prepared by the Engineering Division based on empirical analyses of each identified project throughout the state. Later the Legislature included a similar prioritization requirement in Act 114. This new priority list will provide an excellent tool for selecting projects to be included in the State Transportation Improvement Program. But funding remains to be the biggest challenge facing SCDOT as needs continue to outweigh resources.

Each year, the state appropriations process focuses almost exclusively on general fund agencies with no built-in review of transportation needs that are funded by the State Highway Fund. State Highway Fund revenues are not included in the annual Board of Economic Advisors (BEA) briefing to the House Ways and Means Committee and the Senate Finance Committee. This has contributed toward the long-term disparity in growth between the General Fund and the State Highway Fund.

Our neighboring states have done a better job of investing in their state highway systems by either supplementing their motor fuel revenues with other sources of funding, historically placing their roads under local control instead of state ownership, or indexing revenues to inflation. The following chart is based on recurring revenues and cash. This data came from 2005 Federal Highway Administration statistics and 2007 Census Bureau population estimates.

	Per Capita	Per Mile	Per Capita Per 100 Miles*
South Carolina	\$140	\$14,632	\$0.34
North Carolina	\$244	\$27,368	\$0.31
Georgia	\$108	\$56,464	\$0.60
US	\$221	\$85,046	\$1.42

*The "Per Capita Per 100 Miles" number shows how much each citizen contributes annually in user fees for each 100 miles in the state highway system. In effect, the South Carolina taxpayer pays 34¢ per year in user fees for the use of 100 miles of highways, while across the nation taxpayers pay \$1.42.

SCDOT is guided by the 20-year needs assessment and plans from the states ten Councils of Government, ten Metropolitan Planning Organizations, and data derived from the continuous inspection of all roads and bridges. To better understand the state's true needs, SCDOT has convened a comprehensive group of stakeholders in 2007 to update the 20-year Statewide Multimodal Plan that should be completed in early 2008.

Focus on Customer Service

SCDOT takes pride in rapid response, as evidenced by the team repair effort needed to replace a portion of the J. E. McTeer Bridge (Beaufort County) and the Lockhart bridge repair on SC Route 9 (Union County). These efforts involved meeting with community groups to discuss plans and traffic routing. The Secretary of Transportation, State Highway Engineer and District Engineering Administrator personally met with community leaders and the public.

Completion of Projects

The following is a list of major construction projects completed during 2007.

- 1. 9 miles of widening from 2 to 5 lanes along SC 5 from 1000 feet south of Cherokee County Line to 1600 feet south of US 29. Includes two bridges totaling 300 feet. Performed by Eagle Construction Company for a cost of \$31,837, 913.
- 2. The upgrade of the West Georgia Road interchange near Simpsonville included the widening of 1.7 miles of I-385 plus 4.5 miles on West Georgia Road, ramps, and side roads, including 1 bridge over I-385. Performed by C.W. Matthews Contracting Company for a cost of \$25,507,973.
- 3. The upgrade of the Harrison Bridge Road interchange near Simpsonville included the widening of 1.7 miles of I-385 plus 5 miles on Harrison Bridge Road, ramps, and side roads, including 1 bridge over I-385 and I bridge over Payne Creek. Performed by U.S. Constructors at a cost of \$24,010,179.
- 4. 12.8 miles of widening from 2 to 5 lanes along SC 38/US 501 from 0.74 miles east of US 301 to 0.45 miles west of US 501(Marion Bypass) in Dillon and Marion Counties. Includes a 179 foot bridge. Performed by Weaver Company at a cost of \$23,117,688.
- 5. 7.5 miles of widening from 2 to 5 lanes along SC 290 from SC 296 to US 221. Includes a 201 foot bridge over CSX Railroad. Performed by E.S. Wagner Company at a cost of \$17.419.050.
- 6. 8.5 miles of widening from 2 to 5 lanes along US 521 from South Guignard Parkway to Clarendon County Line. Includes 0.9 miles along South Guignard Parkway and a 100

- foot bridge over Turkey Creek. Performed by C. Ray Miles Construction at a cost of \$17,271,863.
- 7. 4.9 mile project on SC 34 over the Great Pee Dee River replaced 6 overflow bridges and approaches. This amounted to 3,724 feet of bridge deck replacement and 4.25 miles of roadway resurfacing. Performed by R.R Dawson Bridge Company at a cost of \$16,928,351.
- 8. 7 miles of widening from 2 to 5 lanes along US 378 from US 301 in Turbeville to west of S-18 in Clarendon and Florence Counties. Includes a 135 foot bridge over Douglas Swamp. Performed by U.S. Group Inc. at a cost of \$16,289,919.
- 9. 1.8 mile project near the town of Roebuck eliminated an at grade railroad crossing with a bridge over CSX Railroad. It also included a bridge over Reedy Creek. Performed by McMillian-Carter Inc. at a cost of \$15,848,598.
- 10. 4.2 miles of widening from 2 to 5 lanes along SC 60 (Lake Murray Blvd.) from S-107 (Old Bush River Road) to S-175 (Irmo Drive). Performed by U.S. Group Inc. at a cost of \$14,120,386.

Ten-Year Highway Plan

Section 57-3-760 describes the requirement for an Annual Report from SCDOT and as part of this report asks for a ten- year plan detailing the future needs of the state in the fields of planning, construction, maintenance, and the operation of the state highway system.

In June of 2007, Act 114 was signed into law requiring the SCDOT Commission to ensure that transportation projects originate from an established priority list to the extent permitted by federal laws taking into consideration the following criteria: Financial viability, public safety, potential for economic development, traffic volume and congestion, truck traffic, pavement quality, environmental impacts, alternative transportation solutions, and consistency with local comprehensive plans.

SCDOT, in consultation with its partners, established ranking procedures for projects in the areas of bridge needs, intersections, primary and secondary system road widenings, new location corridors, interstate widenings, interchange and maintenance, mass transit, Congestion Mitigation and Air Quality (CMAQ) projects, traffic control devices, and other state and federally funded programs.

Reduce the Number of Miles in the State System

The SCDOT Commission placed a cap on the size of the ever growing secondary system in 1994 in an effort to reduce the burden on the Department's under funded maintenance program. Reducing the size of the system could best be accomplished by transferring all or a portion of the non-federal aid secondary roads to the counties or local municipalities. This is typical in most states. Many of these roads are located in residential areas and are therefore not significant to the movement of goods and services on a statewide basis. Reducing the size of the state system would enable SCDOT to provide a higher level of service on major roads, than is presently possible given the limited funds available for maintenance.

The key goals SCDOT placed emphasis on in 2007 included:

Pavement Improvement and Preservation Program

All roads on the state highway system are evaluated on a regular basis to determine the structural condition of the pavement. Interstate routes are evaluated annually, with primary and secondary roads evaluated every three years(bridges are inspected more routinely). This data, along with the other objective and quantifiable factors approved by the SCDOT Commission, is used to rank roads for one of the following programs:

- Reconstruction the replacement of the entire existing pavement structure with an equivalent or increased pavement structure. Reconstruction is required when a pavement has failed or reached its minimum acceptable operating condition.
- Rehabilitation consists of structural enhancements that extend the service life of an existing pavement and/or improve its load carrying capacity. Examples of

- rehabilitation would include asphalt overlays greater than one and a half inches, or lifts of binder course followed by an asphalt overlay.
- Preventive maintenance a planned strategy of cost-effective treatments to an
 existing pavement that preserves and retards future deterioration, and maintains or
 improves the functional condition of the system. Examples of preventive
 maintenance include crack sealing, bituminous resurfacing, slurry or microsurfacing, thin lift asphalt overlays, and diamond grinding.

Funding for pavement improvement and preservation in recent years has been inadequate to maintain the highway system at an acceptable level of service. The Pavement Improvement and Preservation Program should be initially funded at a level that will maintain the present condition of the system, and then be incrementally increased to raise the system condition to the desired level of service. An increase in maintenance funding will allow the Department to move away from a reactive mode and allow a more proactive approach that includes the scheduled routine and preventative activities necessary to improve the highway system. The Department is maximizing the use of all available sources of funding for maintenance.

Deficient Bridges

One of the goals of the Department's strategic plan has been to reverse the upward trend in deficient bridge deck area. The present level of federal funding for bridge replacement should provide for a sufficient number of bridge replacement projects to begin to reverse the upward trend in deficient bridge deck area downward. Bridges are prioritized for replacement using objective and quantifiable factors approved by the SCDOT Commission.

Modernize Strategic Corridors

- Implement Statewide Comprehensive Multimodal Transportation Plan
 - o Improve Statewide Significant Corridors
 - o Address needs related to safety, roadway capacity, freight movement, mass transit, and bike and pedestrian mobility
 - Consider new location corridors to support existing Statewide Significant Corridors

Define a long-range vision for Mass Transit

- Identify needs for intercity transit and passenger rail service
- Implement regional human health service coordination plans to improve efficiencies of resources and service
- Maintain an inventory of all Railroad Right-of-Way
- Coordinate on all railroad right-of-way abandonment actions to ensure that right-of-way is preserved for future public use
- Implement transit service for all 46 counties.

Improve the Interstate System

 Develop a long-range interstate plan to address mainline capacity, interchange improvements, and maintenance.

<u>Coordinate with Metropolitan Planning Organizations and Council of Governments to maintain long-range transportation plans</u>

 Include prioritized projects in the State Transportation Improvement Program based on available funding

Establish a Financial Plan that documents financially constrained and unconstrained needs

 Estimate financial resources over the life of the long-range plan in comparison to estimated needs

Traffic Engineering

Intelligent Transportation Systems (ITS)

The solutions to the nation's transportation needs include many technological innovations. Federal transportation programs are steadily moving toward the expanded use of such technology to avoid building more highways. This is extremely important for the future of our nation and our state.

The South Carolina Department of Transportation is implementing ITS elements in its statewide traffic management program. ITS elements allow incidents to be detected more quickly, emergency services dispatched sooner, motorist information to be posted on Changeable Message Signs and traffic flow restored. This translates into less secondary collisions from traffic congestion and faster emergency service in rural areas. ITS elements include the use of a motorist's assistance program, video cameras, changeable message signs, speed detection systems and highway advisory radios. Real time information is gathered and used to inform motorists of actual traffic conditions.

With assistance from previous federal funding, the SCDOT ITS program is presently deployed at strategic locations on high volume interstates and in critical areas along the coast. There is a need to expand the system further and to include rural interstate and other primary roadways for traffic management and security. The system has hundreds of applications beyond traffic management. It can also be used to support Emergency Medical Services, Amber Alerts, military convoys, travel advisories issued by the news media and many other applications.

Hurricane activity has brought increased attention to the need for additional ITS coverage on critical evacuation routes. The use of cameras and automatic vehicular speed and count stations are valuable in monitoring progress during evacuations. Expansion of the ITS elements on these routes would provide essential traffic flow information to those who must make critical decisions involving evacuations.

The following are proposed projects for in the Ten Year Plan for expansion and regional traffic management centers for the operation of ITS system including operational space for the incident management patrol (SHEP).

- SCDOT Statewide ITS Expansion \$2,000,000
- Rock Hill SCDOT Traffic Management Center \$2,000,000 A permanent Traffic Management Center for the Rock Hill area to replace the existing center located in a temporary manufactured trailer is vitally needed. The existing trailer is near the end of the expected service life. The new center would be constructed at the existing Welcome Center located on I-77 which is the site of the present trailer. This center would be utilized for the day to day traffic operation of 17 mile corridor of I-77 from the North Carolina State line southward.
- Greenville/Spartanburg/Anderson SCDOT Traffic Management Center/SCDPS
 Dispatch Center \$1,500,000
 A joint SCDOT Traffic Management Center and SCDPS Dispatch Center is
 needed for the coordination of each agency's operation on the I-85 corridor in the
 upstate h Carolina. Currently, SCDOT has an undersized traffic management
 center located in the SCDOT District Office and SCDPS is searching for a site to
 locate a regional dispatch center. The co-location of these activities will have a
 significant benefit in addressing the traffic management needs on the I-85 corridor
 in the Greenville, Spartanburg and Anderson areas. This proposed center would
 be located within the existing SCDOT District Office building with the work
 consisting of renovation to accommodate the Information Technology and
 SCDPS security needs.
- Charleston SCDOT Traffic Management Center \$2,000,000 A permanent Traffic Management Center for the Charleston area to replace the existing center located in a temporary manufactured trailer is vitally needed. This new center would be a new wing to the existing SCDOT District office. It would be constructed to withstand hurricane winds to assure continuing operation of the SCDOT district operations and traffic monitoring following a hurricane.

Total request of these projects is \$7.5M

511 Traveler Information System

In July 2000, the Federal Communications Commission officially assigned 511 as the abbreviated dialing code for travelers to access Real-time traffic information collected in each state. Currently, 29 states are participating in the program, and the rest are expected to roll out the service by 2010. To this end, SCDOT has been working towards the goal of being the designated the "511" agency for South Carolina. The system for South Carolina is envisioned to incorporate the traffic information gathered from the

Department's ITS systems as well as maintenance and construction activities into one central location that motorists can access by dialing 511 on their phones or may be obtained via the internet for pre-trip planning. This effort is to inform motorists so they can make educated decisions about their travel plans to avoid congested areas and better utilize the capacity of the entire roadway network.

Additional information regarding the highway construction program can be found in two documents:

State Transportation Improvement Program

The STIP is a comprehensive report listing the various types of projects in which work activity is planned within the next six years. The report details the funding of each project and the work phase for each project in the appropriate year.

The present STIP includes the fiscal years 2007 - 2012. It is produced and printed every three years as part of a federal requirement of the safe, accountable, flexible, efficient Transportation Equity Act: A Legacy for Users (SAFETEA-LU). The current STIP is located at http://www.dot.state.sc.us/inside/stip.shtml

10 Year Highway Construction Project Booklets

The 10 Year Highway Construction Projects booklets are prepared annually at the end of each calendar year and are ready for distribution at the end of February. These individual County Booklets contain "10 years of SCDOT Highway Construction Projects". The report consists of "SCDOT Projects Completed Between January 1998 and December 2007" and "Secondary ("C") Projects Completed Between January 1998 and December 2007". The projects appear in ascending order by completion date with costs included.

The County Booklet also contains "Projects Currently Under Construction" with estimated completion dates and estimated construction costs. The data is provided by each SCDOT Engineering District Office for publication electronically using an Excel spreadsheet. The county spreadsheets are then converted into a PDF file format and maps are added by the Traffic Engineering, Road Data Services Section. This allows the 10 Year Construction booklets to be emailed by request, as well as, placed on the SCDOT Internet Website for easy of download by anyone. Each member of the SC House and Senate receives a paper copy of the 10 Year Construction Booklet for each county in his or her congressional district.

South Carolina Department of Transportation

Division of Mass Transit

Annual Report

for

FY2006 - 2007

Prepared January 2008

Introduction

By statute, the South Carolina Department of Transportation (SCDOT) Division of Mass Transit must develop and coordinates a general mass transit program and policy for the State of South Carolina in order to encourage the efficient development, implementation, operation, evaluation, and monitoring of mass transit systems, both public and private. The information contained within this report provides a summary of mass transit accomplishments, programs and initiatives during FY2006-2007. This summary is provided to transit system operators, public policymakers, legislators, local governments, human services agencies, and others as a basis to develop future policy making and decision-making related to the planning, establishment and operation of transit services in the state.

The Division of Mass Transit is the primary entity responsible for the provisioning of public transportation services in the State, including the distribution of state and federal funds. In this capacity, the Division of Mass Transit, under the authority of the SCDOT Commission, assists in the development of statewide and regional transit plans, develops and implements transit programs to meet statewide objectives and local needs, and provides ongoing oversight and monitoring of local transit providers and grant programs. In addition, it provides funding for coordination of transit services and technical assistance to local transportation providers. In this role, the Division of Mass Transit works closely with local transit providers to develop and fund demonstration projects and special services to enhance transit services in rural areas of the State.

Profile of Public Transit Providers

Public transit services are provided by a variety of public providers across the State, including urban transit systems, cities, Regional Transit Authorities (RTAs), Councils on Aging, and counties. Under the umbrella of public transit services, providers deliver transportation services that support general public needs, employment, tourism, and economic development across the state. The types of services offered by local transit providers depend on size and population density of the area served, as well as geography. Some agencies provide fixed-route service that operate on a regular timed route, while others offer demand-response service that provides door-to-door transportation. **Figure 1** provides a map of public transit providers across the State operating in FY2006-2007.

South Carolina Local Transit Providers

- 1. Aiken Area Council on Aging
- 2. Berkeley-Charleston-Dorchester RTMA
- 3. City of Anderson Transit
- 4. Clemson Area Transit
- 5. City of Spartanburg Transit
- 6. Charleston Area Transit System
- 7. Central Midlands Regional Transit Authority
- 8. Lower Savannah RTMA
- 9. The COAST Regional Transit Authority
- 10. Edgefield County Senior Citizens
- 11. Fairfield County Transit
- 12. Greenville Transit

- 13. Generation Unlimited Local Motion
- 14. Lowcountry Regional Transit Authority
- 15. Pee Dee Regional Transit Authority
- 16. Santee Wateree Regional Transit Authority
- 17. Spartanburg County
- 18. Williamsburg County Transit System
- 19. City of Rock Hill
- 20. York County
- 21. City of Seneca
- 22. Newberry County
- 23. McCormick County
- 24. Chester County

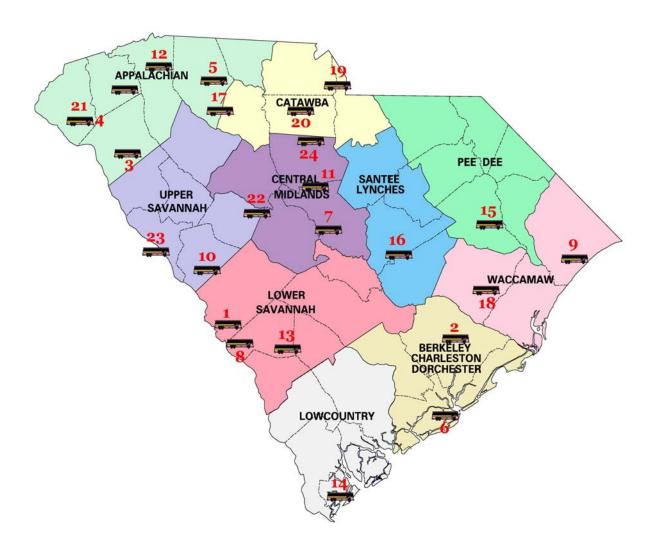


Figure 1

Federal and State Funding Programs

The primary goal of the Division of Mass Transit is to facilitate, develop and implement mobility options within South Carolina by partnering with local and regional stakeholders. To meet the public transit needs within the state, the Division of Mass Transit allocated approximately \$19,000,000 in combined federal and state funds to local providers and planning agencies in FY2006-2007. In addition, each large and small urban transit provider receives annual federal funds directly from the Federal Transit Administration (FTA).

Generally, state funds are utilized to match federal funds, thereby maximizing the state's use of its federal fund allocations. The Division of Mass Transit also provides state funding (on a discretionary basis) for special projects to transit providers. These special projects are designed and implemented to be replicated across the state. During the state fiscal year 2006-2007 (July 1 – June 30), the Division of Mass Transit manages a range of federal and state programs as outlined below:

- ▶ Metropolitan Planning Program (Section 5303) –provided \$565,616 in federal funds to support cooperative, continuous, and comprehensive framework for making transportation investment decisions in metropolitan areas.
- ▶ Statewide Planning Program (Section 5304) provided approximately \$150,000 in federal funds for statewide initiatives, such as coordination and long range transportation plans.
- ► Earmark Program (Section 5309) provided funds for mass transit capital projects, such as bus purchases, computers, facility upgrades, and rail projects.
- ▶ Elderly Individuals and Individuals with Disabilities Program (Section 5310) allocation of approximately \$1.6 million in federal funds to about 45 local human service agencies for vehicle purchases or purchase of service contracts.
- ▶ Rural Transit Program (Section 5311) provided approximately \$9.1 million in federal and \$3.3 million in state funds that were allocated to about 23 local public transit providers. These funds were used for administration, operations and capital improvement in connection with the provision of rural transportation services.

- ▶ Rural Transportation Assistance Program (Section 5311b) provided about \$147,000 in federal funds for training programs such as scholarships for conferences and workshops.
- ▶ State Mass Transit Funds (SMTF) provided approximately \$6.0 million from ¼ of one cent of the state gasoline user fee and \$1.4 million from state general funds that were used as additional matching funds to the federal funds. The Division of Mass Transit provided transit providers with approximately \$1.5 million in state funds to small urban providers, \$2.0 million to large urban, \$3.3 million to rural, and \$600,000 to special projects.
- ▶ In FY 2006-2007, the Division of Mass Transit and Office of Planning began developing the statewide coordination plan. The final plan will include the implementation of the existing Section 5310 Elderly Individuals and Individuals with Disabilities Program and two new programs: Job Access and Reverse Commute and the New Freedom Initiative.
- ▶ During FY 2006 2007, SCDOT, in partnership with regional COGs and interested stakeholders developed regional coordination plans that meet the requirements of SAFETEA-LU and United We Ride initiatives. Projects funded under the Federal Transit Administration (FTA) formula programs for Sections 5310, 5316 and 5317 must be derived from a coordinated plan, the coordinated plans incorporate activities offered under other programs sponsored by federal, state and local agencies. The purpose of these plans is to ensure that federal requirements regarding coordination are satisfied as well as to assist the state's regions in their continuing efforts to develop an efficient and effective human services transportation network.

Figures 2 and 3 summarizes the federal and state funds allocated to various transit entities in the past three fiscal years.

SOUTH CAROLINA DEPARTMENT OF TRANSPORTATION FEDERAL AND STATE FUNDING ALLOCATION FOR TRANSIT

Federal Funding History (Federal fiscal year begins in October)					
Program	FY 04/05	FY 05/06	FY 06/07		
MPO Planning	\$441,649	\$441,649	\$565,616		
Statewide Planning	\$115,478	\$121,102	\$147,695		
Large Urban	\$8,871,768	\$8,682,895	\$8,795,845		
Small Urban	\$5,232,887	\$5,231,300	\$6,518,642		
Rural	\$5,039,453	\$5,798,694	\$9,193,654		
Elderly and Disabled Individuals	\$1,227,680	\$1,378,880	\$1,678,639		
Vehicle Acquisition Program	\$0	\$0	\$6,109,225		
Special Earmarks (Capital)	\$6,885,751	\$3,887,113	\$301,253		
Job Access & Reverse Commute	\$0	\$0	\$490,363		
New Freedom Initiative	\$0	\$0	\$1,088,759		
Total Federal Grants and Earmarks	\$27,814,666	\$25,541,633	\$34,889,691		

Figure 2

State Funding History (State fiscal year begins in July)					
Program	SFY 04/05	SFY 05/06	SFY 06/07		
Large Urban	\$1,565,606	\$1,532,276	\$1,996,658		
Small Urban	\$923,451	\$923,450	\$1,479,733		
Rural	\$2,642,501	\$2,924,687	\$3,323,613		
Statewide Planning	\$25,000	\$25,000	\$0		
State Mass Transit Programs	\$915,000	\$779,387	\$600,000		
Vehicle Acquisition Program	\$0	\$0	\$1,251,287		
Special Earmarks (Capital)	\$1,700,000	\$0	\$83,150		
Total State Funds	\$7,771,558	\$6,184,800	\$7,483,154		

Figure 3

SmartRide

In 2004, the SCDOT sponsored commuter express bus service called "SmartRide," which began as a pilot project that focused on weekday commutes with services to the Columbia metropolitan area from the communities of Camden-Lugoff and Newberry. In FY 2006-2007 the Camden-Lugoff route posted a total ridership of 12,822, and the Newberry route posted 13,158 for a total of 25,980 passenger boardings as shown below/.

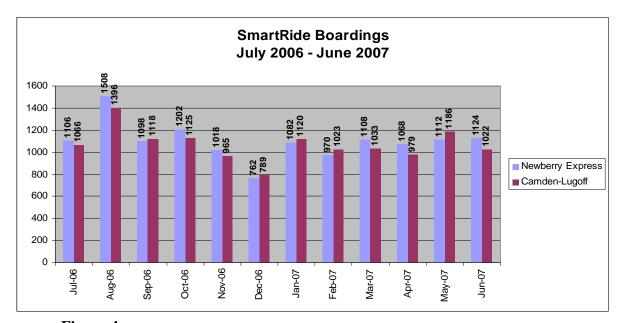


Figure 4

SCDOT will continue to pursue other opportunities to partner with transit providers across the State to broaden the availability of commuter-related transit services.

Rail Development

Significant planning has been undertaken to develop rail service in South Carolina. The vision is to have a seamless transportation system that integrates commuter rail, light rail, and bus transportation to provide rapid modes of transportation for the state. These systems, working in unison, should promote the growth of industry and tourism, making the State of South Carolina an appealing place to live, work and visit. A number of meetings were held within the state during FY 2006-2007 in an effort to inform the public and plan and evaluate the future of rail service in the state.

Coordination of Transportation in South Carolina

On December 5, 2006, the SCDOT Commission identified each of the regional Councils of Governments (COG) as designated transportation coordinating bodies. Each designated coordinating body is the primary agent for planning and coordination of programs and transit services for their region. This designation has assisted in the development of local transportation coordination plans by enhancing local support and participation in the development and implementation of coordinated public transportation services in the regions. The designation also provides enhanced opportunity for public participation in identifying and prioritizing transportation projects and expenditures.

Using existing assets and resources, regions are breaking down the barriers between programs and developing local partnerships that generate efficient and economical solutions that address quality of life issues and transportation needs for their communities. By implementing coordination efforts, SCDOT has been successful in expanding services in Aiken, Allendale, Bamberg, Barnwell, Chester, McCormick, and Newberry Counties, as well as supporting innovative methods for increased access to transportation and greater efficiency in service delivery. Additional information regarding the status of coordination in South Carolina is available in a separate report, *Coordination of Transportation Services in South Carolina* dated January 2008 (Appendix A).

Virtual Transportation Enterprise (VTE) Program

The VTE project is a federally-funded intelligent transportation system (ITS) project geared towards utilizing technology to leverage transit resources in the State. The project has four main focus areas: communications, electronic reporting/invoicing, automated scheduling and dispatching, and fleet maintenance management. The program is designed to provide increased operating efficiencies to both transit providers and the Division of Mass Transit.

The VTE vision is to design, develop, demonstrate and implement new technology solutions, which will enable South Carolina's 20 mass transit providers to remotely and cost-effectively share information, resources and software applications; improve and integrate customer service; and improve the efficiency of operational and business-related activities.

Accomplishments realized through the VTE program include RouteMatch Software

implementation at the following locations:

Senior Services of Chester

➤ McCormick County Senior Center

➤ Newberry County Council on Aging

➤ Williamsburg Transit System

➤ Fairfield County Transit System

Waccamaw Regional Transportation Authority

The Vehicle Acquisition Program

In FY 2002, the Division of Mass Transit initiated the Vehicle Acquisition Program (VAP). This

program was initially designed to maximize available earmark funds to replace South Carolina's

aging transit fleet within three to five years, whereas conventional replacement methods would

take ten to fifteen years. The expected outcomes are to purchase new vehicles for each transit

agency, assist in improving customer satisfaction, ensure vehicle reliability, and reduce

maintenance costs. Through assessments, a total of 508 vehicles have been identified to be

replaced under this program.

Figure 5 indicates the types of vehicles purchased through the VAP. Cutaways are requested

more frequently than any other vehicle. Cutaways are smaller 10- to 17-passenger vehicles,

which are more fuel efficient and are Americans with Disabilities Act of 1990 (ADA) compliant.

Figure 6 represents the vehicles that have been replaced through the VAP to date. In FY 2006-

2007, the total "replaced" vehicles was 346, or 68%. The remaining 32% of vehicles to be

replaced under the VAP are planned to be replaced over the next 2 to 3 fiscal years utilizing

available Section 5309 earmark funding. The Vehicle Replacement Program is very successful

and a cost effective program.

Error! Not a valid link. Error! Not a valid link.

Figure 5

Figure 6

Transit Provider On-Site Reviews

9

Annual on-site reviews are held to identify potential management and process deficiencies. A part of the division's oversight and monitoring responsibilities was contracted to Milligan and Company, LLC, who assisted in providing on-site reviews to 11 transit providers.

The Future of Mass Transit

Five-Year Transit Funding Needs State Fiscal Year					
	2007-08	2008-09	2009-10	2010-11	2011-12
SmartRide Commuter Bus	\$1,304,000	\$2,673,000	\$3,523,000	\$4,213,000	\$4,339,390
Planning – Vision 20/25			\$150,000		
Coordination	\$220,500	\$231,525	\$243,101	\$255,256	\$262,914
Vehicle Replacement	\$10,000,000	\$5,000,000	\$5,250,000	\$5,512,500	\$5,677,875
Facilities	\$7,717,500	\$8,103,375	\$8,508,544	\$8,933,971	\$9,201,990
Admin & Ops Rural	26,888,780	28,691,862	30,784,438	32,373,754	33,344,967
Admin & Ops Small Urban	9,624,701	10,515,354	11,491,330	12,561,394	12,938,236
Admin & Ops Large Urban	28,536,926	29,422,533	30,338,340	31,285,537	32,224,103
Admin & Ops JARC*	2,137,901	2,254,389	2,367,108	2,485,463	2,609,736
Admin & Ops New Freedom*	1,297,474	1,371,615	1,445,682	1,517,966	1,593,864
Special Projects	\$2,367,000	\$2,485,350	\$2,609,618	\$2,740,098	\$2,822,301
TOTAL	\$86,659,407	\$87,122,998	\$92,898,370	\$97,875,510	\$100,811,775

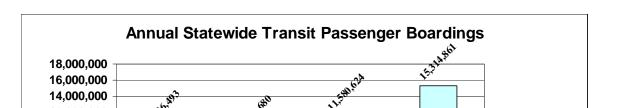
Figure 7

Key Measures

The Division of Mass Transit's key measures are total passenger boardings (ridership) and total operational expenses.

- Annual passenger boarding data (Figure 8) provides information that shows how many people actually used the transit service
- Annual operating expenses data (Figure 9) provides information that shows the cost associated with the actual transit service delivery.

On an annual basis, each transit provider submits data for the two key measures to the Division of Mass Transit. The information is then compiled and analyzed to determine statewide trends. The data is critical because it is used to a certain degree to make funding decisions and also provides information for the Mass Transit Annual Report.



^{*} The JARC and New Freedom Program funding currently has no identified state matching funds

Figure 8

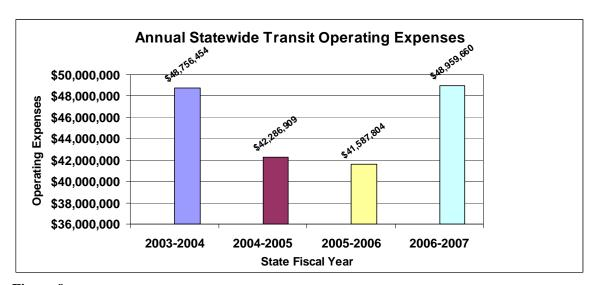


Figure 9

Trend data consists of passenger boardings and operating expenses and are compiled and analyzed after the close of each fiscal year.

South Carolina Department of Transportation



Coordination of Transportation Services in South Carolina

Prepared January 10, 2008

Introduction

Personal mobility is a crucial tool required for people to enjoy many significant aspects of their lives. A growing number of transportation-disadvantaged people in the United States—those with an age-related condition, disability, or who are poor—are put at risk by immobility because they cannot access the most common mode of transportation—a car. To address these needs, many federal, state and local agencies provide, administer or support a wide variety of human service transportation programs. These programs serve rural and urban communities, indigent populations, veterans, persons with disabilities, senior citizens and Medicaid recipients.

The large number, diversity and dispersion of specialized transportation programs across many agencies potentially can create ineffective and inefficient service and problems such as duplication of service, underutilization of resources, inconsistent service, gaps in service, inconsistent safety standards and customer inconvenience. To combat these problems, government agencies, human service organizations and transportation planners have advocated improved program coordination.

The Safe, Accountable, Flexible, Efficient Transportation Equity Act: A Legacy for Users (SAFETEA-LU) created a requirement that a locally-developed, coordinated public transit/human service planning process and an initial plan be developed by 2007 as a condition of receiving funding for certain program funds directed at meeting the needs of older individuals, persons with disabilities and low-income persons. Plans would be developed through a process that includes representatives of public, private, and non-profit transportation and human service providers, as well as the general public.

Through Executive Order 13330: Human Service Transportation Coordination, enacted by the President of the United States in February 2004, the *Interagency Transportation Coordinating Council on Access and Mobility* (CCAM) was created. The Order further directed 10 federal agencies to participate and requires the Council to eliminate duplication and overlapping federal programs and improve the coordination of federally supported transportation services at all levels. The council also must facilitate access to the most appropriate, cost-effective transportation services within existing resources, encourage enhanced customer access to the variety of transportation resources available, and formulate and implement administrative, policy and procedural mechanisms that enhance transportation services at all levels. *United We Ride* is a five-part initiative to encourage the coordination of transportation services so that people can access health care, employment and employment-related services, and other community resources.

South Carolina Code Ann. Section 57-3-40 provides that the South Carolina Department of Transportation (SCDOT) Division of Mass Transit must develop and coordinate a general mass transit program and policy for the State in order to encourage the efficient development, implementation, operation, evaluation, and monitoring of mass transit systems, both public and private and further provides that all departments, boards, public authorities, or other agencies of the State or its political subdivisions, local government, transportation authorities, and other local public entities must cooperate with the department, provide assistance, data, and advice.

Additionally, Part 1B, Section 53-U12 of the 2007-2008 General Appropriations Act, provides that SCDOT shall carry out and enhance the coordination planning and demonstration process for public transportation funding and resources in order to improve access and delivery of transportation services, especially in rural areas, and SCDOT is directed to work with state and local agencies that provide funding for transportation and assure input in the process from major local providers of transportation services to the public, including current providers of coordinated public services.

The SCDOT, Department of Health and Human Services (DHHS), Department of Social Services (DSS), Lt. Governor's Office on Aging, Department of Mental Health, Department of Disabilities and Special Needs (DSNB), Department of Vocational Rehabilitation, Department of Education, Commission for the Blind, Employment Security Commission (ESC), Commission on Minority Affairs, Department of Veterans Affairs and Department of Commerce are resource agencies which administer state and federal funding programs used by local human service agencies to provide necessary client transportation services.

The Proviso continues by stating that any agency, local government or other entity, including nonprofit organizations, using state funds or state-administered federal funds for the purpose of transporting private citizens on a regular basis must:

- 1. Provide input and information as requested by SCDOT in a timely manner and in a format specified by SCDOT in order to update data on transportation resources for planning purposes; and
- 2. Show evidence of progress toward the development of or participation in a coordination plan.

Finally, the Proviso states that no transportation funds may be provided to any entity not in compliance with the requirements of the Proviso.

In April 2005 the South Carolina Department of Transportation (SCDOT) established an *Interagency Transportation Coordination Council* and an *Interagency Transportation Coordination Committee* which have worked to implement the *United We Ride* concepts that encourage the coordination of transportation services so that consumers can access health care, employment and employment-related services, and other community resources. Coordination of human service transportation expands mobility options to transit dependent populations in South Carolina.

In December 2006, the SCDOT Commission identified each of the regional Councils of Governments (COG) as Designated Transportation Coordinating Bodies. Each Designated Coordinating Body is the primary agent for planning and coordination of programs and transit services for their region. This designation assists in the development of local coordination plans by enhancing local support and participation in the development and implementation of coordinated public transportation services in the regions and provides enhanced opportunity for public participation in identifying and prioritizing transportation projects and expenditures.

SCDOT, in partnership with regional COGs and interested stakeholders has developed regional coordination plans that meet the requirements of SAFETEA-LU and United We Ride initiatives. While at a minimum projects funded under the Federal Transit Administration (FTA) formula

programs for Sections 5310, 5316 and 5317 must be derived from a coordinated plan, the coordinated plans incorporate activities offered under other programs sponsored by federal, state and local agencies. The purpose of these plans is to ensure that federal requirements regarding coordination are satisfied as well as to assist the state's regions in their continuing efforts to develop an efficient and effective human services transportation network.

Using existing assets and resources, regions are breaking down the barriers between programs and developing local partnerships that generate efficient and economical solutions that address quality of life issues and transportation needs for their communities. Implementing coordination efforts, SCDOT has been successful in expanding services in Aiken, Allendale, Bamberg, Barnwell, Chester, McCormick, and Newberry counties, as well as supporting innovative methods for increase access to transportation and greater efficiency in service delivery.

Coordination Goals

- ✓ Promote interagency cooperation and the establishment of appropriate mechanisms to minimize duplication and overlap of Federal, State and local programs and services so that transportation-disadvantaged persons have access to more transportation services;
- ✓ Identify funding streams for human service transportation;
- ✓ Develop and adopt a Statewide Interagency Transportation Coordination policy and plan;
- ✓ Facilitate access to the most appropriate, cost-effective transportation services within existing resources;
- ✓ Encourage enhanced customer access to the variety of transportation and resources available:
- ✓ Formulate and implement administrative, policy, and procedure mechanisms that enhance human service transportation at all levels;
- ✓ Develop and implement a method for monitoring progress on achieving improved local human service transportation;
- ✓ Initiate and conduct studies and demonstration projects that will enhance the coordination and delivery of human service transportation services in the safest, most cost-effective, efficient and customer-focused means possible;
- ✓ Advise and make recommendations to the Governor concerning human service transportation policy and procedure;
- ✓ Develop and submit executive summary of the status of human service transportation in South Carolina; and

✓ Call upon other state agencies or other entities as needed for advice, assistance and information;

What is Coordination?

Significant economic benefits — including increased funding, decreased costs, and increased productivity — can be obtained by successfully coordinating human service transportation and transit services. According to a report sponsored by the Federal Transit Administration on the Economic Benefits of Coordination Human Service Transportation¹, coordination strategies could include:

- ✓ Transit agencies providing trips for Medicaid clients;
- ✓ Non-transit agencies providing Americans with Disabilities Act (ADA) and other paratransit services;
- ✓ Transportation providers shifting paratransit riders to fixed route services;
- ✓ Local human service agencies coordinating their trips; and
- ✓ Communities expanding transportation services to areas not now served.

Coordination is often touted but often misunderstood, thus lessening its potential benefits. Coordination is a technique for better resource management. It means working together with people from different agencies and backgrounds. It requires shared power: shared responsibility, management, and funding. Many transportation functions, including planning, purchasing, vehicle operations, maintenance, and marketing, can be coordinated.

Typical goals for coordinated transportation services are reduced unit costs, increased ridership, and improved cost effectiveness. Coordination is effective in reducing service duplication and improving resource utilization. Coordinating transportation services has been called "the best way to stretch scarce resources and improve mobility for everyone."

Coordinating transportation services offers substantial benefits to many communities, but significant investments of time and energy can be required before the desired results are achieved. Coordinating transportation functions is best understood as a political process, which, like many other political processes, may involve changing environments, conflicts regarding power and control over resources, and competing goals. Effective transportation coordination requires a focus on the entire community (even on multiple communities and levels of government). Individuals who may not be used to talking to or working with each other will need to develop the increased levels of trust, respect, and confidence that will permit them to share responsibilities. A willingness to be open-minded about changing long-standing operating procedures is often needed. Once these conditions are met, a wide range of coordinated transportation benefits is then possible.

5

¹ Transportation Cooperative Research Program Report 91: Economic Benefits of Coordinating Human Service Transportation and Transit Services, Transportation Research Board of the National Academies, 2003.

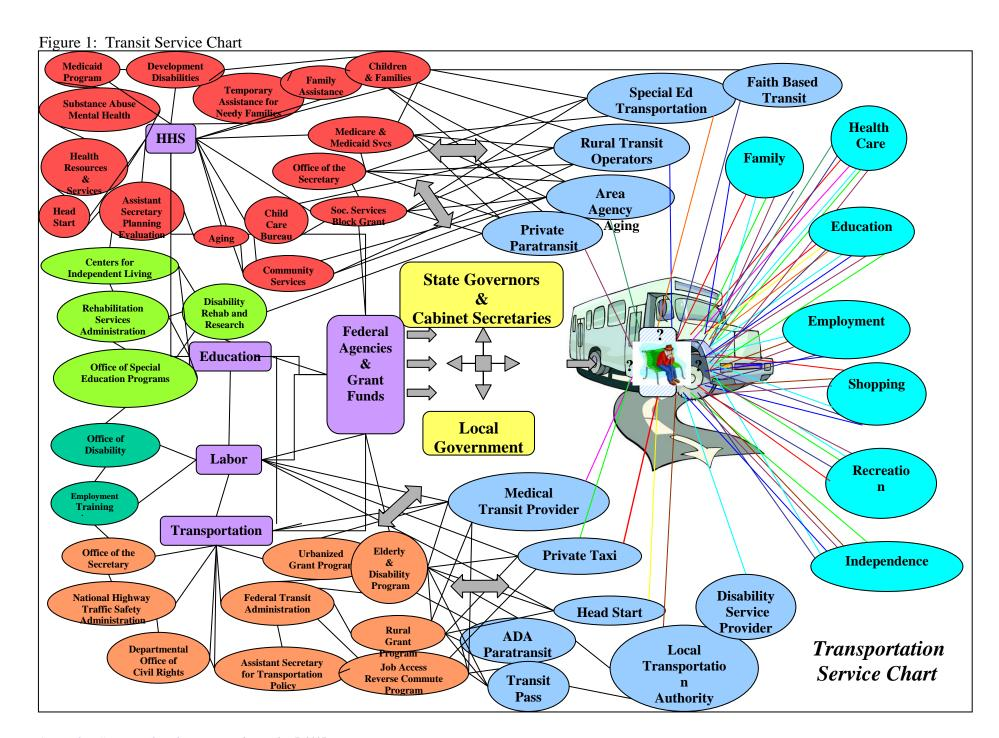
Coordination covers a wide range of possible activities. The three types of coordination are defined as:

- **Cooperation** Two or more people or groups working together for improved transportation services through formal or informal agreements;
- **Joint-Use Arrangements** One or more of the resources are available for use by other participants such as facilities, staff time, vehicles and staff knowledge; and
- Consolidation This is the most comprehensive form of coordination that joins and/or merges two or more transportation systems into a single system through formal agreements.

For the purposes of this report, a "<u>Coordinated Transportation Service</u>" is defined to mean: "any passenger transportation service operated by a public, private-for-profit, or private non-profit entity, which has been formed, by contract, for the sharing or pooling of funds, facilities, vehicles, equipment and all other resources used for passenger transportation." The purpose of coordinated transportation services is to improve the mobility of the general public through increased service levels, with a goal that the resulting transportation services serve more passengers for the same or reduced amount of government expenditure than previously uncoordinated services.

The following information reflects some important points to consider in the continued development of transportation coordination in South Carolina:

• There are over 60 federally funded programs that fund transportation (Figure 1):



• Figure 2 shows data reported from human service agencies that operate SCDOT funded vehicles only. This data does not include trips provided by human service agencies using other than SCDOT funded vehicles. The average number of annual trips provided over this period is 3, 997,605.

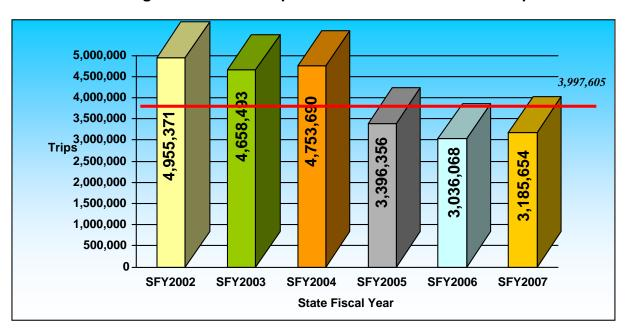


Figure 2: SCDOT- Sponsored Human Service Transportation

• Through SCDOT Commission action, regional Councils of Governments (COG) are charged to address transportation coordination.

Strategies for Achieving Transportation Coordination

Based on a study conducted by CGA Consulting Group in 1992, many State agencies and local providers in South Carolina said they would like to see new and innovative strategies that would develop a realistic, flexible plan that agencies would be willing to implement with organizational and policy specifications which cut across individual program requirements. Agencies and providers want support for State and local organizational mechanisms, implementation strategies, standards, and cost and service quality evaluation methods.

Many agencies and providers are anxious to consider a concept for a logical scheme encompassing a comprehensive Statewide transportation system which not only coordinates human service/specialized transportation, but also is integrated with public transportation into a total interactive and related system network consisting of a combination of fixed route,

feeder service and demand response as may be required utilizing public and private agencies', operators and volunteers.

There are several points that need to be addressed if coordination is to become a reality in the State of South Carolina:

- Effective transportation coordination requires the support of government leaders throughout the State of South Carolina.
- An existing, neutral mechanism with legislative authority to enforce and direct coordination efforts must be designated as the transportation coordination entity in order to begin addressing and resolving Statewide issues and barriers, including, but not limited to:
 - uniform service data reporting;
 - centralized grant review and certification;
 - line item budgets and full cost allocation/accounting/billing;
 - standardized records and reporting;
 - service and performance evaluation standards;
 - vehicle specifications;
 - maintenance;
 - joint purchasing;
 - vehicle sharing;
 - insurance coverage;
 - training and technical assistance; and
 - drug and alcohol requirements.
- Funding must be made available to support the planning and administrative costs associated with implementing successful coordination mechanisms. Further, additional operating funds must be made available to transit systems in general.
- Alternative approaches should be allowed at the regional/local level for implementing service coordination options appropriate to the area's unique combination of demographic, geographic, socio-political conditions and trip demand requirements and needs.

The coordination of transportation resources in many areas of the state has resulted in the elimination of duplicative efforts, enhancements in service quality, and improvements in overall system cost-effectiveness and systems are often in a position to pool fiscal and capital resources available within a region to maximize service delivery and promote operational efficiency. South Carolina can be proud of these successes that compare with coordination efforts anywhere in the United States. The actual benefits to be derived from coordination on a broader statewide scale will depend in large part on the level of commitment not only locally, but also the organizational structure, program administration, and leadership at the State level.

SECTION 5310 (Elderly Individuals and Individuals with Disabilities Program)

- Eligible Recipients: Private, non-profit organizations, and public bodies that certify to the governor that no non-profit corporations or associations are readily available in an area to provide the service (i.e., Councils on Aging, Disabilities and Special Needs Boards, local and public agencies).
- Guidelines: These funds are used to assist private non-profit agencies, local and public agencies in meeting the transportation needs of the elderly individuals and individuals with disabilities. Most of the funds are used for purchase of service contracts from other providers and/or purchase of vehicles. Funds may also be used for mobility management. This program allows up to 10% of the apportionment for state administration.
- **Allocation of Funding:** Federal funds are allocated by formula that considers the number of elderly individuals and individuals with disabilities in each state.
- Match: The federal share is 80%; local share is 20%. The State does not provide match for this program; therefore, human service agencies must provide the entire 20% local match.

SECTION 5311 (Rural and Small Urban Areas)

- Eligible Recipients: Local governments, non-profit organizations (including Indian tribes and groups), and public transit operators in areas with populations less than 50,000.
- **Guidelines:** Funding for this program is made available through formula grants to states. Funds may be distributed to public, private for-profit, or tribal organizations and used for administration, operations, or capital. Additional funding is made available through the Section 5311 Program grant to support the state's rural training and technical assistance programs. These funds are distributed to public, private forprofit or tribal organizations under the RTAP guidelines.
- **Allocation of Funding:** Funding is appropriated by a statutory formula that is based on the latest U.S. Census Bureau figures of areas with populations less than 50,000. The amount that the state may use for state administration, planning, and technical assistance activities is limited to 15% of the annual apportionment. States must spend 15% of the apportionment to support rural intercity bus service, unless its governor certifies that the intercity bus needs of the state are adequately met. At the state level, a formula is derived to further distribute the funds to rural transit providers.

• Match: The maximum federal share for capital and project administration is 80% (except for equipment designed to meet the requirements of the ADA, the Clean Air Act, or bicycle access projects, which may be funded at up to 90%). The maximum federal share for operating assistance is 50% of the net operating costs. The local share is 50%, which comes from program income, county/city allocation, and contract revenue. State funds are made available based on the rural transit funding formula.

SECTION 5316 (Job Access and Reverse Commute (JARC) Program)

- **Eligible Recipients:** Private non-profit organizations, state or local governmental authorities, and public and private operators of public transportation services.
- Guidelines: Reverse Commute grants are designated to develop transit services to transport workers to suburban job sites. Eligible activities for Job Access grants include capital and operating costs of equipment, facilities, and associated capital maintenance items related to providing access to jobs. Also included are the costs of promoting the use of transit by workers with nontraditional work schedules, promoting the use of transit vouchers, and promoting the use of employer-provided transportation, including the transit benefits. For Reverse Commute grants, the following activities are eligible: operating costs, capital costs, and other costs associated with reverse commute by bus, train, carpool, van, mobility management, or other transit service.
- **Allocation of Funding:** Through FTA formula. SCDOT, in partnership with local agencies, is responsible for a competitive selection process when funding this program.
- **Match:** 80% federal for capital and 50% for operating. Recipients can use up to 10% for administration at a 100% federal share.

SECTION 5317 (New Freedom Program)

- **Eligible Recipients:** Private non-profit organizations, state or local governmental authorities, and public and private operators of public transportation services.
- Guidelines: The designated recipients are responsible for conducting the competitive selection process. Eligible activities encourage services and facility improvements to address the transportation needs of individuals with disabilities that go beyond those required by the ADA. The following activities are eligible: operating costs, capital costs and mobility management costs.
- **Allocation of Funding**: Through FTA formula. SCDOT, in partnership with local agencies, is responsible for a competitive selection process when funding this program.

• **Match:** For capital, the federal share is 80% and the local share is 20%; for operating, the federal share is 50% and local share is 50%. The State can use up to 10% for state administration at a 100% federal share with no match.

SCDOT INITATIVES

The South Carolina Department of Transportation has fostered many initiatives regarding coordination:

- ✓ Regional Transportation Coordination planning activities;
- ✓ Innovative State and Regional projects;
- ✓ Study of barriers to statewide coordination;
- ✓ Partnering meetings with planning organizations;

Regional Human Service and Public Transportation Coordination Plans

The South Carolina Department of Transportation (SCDOT), through the consulting team of TranSystems/URS and in partnership with Councils of Governments (COGs) and interested stakeholders, has developed regional coordinated plans that meet the requirements of SAFETEA-LU and the Federal Coordinating Council on Access and Mobility (CCAM). While at a minimum projects funded under the Federal Transit Administration (FTA) formula programs for Sections 5310, 5316 and 5317 must be derived from a coordinated plan, the coordinated plans incorporate activities offered under other programs sponsored by federal, state and local agencies. The federal coordination initiative, called United We Ride, has identified over 60 federal programs in addition to those sponsored by the FTA which include Temporary Assistance for Needy Families (TANF), Workforce Investment Act (WIA), Vocational Rehabilitation, Medicaid, Community Action (CAP), Independent Living Centers, and Agency on Aging (AoA) programs among others.

SCDOT has attempted to facilitate this by developing a plan in each region of the state and inviting all of the agencies that meet the letter and intent of this policy to the table and encouraging their participation throughout the plan development process.

Purpose of the Plan

Development and content of coordinated plans have been designed to be specific to the needs and issues of each region. The coordinated plans address intra- and inter-regional needs and issues, and in a manner that allows the COGs, concurrent with regional LRTP updates, to directly update the regional coordinated plan. Further, the coordinated plans have been developed in a manner that allows the COGs to adapt and expand the plans to incorporate programs and initiatives specific to their region.

SAFETEA-LU also allows two significant changes to the standard procedures defined by previous legislation. Under the new regulations, project proponents are allowed to use dollars from other federal programs as match to FTA funds and expenses related to mobility management can be considered a capital expense. These are two significant changes that allow greater flexibility for budgeting and financing human service transportation.

Development of the Plan

Mindful of the fact that different evolution of transportation coordination already exists within each region, SCDOT has endeavored to develop an individual plan for each of the ten regions in the state. The development process from region to region, however, was basically the same and was predicated on a series of three to four facilitated meetings among stakeholders in each region. The consultant team also conducted a survey of human service agencies and transportation providers and reviewed information from previous planning efforts around the State.

Each coordinated plan's development has, at a minimum, addressed the following:

- Assess and document transportation needs in each region for individuals with disabilities, older adults, and persons with limited incomes;
- Inventory available services in each region and identify areas of redundancy and gaps in service:
- Identify and document restrictions on eligibility for funding;
- Identify and document short- and long-range strategies in each region to address the identified gaps in service, including mobility management strategies;
- Identify and document technological resources currently available and appropriate for coordination of transportation services;
- Identify and document coordination actions in each region to eliminate or reduce duplication in services and strategies for more efficient utilization of resources; and
- Document and prioritize implementation strategies to increase coordination of transportation services in each region.

Each plan was focused further on three basic steps:

- 1. Development of an inventory of services in the region as well as a sense of transportation gaps and needs.
- 2. Development of strategies and actions.
- 3. Development of the regional plan document that includes regional priorities of the targeted gaps in transportation to be addressed by projects submitted for FTA funding under Sections 5310, 5316 and 5317.

At each of these steps SCDOT and its consultant team met with representatives of each COG region to solicit input and feedback.

INNOVATIVE STATEWIDE PROJECTS

Lower Savannah Regional Mobility Management Center Project

Design, develop and deploy a central coordination center to improve service, reduce duplication, contain cost, and maximize utilization of existing resources.

The Lower Savannah Regional Mobility Management Center Project is an approach to service development and management that

- focuses on individualized customer markets.
- involves establishing a variety of services tailored to meet the needs of those markets,
- entails a responsibility for establishing a coordinated service delivery network,
- achieve connectivity for customers and efficiency for taxpayers, and
- to design and manage the transportation infrastructure so that the services developed can perform effectively and efficiently.

This project has the support of all counties in the Lower Savannah COG (LSCOG) region and two regional transit providers from neighboring councils of government:

- Aiken, Allendale, Bamberg, Barnwell, Calhoun, Orangeburg counties, and
- Santee Wateree Regional Transportation Authority, and Low Country Regional Transportation Authority.

Bamberg County Transit System Project

Bamberg County is one of the most economically deprived areas of South Carolina and has seen a steady decline in population since the 1930's. Recently, a system was started in Allendale County that allowed medical and human service providers to coordinate their existing resources, i.e. routes, vehicles, transportation dollars and/or drivers and share the empty seats on their vehicles so that members of the general public could ride on human service vehicles.

Bamberg County has replicated the Allendale County project and will further strengthen coordination by utilizing the Allendale mobility manager and existing toll-free line. The mobility manager will coordinate trips for both counties, which is extremely logical, since many of the persons from Allendale travel through Bamberg County to reach destinations and many from Bamberg County travel through Allendale County. Obviously, both counties are extremely economically depressed and this system is desperately needed.

Bamberg County Council endorsed the project and gave their approval for county funding in July 2006. Additionally, the South Carolina Department of Transportation, Division of Mass Transit, agreed to provide \$50,000 for the project in July 2006. The community organization, Allendale County Alive, has generously agreed to be the recipient for the Bamberg County funding since this project would serve to enhance efforts of both counties. Allendale County Alive has the financial and programmatic expertise to manage and oversee the funding for this project.

Expanded Public Transit Service

During fiscal year 2007, five new public transit providers were established. Newberry County Council on Aging, McCormick County Senior Services, Chester County Senior Services, York County Government, and Edgefield Senior Services all realized the potential for transportation coordination in their areas. SCDOT initiated public transportation relationships with these agencies by providing Non-urbanized Area program funds in support of coordination of services within their regions. The results have been greater efficiency in service for the customer as well as more appropriate access and delivery transportation in these areas.

STUDY OF BARRIERS TO STATEWIDE COORDINATION

SCDOT sponsored a study by Clemson University during fiscal year 2006 – 2007 that evaluated the barriers to coordination faced by transit providers, populations, and agencies across the state of South Carolina. The study, through on-site interviews, surveys, and research concluded that the mobility and cost advantages achievable with wise land use, transportation coordination, regionalization, development fees, and a centralized location of health care and transit centers would be suggested opportunities for better coordination of transit service and accessibility. Additionally, an efficient network of public transportation would provide a higher quality of life for residents of low incomes, people who are isolated in poverty or rural areas, and those elderly who wish to age in place.

The results and information resulting from this study provides an excellent basis for state agency focus on gaps and barriers to the provision of transportation to citizens of South Carolina.

VIRTUAL TRANSPORTATION ENTERPRISE

RouteMatch Project (Schedule & Dispatch System) Expended

SCDOT Mass Transit selected RouteMatch Software[™] to provide the statewide automation solution for scheduling and dispatch which SCDOT has made available to South Carolina public transit operators.

In September 2006, the project was expanded by adding the newly established public providers. The RouteMatch software assists public transit providers automate the business process of collecting and updating client information, scheduling trips and recommending efficient routing, dispatching transit vehicles, and verifying and inputting actual trip data. The system uses geo-coded information for each client and service parameters applied at the funding source level to recommend efficient routing and can export shape files for use in GIS systems to map service region-wide. RouteMatch can use billing parameters for each funding source to produce invoices more efficiently and accurately.

PARTNERING MEETINGS WITH PLANNING ORGANIZATIONS

The SCDOT is partnering with the ten Councils of Government (COGs) and Metropolitan Planning Organizations (MPOs) in addressing local and regional coordination. This initiative is another opportunity for a regional COG to exercise regional leadership in the development of a coordinated transit system to serve their regions.

OPPORTUNITIES FOR INCREASED COORDINATION

Although the specifics of transportation needs from region to region differ greatly, coordination planning efforts indicate that the needs of each region can be classified under the following:

- Increase service (more days, hours, geographic coverage including rural areas)
- Targeting populations that may not qualify for existing programs (like Medicaid and TANF) but are still low/fixed income and have unmet transportation needs
- Access to jobs many of which are across county or regional boundaries
- Improve response time for return trips through centralized and/or real-time scheduling
- Coordinate fleet replacements and expansion in an effort to reduce capital costs
- Develop programs that increase the utilization of existing services
- Improve the distribution of information to the riding public, human service agencies about available services through the use of a mobility manager (this is underway in the Lower Savannah Region).
- Expense pooling program (fuel, insurance, training etc.)
- Address cost allocation among operators to facilitate greater coordination/cooperation

These issues constitute the commonalities among the regions, but the coordination plan development process did show significant differences in the primary transportation needs of each region. Given the differences in the provision of service and the different evolution of relationships among agencies from region to region, potential strategies to address these issues vary across the state.

There appears to be a perception that a separation between human service and other public transportation has resulted in a limited understanding among agencies and providers Statewide regarding the variety of possible coordination options or mechanisms which could be used at the local level. The experience with so called coordination options has generally been limited to discussions of consolidation or purchase of service from Regional Transit Authorities (RTAs) that are viewed as "public fixed route" transit providers offering only one type service. Conversely, over the last several years, various human service agencies located in areas not served by RTAs have expressed a desire to provide public service, and like many RTAs, are successfully "mixing" client riderships under contracted service.

While the South Carolina Department of Transportation (SCDOT), the South Carolina Department of Health and Human Services (HHS) and the Department of Social Services (DSS) have included coordination provisions in the administration of certain grant programs funding transportation services, SCDOT is responsible for affecting statewide coordination of transportation and there is no requirement for other state agencies to participate in

statewide coordination efforts in order to utilize agency funding for program transportation purposes.

Therefore, it is highly recommended that an Executive Order be affected that directs various agencies, under existing state law, to cooperate with the Secretary of Transportation and his Department in providing assistance and successfully implementing coordinated transportation in South Carolina, and that no agency transportation funds may be provided to any entity not providing input and information for transportation coordination planning and not showing evidence of progress toward the development of or participation in a statewide transportation plan.

Current transportation plans explored the need to insure the greatest efficiency with existing and needed resources through inter-agency coordination, while seeking to address gaps through service enhancement and expansion. One common strategy discussed in most every region was the concept of a mobility manager, designed to coordinate to varying degrees as a "one-stop-shop" the client intake, trip reservation, scheduling and vehicle dispatching among multiple agencies. Stakeholders in multiple regions also identified the need to provide greater outreach and education of public agencies and citizens alike about the level and type of transit service available.

Each regionally developed plan does place the responsibility of developing actual projects to the human service agencies and transportation providers and for the COG to develop an evaluation process to identify which of these projects will receive funding.

Generally, state agencies have not tracked their transportation costs. Without adequate cost data, the state cannot make informed decisions about the cost-effectiveness of agency as compared to contracted transportation services. A full resource cost allocation method should be used to calculate agency transportation costs. Under this method, all costs associated with client transportation would be accounted for, regardless of whether they are actually incurred by the agency. At a minimum, the following costs would be included — labor, fringe benefits, administrative overhead, capital costs, maintenance, insurance, and gas, oil, and tires.

Agencies use different methods to bill their transportation cost. The use of different methodologies does not allow a comparison of transportation costs among offices within the same agency or between different agencies. In addition, the rate at which agencies reimburse individuals for the use of personal vehicles varies both among and within agencies.

Although some state agencies use staff whose duties do not primarily involve driving to transport clients, the agencies do not know the extent to which staff is used. When agencies do not account for staff time spent driving, transportation costs are not accurate, and a comparison of costs is not possible.

PLANNING GOALS AND OBJECTIVES

The Regional Coordinated Public Transportation Service Plans will serve as an objective statement of public transportation need for regions and will define a program of coordinated

service to efficiently meet this need within the planning area. Additionally, these ten plans will serve as a baseline for the Statewide Multimodal Transportation Plan (available in 2008).

Establish, by Executive Order, the *South Carolina Interagency Coordination Council* which will ensure that wherever practical, existing transportation resources, public and private, shall be maximized. They will promote transportation policies that are customer-centered and support high quality multi-modal transportation systems focused on service, choice and flexibility.

South Carolina, its agencies, commissions and Boards shall cooperate in establishing, following and supporting the policies, procedures and decisions of the Council as described herein. Council members and representatives shall encourage local human service agencies and public transportation systems to participate in the Council's recommendations, and to purchase or provide transportation services in a manner consistent with the Council's recommendation.

Continued partnerships will allow state and local agencies areas to complete the following important objectives:

• State Objectives

- To collect uniform data for use in the preparation of an annual report/inventory of existing transportation services in South Carolina.
- To resolve or remove identified legal and administrative barriers to the effective operation of local special transportation services.
- To allocate state resources in the most responsive manner to meet identified special transportation needs.
- To develop a long-range statewide program of capital improvements and operating funding needed to support local programs over five-year periods.
- To develop comprehensive annual program guidelines that defines the allocation of capital and operating funds for special transportation.
- To allocate funds only in accordance with the recommended programs and plans contained in a local special transportation.

Local Objectives

- To define and enumerate all the populations that may require passenger transportation services and estimates the demand for such service.
- To inventory and assess the extent to which existing programs and services meet this need.

- To assess the operating productivity and performance of existing transportation services and to assess the extent to which increased coordination could improve the efficiency and effectiveness of existing and proposed services.
- To define programs and plans to meet public transportation needs during a five-year timeframe.
 - To identify administrative and legal barriers to the effective implementation of proposed programs and plans developed at the local level.
 - To quantify the necessary capital and operating resources to implement proposed programs and plans.
 - To determine the appropriate coordinated public transportation service delivery mechanism for the planning area.

Summary of Contract and Procurement Activity

The attached pages reflect contract and procurement activity and list the name of the vendor and the costs of purchased items and services. This summary reflects purchases in the amount of \$93,744,144.20 by the SCDOT Procurement Office, \$12,383,861.72 in Consultant Contracts and \$597,086,200.40 in Construction Contracts.

VENDOR	RECEIPT TOTAL
DIXIE LAWN SERVICE INC	8,203,691.25
HAWTHORNE SERVICES INC	6,463,176.54
AFFILIATED COMPUTER SERVI	3,222,444.29
FLORENCE CONCRETE PRODUCTS INC	2,324,808.40
C R JACKSON INC	2,225,201.30
SEACO INC	1,754,374.57
DELL MARKETING LP	1,470,185.39
WALKER BROTHERS INC	1,462,877.17
GERALD DAVID ORR CONTRACT	1,337,652.56
ENNIS PAINT INC	1,308,109.76
SLOAN CONSTRUCTION CO INC	1,284,519.82
INTERGRAPH CORPORATION	1,275,293.50
BURNS FORD MERCURY	1,203,558.57
TRUGREEN LAND CARE LLC	1,196,123.78
APAC CAROLINA INC	1,148,817.20
DICK SMITH FORD	1,144,701.90
J MOORE ELECTRICAL CONTRACTORS INC	1,125,246.35
HARRY H MCKENZIE JR	1,014,253.72
ASC CONSTRUCTION EQUIPMEN	996,613.43
CORRECTIONS DEPARTMENT	967,749.62
INTERSTATE ROAD MANAGEMEN	902,523.52
HELENA CHEMICAL COMPANY	755,259.28
ALTMAN TRACTOR & EQUIPMEN	713,380.64
CAROLINA STALITE COMPANY	712,474.39
ASAP SOFTWARE EXPRESS	687,118.02
TEMPLE INC	672,634.58
COLPROVIA ASPHALTS A DIV	664,194.29
LEE TRANSPORT EQUIPMENT INC	625,817.82
CAROLINA PAVEMENT CLEANIN	620,077.38
NETMOCO INC	605,348.20
CAROLYN D LAWRENCE DBA LA	579,348.78
BENTLEY SYSTEMS INC	568,558.01
KLS CONTRACTING INC	552,401.98
INTERNATIONAL TRUCK & ENGINE CORPOR	549,120.10
MRB INC	534,053.49
EDDINS ELECTRIC CO INC	533,942.22
G&K SERVICES	532,346.83
CEMEX CONSTRUCTION MATERI	525,007.27
SOUTHERN PUMP & TANK CO	508,061.05
3 M COMPANY	490,234.33
INTERSTATE EQUIPMENT COMP	488,416.80
LAYER 3 COMMUNICATIONS LLC	460,727.09
TIMOTHY SCHULTZ DBA SCHUL	437,853.64
CHESTER TURF & LANDSCAPIN	425,651.08
ITEK SERVICES LLC	420,786.56
REA CONTRACTING LLC	416,992.57
SATTERFIELD CONSTRUCTION	414,957.35
WEAVER CO INC	385,886.29
RHINO SERVICES LLC	384,304.40
QPR	377,167.00

VENDOR	RECEIPT TOTAL
PALMETTO PAVING CO	372,253.95
AASHTO	367,280.00
POTTERS INDUSTRIES INC	350,498.12
SECOM SYSTEMS INC	350,298.20
INTERNATIONAL SALT COMPANY LLC	349,757.53
W M ROEBUCK INC	348,968.18
HEALTHWORKS	345,825.00
VULCAN ALUMINUM	345,482.62
YORK TECHNICAL COLLEGE	344,856.19
BLANCHARD MACHINERY COMPA	343,803.60
BENSON FORD MERCURY	337,581.41
REA CONTRACTING LLC	336,203.73
SANDERS BROTHERS CONSTRUC	335,738.70
GERMAN TECHNICAL GROUP LL	324,299.00
M-B COMPANIES OF WISCONSIN	310,538.00
IRON CITY ITS SERVICES	308,392.77
FISHER COMMUNICATIONS INC	300,231.38
NATIONAL BUS SALES & LEASING INC	293,650.00
NORTHROP GRUMMAN INFORMAT	293,303.55
GRAHL ELECTRIC SUPPLY CO INC	292,607.89
WHAM BROS CONSTRUCTION CO	292,013.79
JONES & FRANK CORP	278,653.50
NATURCHEM INC	275,230.00
JOHN DEERE CO GOVT & NATL SALES DEP	273,857.05
MARTIN MARIETTA AGGREGATE	256,005.71
PEE DEE LAWN ENFORCEMENT	248,476.55
ARROW EQUIPMENT LLC	244,597.52
BEELINE.COM INC	244,595.25
ALS OF NORTH CAROLINA INC	243,698.72
EDDINS ELECTRIC CO INC	242,058.91
BANKS CONSTRUCTION CO INC	233,708.15
FRANKLIN INDUSTRIES CO	233,190.15
US DITCHER INC	226,247.36
SWEEPING CORPORATION OF A	223,791.66
KORMAN SIGNS INC	222,197.01
VIKON INTERNATIONAL INC	221,993.68
TIGER CORPORATION JONES BROTHERS & ASSOCIAT	216,212.16 213,009.56
WOLFF & SON ELECTRIC INC	212,742.44
GLASSCOCK CO INC	204,979.46
DITCH WITCH OF CHARLOTTE	204,169.00
LINDLER CONSTRUCTION COMPANY INC	202,012.18
VIC BAILEY FORD INC	195,843.00
KING ASPHALT INC	195,225.79
AUTO EQUIPMENT CO INC	191,333.84
CAROLINA TRAILER SALES	190,879.50
ROBERT H HUTTO	190,842.00
GATEWAY COMPANIES INC	189,409.93
MATLACK SALES & MARKETING	183,009.88
MOTOROLA INC	181,418.22
	- , - ·

VENDOR	RECEIPT TOTAL
VULCAN CONSTRUCTION MATER	178,929.33
DURACO INDUSTRIES	175,582.13
RANDSTAD NORTH AMERICA	169,894.93
EAGLE BUILDING SYSTEMS INC	166,782.77
ROUTEMATCH SOFTWARE INC	166,203.87
FRASIER TIRE SERVICE INC	164,697.66
ENERGY ABSORPTION SYSTEMS INC	160,374.70
OCE USA INC	160,333.10
THE GEORGE SEELKE CO	155,768.06
XEROX CORPORATION	153,682.82
FURR GRADING & PAVING INC	152,177.01
H BARBER & SONS INC	150,350.40
UNITED WOOD TREATING COMPANY	150,252.52
WEST VIRGINIA SIGNAL & LIGHT INC	147,103.80
RONNIE T BARNES DBA STATE	147,065.00
ROPER PERSONNEL SERVICES	144,348.73
DUNCAN PARNELL INC	143,669.48
FLINT TRADING INC	143,542.36
CORE TEC COMMUNICATIONS L	141,584.29
USC-COLUMBIA CAMPUS PURCH	140,606.77
MILLIGAN & COMPANY LLC	139,232.00
STRUCTURAL COATINGS INC	138,820.74
GOLDIE & ASSOCIATES INC	138,517.34
CAPITOL CHEVROLET	137,691.00
GIANT CEMENT COMPANY	136,377.48
DIVERSIFIED RECYCLING INC	134,471.14
INTERGRAPH CORP	133,428.00
WHITE CRANE COMPANY INC	132,294.50
US GEOLOGICAL SURVEY WATE	132,246.84
MIDLANDS MACHINERY INC	130,905.19
OCE FINANCIAL SERVICES IN	129,486.28
LINDER INDUSTRIAL MACHINERY CO	126,359.41
HALL MANUFACTURING INC	125,338.76
AMICK EQUIPMENT CO INC	124,167.91
PIONEER MACHINERY LLC	120,514.62
VALK MANUFACTURING COMPANY	120,471.79
F & R ASPHALT INC	120,415.53
HANSON AGGREGATES	120,237.16
DILMAR OIL CO INC	115,474.20
WAPER INC	113,198.51
STEVEN EUGENE CANTRELL DB	110,337.40
WELBORN INC	109,914.32 109,746.22
VULCAN INC CAMPBELL-BROWN INC	·
EQUIPMENT TECHNOLOGY LLC	108,247.64 107,525.34
HEWLETT-PACKARD DIRECT GE	100,765.59
XPEDX	99,212.77
ORANGEBURG REDI-MIX CONCR	99,212.77 98,517.68
MARTIN MARIETTA AGGREGATE	97,299.44
ANIXTER INC	95,954.49
TIME	30,304.49

VENDOR	RECEIPT TOTAL
ORACLE CORPORATION	95,443.95
GRANITE CONTRACTING LLC	95,163.00
YOUNG OFFICE ENVIRONMENTS	94,424.78
VOCATIONAL REHABILITATION	92,162.01
CBD INC	90,321.56
VIRGINIA TURF MANAGEMENT	88,150.00
DILMAR OIL CO INC	88,112.57
JANPAK SUPPLY SOLUTION	87,777.83
MCLEAN CONSULTING & ASSOC	87,666.61
CARBEN ASPHALT	87,634.98
REA CONTRACTING LLC	83,340.82
CONTECH CONSTRUCTION PRODUCTS INC	82,127.45
EAGLE POINT SOFTWARE	81,460.00
MARK IV IVHS INC	79,020.00
GT INDUSTRIAL LLC CO	77,561.79
LANIER WORLDWIDE INC	75,716.72
MCPC	75,550.88
PUBLIC WORKS EQUIPMENT & SUPPLY INC	74,586.90
BAGWELL FENCE COMPANY INC	74,542.65
FRASIER TIRE SERVICE INC	73,804.26
FIRST HOSPITAL LAB INC	73,064.01
JACCO LLC	73,032.00
TSA/ADVET	72,955.51
BLACKS TIRE SERVICE INC	72,433.71
BROCE MANUFACTURING CO	71,450.85
KONICA MINOLTA BUSINESS C	71,422.38
CRYSTAL T SPIRES CONSTRUC	70,173.51
RINKER MATERIALS CORPORAT	69,268.59
CLARK EQUIPMENT COMPANY	67,344.00
SOUTHERN ASPHALT INC	67,121.74
INTERGRAPH CORPORATION	66,424.90
GAINES W HARRISON & SONS	65,626.24
MURRAY SAND COMPANY INC	65,281.82
HANSON AGGREGATES SOUTHEA SOFTWARE AG INC	65,252.62 64,774.48
SLOAN CONSTRUCTION CO 251 39 602	63,500.00
JACKSON LAWN CARE & MAINT	63,369.32
OILTRAP ENVIRONMENTAL PRODUCTS INC	63,017.11
KEEDERLOCK FABRIC SYSTEMS	61,200.00
WHITES TIRE SERVICE	60,727.86
USC	60,574.10
BUSINESS INNOVATIONS PLUS INC	60,000.00
PEEK SERVICE COMPANY LLC	58,201.22
UTILITY SPECIALISTS INC	57,765.60
DEFENDER INDUSTRIES	57,279.97
VULCAN CONSTRUCTION MATER	56,295.77
XEROX CORP	56,289.72
SANI-TECH ENVIRONMENT INC	54,263.20
GARRETT WILDFLOWER SEED F	54,122.79
DEANGELO BROTHERS INC	53,928.50

VENDOR	RECEIPT TOTAL
FORTRAN COMMUNICATIONS INC	53,035.15
ARROW EQUIPMENT LLC	52,879.01
SURFACE SYSTEMS INC	52,579.35
PRIORITY CONSTRUCTION CO INC	52,408.99
SOUTHEASTERN ASPHALT LLC	52,273.38
THOMAS CONCRETE OF CAROLI	51,928.14
QPR	51,762.98
PANAGAKOS ASPHALT INC	50,758.78
CRUMPLER PLASTIC PIPE INC	50,227.94
HUBBARD PAVING & GRADING	49,775.62
MOTOROLA INC	49,766.56
MATLACK SALES & MARKETING	49,434.13
DURHAM GREENE INC	48,925.00
PINNACLE CRANE	48,549.44
JOHN W JENKINSON DBA JENK	48,100.00
ROSE PRINTING COMPANY INC	47,523.67
CLEMSON UNIVERSITY	47,289.14
MANSFIELD OIL COMPANY OF GAINESVILL	47,197.50
PRECISION CONTRACTING SERVICES INC	46,799.00
TRAFFICWARE LTD	46,772.86
LOVE CHEVROLET COMPANY	46,562.64
JONES & FRANK CORP	46,242.90
AMERICAN SIGNAL COMPANY	45,931.92
TRAXLERS LAWN CARE SALEM STONE	45,902.48 45,400.16
GENERAL PARTS INC/CARQUES	45,400.16 45,314.25
GOODLETT EQUIPMENT INC	44,859.20
FRASIER TIRE SERVICE INC	44,288.82
LENNO BURGESS DBA BURGESS	43,730.00
W W WILLIAMS	43,713.74
W & W BODY BUILDERS OF COLUMBIA INC	42,757.35
MARTIN MARIETTA AGGREGATE	41,732.73
COMPUSULT INC	41,551.42
ASPHALT CONTRACTORS LLC	41,181.64
CARQUEST AUTO PARTS	40,921.08
FIRST LAB	40,858.04
SPARTANTEC INCORPORATED	40,512.08
EMPIRE EQUIPMENT	39,835.59
TROXLER ELECTRONIC LABORATORIES INC	39,667.80
INFORMATION SOLUTIONS GRO	39,620.00
STAR REDI MIX INC	39,581.44
DIAMOND TRAFFIC PRODUCTS	39,490.59
HARDAWAY CONCRETE COMPANY	38,943.24
LEXINGTON COUNTY SOLID WA	38,926.60
TRIDENT TECHNICAL COLLEGE	38,292.90
ASPHALT ASSOCIATES INC	37,868.28
THRUSTMASTER OF TEXAS INC	37,251.75
CHARLESTON COUNTY - BEE F	36,928.00
HARRELLS GRADING CO INC	36,441.58
MYTHICS INC	35,983.29

VENDOR	RECEIPT TOTAL
VULCAN CONSTRUCTION MATERIALS LP	35,592.29
CMC REBAR CAROLINAS	35,286.20
DIMENSIONAL MARKETING INC	34,576.92
SYMANTEC CORP	34,351.36
OLIVER P LLOYD DBA PEACE	33,813.69
SPARROW AND KENNEDY INC	33,368.74
CONWAY COOLING & HEATING	33,275.56
CERATECH INC	32,838.08
TRAFCON INDUSTRIES INC	32,351.20
PALMETTO GUNITE CONSTRUCT	32,350.00
RICHLAND COUNTY LANDFILL SERVICE	32,122.72
STEPHEN M CROSBY DBA LOWC	31,900.00
BARNWELL COUNTY FINANCE	31,781.45
INSTROTEK INCORPORATED	31,767.14
NATIONAL HIGHWAY INSTITUTE/FHWA TRAFFIC MARKINGS INC	31,500.00
WILLIAMS SCOTSMAN INC	31,194.42 31,187.52
PALMETTO LAWN & LEISURE INC	31,167.52
RENTAL UNIFORM SERVICE	30,729.52
WACH-TV	30,240.20
BERKELEY COUNTY WATER & S	30,042.87
AMERICAST CONCRETE PRODUCTS LLC	30,009.81
BENEDICT COLLEGE	29,994.09
FIELDS ORNAMENTAL IRON &	29,945.20
DURABLE WOOD PRESERVERS INC	29,810.91
RENTAL SERVICE CORPORTATION	29,721.24
SWEEPING SOUTH INC	29,689.10
GRAYBAR ELECTRIC CO INC	29,518.09
VAN LOTT INC	29,342.24
C RAY MILES CONSTRUCTION	29,299.50
FORTRAN COMMUNICATIONS IN	29,214.29
COASTAL HYDRAULICS INC	29,177.59
MIMAL INC	28,980.00
SOUTHEASTERN CONCRETE PRODUCTS COMP	28,678.10
RICHLAND LANDFILL	28,675.11
EXECUTIVE INFORMATION SYSTEMS LLC	28,132.40
MID-ATLANTIC DRAINAGE INC	27,893.28
B W ZIMMERMAN & ASSOCIATE	27,705.98
DAVIS TIRE REPAIR & ROADS	27,321.22
TNT SANDS HARRY L BOZARD DBA BOZARD	27,110.77 26,703.54
POLLOCK FINANCIAL	26,539.19
CAROLINA CONCRETE CO INC	26,497.35
BLACKLIDGE EMULSIONS INC	26,489.98
PRECISION TRUCK SERVICE	26,415.67
SNIDER TIRE	26,411.91
RANDY PIGATE CONSTRUCTION CO INC	26,320.00
HENDERSON AUDIOMETRICS IN	26,112.50
BOB BENNETT FORD INC	26,072.20
PROPAC INC	25,956.99

VENDOR	RECEIPT TOTAL
TAYLOR GUARDRAIL & PAVEMENT MARKING	25,650.00
BLANCHARD MACHINERY COMPA	25,491.41
BRIAN CAPERS DBA PALMETTO PROCUREME	25,363.13
SANDLAPPER CONTRACTORS OF	25,239.02
SOUTHERN FARM EQUIPMENT INC	25,103.20
CAROLINA INTERNATIONAL TR	24,560.82
MIDLANDS TECHNICAL COLLEG	24,473.70
PIEDMONT CONCRETE PRODUCT	24,454.03
CHAPMAN CONCRETE PRODUCTS	24,162.23
LCI-LINEBERGER CONSTRUCTION INC	24,081.97
STEVENS TOWING CO INC	24,000.00
G&K SERVICES	23,996.44
HOWELL & SIMMONS CONSTRUCTION & PAV	23,890.35
EXPRESS COATINGS	23,650.09
BUTLER CHRYSLER DODGE JEEP MIKE WILLIMONS BODY SHOP	23,488.00
S & S WELDING & FABRICATION LLC	23,430.64 23,279.20
SICALCO LTD	22,882.73
ALAMO SALES CORP	22,813.58
SEABER & AIKEN INC	22,692.54
HUGHES AUTO & TRUCK PARTS INC	22,338.93
ROBBINS TIRE SERVICE INC	22,175.33
FRANKLIN COVEY CLIENT SALES INC	22,152.67
RIGAKU AMERICAS CORPORATION	22,000.00
LOGISTICAL SERVICES INTERNATIONAL I	21,994.04
BLACKS TIRE SERVICE INC	21,977.99
DILMAR OIL CO INC	21,908.34
THE SHARON COMPANY INC	21,770.51
HAMCO GREENVILLE INC	21,441.13
STAY ALERT SAFETY SERVICE	21,400.00
RIVERSEDGE TRAFFIC DATA R	21,383.04
ADVANCED DRAINAGE SYSTEMS INC	21,321.50
FIPLEX COMMUNICATIONS INC	21,318.92
BLANCHARD MACHINERY COMPA	21,269.68
OCE' IMAGISTICS INC	21,263.87
LOGISTICAL SERVICES INTERNATIONAL L	20,827.66
CITRIX SYSTEMS INC	20,670.00
WASTE MANAGEMENT INC OF S	20,419.51
HUTTON COMMUNICATIONS INC	20,230.95
G & K TANK SERVICE INC MARTIN MARIETTA AGGREGATES	20,070.00
UPS	20,060.65 20,047.74
ON TARGET UTILITY LOCATE SERVICES I	20,047.74
PULLIAM MOTOR CO INC	19,976.34
PAIGE ELECTRIC CO	19,906.80
BURNS CHEVROLET INC	19,877.00
CATAWBA ASPHALT PAVING CO INC	19,755.00
COLUMBIA HAULING	19,716.00
AMERICAN TEST CENTER	19,715.00
F D RILEY & SON INC	19,628.84
	•

VENDOR	RECEIPT TOTAL
TUTEN TREE SERVICE	19,590.00
SAFETY-KLEEN SYSTEMS INC	19,348.21
BLANCHARD RENTAL STORE	19,202.35
FASTENAL COMPANY	19,196.07
WARREN TRUCK EQUIPMENT INC	19,167.24
UNITED AUTOMOTIVE & DIESEL PERF CTR	18,995.06
EVE INC	18,957.04
STRATEGIC TIRE SOLUTIONS	18,907.27
MCWATERS INC	18,882.44
VULCAN CONSTRUCTION MATER	18,750.59
CAROLINA REBAR LLC	18,699.24
VERSABITE PILING ACCESSORIES	18,688.00
BLANCHARD MACHINERY COMPANY	18,648.35
BLANCHARD MACHINERY COMPANY	18,533.82
HUSTLER TURF EQUIPMENT	18,450.44
PIEDMONT GROUP INC	18,369.07
YANCEY BROS CO	18,339.26
PIONEER MACHINERY LLC	18,292.94
AMERICAN SPECIALTY OFFICE PRODUCTS	18,172.62
CORE TEC COMMUNICATIONS L	18,073.31
INDUSTRIAL CLEANING EQUIPMENT	17,917.03
COLLETON COUNTY SOLID WAS	17,841.34
SHUGART MANUFACTURING	17,840.10
CAROLINA TREE CARE LLP	17,675.00
HYDRAULIC SPECIALISTS INC	17,586.46
MILTON BREWER DBA AAA ACT	17,419.85
WELLNESS COUNCILS OF AMER	17,412.00
APPLIED POLYMERICS INC	17,381.50
GENERAL DIESEL	17,356.26
CUDD HEATING & AIR CONDITIONING INC	17,303.88
CONSOLIDATED TIRES	17,286.55
ASHMORE BROS INC	17,271.76
A-1 CLEANING SERVICE	17,033.25
DONALD P MARTIN	16,900.00
CHARLES NEMMERS INC	16,860.00
PALMETTO ASPHALT MAINT DI	16,760.90
SOUTHERN MANAGEMENT - A O	16,713.35
FENNELL CONTAINER CO	16,606.75
SIMPLEXGRINNELL	16,557.27
FORD BROTHERS SALES COMPANY INC	16,358.73
SOUTHWAY CRANE & RIGGING COLUMBIA L VANS TREE SERVICE	16,302.42
DR TIRE INC	16,300.00 16,248.85
JASPER ENGINE & TRANSMISSION EXC IN	16,213.48
CLEARVIEW JANITORIAL SVS	16,130.00
TRINITY HIGHWAY SAFETY PRODUCTS LLC	16,087.00
ROCAL INC	16,057.07
INTERNATIONAL CYBERNETICS	15,932.80
PEEK SERVICE COMPANY LLC	15,926.25
ALLIED TUBE & CONDUIT CORPORATION	15,806.08
ALLIED TODE & CONDOTT CONTON	13,000.00

VENDOR	RECEIPT TOTAL
BENNETTS PAINT & BODY INC	15,794.45
K B QUALITY MASONRY INC	15,763.00
BRADLEY PLUMBING & HEATIN	15,749.85
INSITUFORM TECHNOLOGIES INC	15,724.80
VERIZON WIRELESS	15,721.62
OLD STONE TRACTOR COMPANY	15,691.21
MID-ATLANTIC DRAINAGE INC	15,652.35
BOB JOHNSONS BODY SHOP INC	15,650.67
WARDEN & SMITH INC	15,643.35
STAFFORD	15,620.16
INTERNATIONAL CONSTRUCTIO	15,523.96
BENSON CHRYSLER PLYMOUTH & DODGE IN	15,499.90
SAFETY-KLEEN SYSTEMS INC	15,496.62
DIVERSIFIED SIGNS & GRAPHICS	15,404.00
GRAND STRAND AGGREGATES L	15,277.26
C R JACKSON INC	15,258.63
MPACT SYSTEMS INC	15,136.80
INTEGIC CORP	15,000.00
SOUTHERN MACHINE & TOOL I SOUTH CAROLINA PRESTRESS CORP	14,927.99
SUNRISE SERVICES INC	14,916.42 14,906.84
QUALITY TREE SERVICE INC	14,774.00
PROFESSIONAL HYDRAULICS L	14,689.55
OTIS ELEVATOR COMPANY	14,677.49
CAMPBELLS WRECKER SERV &	14,636.50
INTERSTATE SUPPLY COMPANY INC	14,534.72
VULCAN CONSTRUCTION MATER	14,522.38
WATERTIGHT SYSTEMS INC	14,495.00
WEBB CONCRETE COMPANY INC	14,476.30
SOUTHGROUP INSURANCE SERV	14,374.00
STAR REDI MIX INC	14,344.52
FLIR SYSTEMS INC	14,285.25
INSTRON CORPORATION	14,102.60
FOOTHILLS FORD OF CHESNEE	14,091.82
FERGUSON WATER WORKS	14,036.52
RICOH AMERICAS CORPORATIO	14,024.18
HAGEMEYER NORTH AMERICA INC	14,023.80
NAPA	13,950.98
LOVE GM PARTS CENTER	13,910.11
MECO INC OF FLORENCE	13,881.88
WEST PUBLISHING CORP	13,827.50
ROBERTS CLEANING SVC INC	13,800.00
HALLS OF CROSS INC	13,772.14
SIMPLEXGRINNELL LP	13,664.29
HODGE TREE SERVICE	13,625.00
STANTEC CONSULTING LTD	13,600.00
CIC EQUIPMENT MAINTENANCE CARTESIAN PRODUCTS INC	13,580.07 13,509.70
CAROLINA AUTO ELECTRIC IN	13,362.41
JIMMIES TREE SERVICE INC	13,325.00
OUNDATED TIVEL DEIVAIDE HAD	13,325.00

VENDOR	RECEIPT TOTAL
ROGERS STEEL COMPANY	13,268.19
ROBERT W LEE JR DBA BOBBY LEES GRAD	13,245.00
SUNBELT RENTALS INC	13,187.01
GRAINGER INC	13,163.57
HD SUPPLY ELECTRICAL	13,101.92
NAPA	13,034.38
ISCO INDUSTRIES LLC	12,856.50
BENJAMIN H MCFADDIN DBA B	12,855.00
SERVPRO OF PICKENS COUNTY D&D TREE SERVICE INC	12,808.05
LEXINGTON PRINTING	12,800.00 12,775.11
ARDS LOGGING CO INC	12,775.00
QUALITY AIR TOOL REPAIR INC	12,773.00
TRANSPORTATION RESEARCH C	12,700.00
IDEAL COMFORT SYSTEMS INC	12,700.00
GENERAL BINDING CORPORATION	12,698.80
SIGN CAD SYSTEMS INC	12,658.50
TONY GAMBRELL DBA BROWNS	12,600.00
FAIRFIELD TRACTOR CO INC	12,595.73
LEAP SOFTWARE INC	12,570.00
NATHANIEL MCDONALD DBA MC	12,560.00
MULTI MEDIA SERVICES LLC	12,555.07
HOLLEY TRACTOR & EQUIP CO	12,553.40
REEVES TRUCK SERVICE INC	12,506.83
CONCRETE DESIGNS LLC	12,492.01
DOOR SPECIALIST INC	12,462.40
HANSON AGGREGATES	12,461.89
XEROX CORP	12,430.35
CLARK-POWELL ASSOCIATES INC	12,402.00
RINKER MATERIALS, CONCRET	12,359.68
GREENVILLE CNTY - SOLID W	12,352.45
AIRITE INC TUCKER KIRBY COMPANY	12,317.20
BEAUFORT JANITORIAL SERVI	12,227.22 12,194.25
COLEMAN-SNOW CONSULTANTS LLC	12,194.25
NEW HORIZONS CLC OF COLUMBIA SC	12,020.00
ENVIRONMENTAL PROJECTS GROUP INC	12,000.00
PROFESSIONAL PRINTERS LTD	11,996.30
A-1 FENCE COMPANY INC	11,989.00
CALIPER CORPORATION	11,940.00
ROB ROY ENGERGY SYSTEMS I	11,868.12
PROTECTION SERVICES INC	11,817.35
GEORGETOWN COUNTY	11,808.73
DURHAM GEO ENTERPRISES INC	11,794.00
GALEANA CHRYSLER PLYMOUTH	11,781.33
COMADE INC	11,765.15
FLORENCE HYDRAULICS	11,573.01
BIG GUYS TREE SERVICE INC	11,270.00
BUZHARDT TREE CARE INC	11,265.00
VWR INTERNATIONAL INC	11,256.76

VENDOR	RECEIPT TOTAL
PROTECH PROFESSIONAL TECHNICAL SVC	11,256.00
UNITED RENTALS	11,155.56
CULLUM SERVICES INC	11,142.03
W P LAW INC	11,127.22
J W BURRESS INC	11,087.81
SPRING SERVICE & ALIGNMENT OF GREEN	11,080.00
HMA LAB SUPPLY INC	11,021.37
CUMMINS ATLANTIC INC	10,970.00
HUDSON BROTHERS LLC	10,877.34
HUMBOLDT MFG CO	10,858.26
EDMUND REPAIR SERVICE INC	10,850.64
MATTHEW D WRAY DBA OUT ON A LIMB TR	10,825.00
CAROLINA CONTRACT CLEANER	10,770.00
ANDERSON AUTO PARTS CO IN	10,760.85
STOCKMAN OIL TWO INC	10,748.04
WILSON UPHOLSTERY CO	10,740.50
PALMETTO EQUIPMENT SALES & SVS OF C	10,703.69
PENNINGTON SEED CO	10,694.61
JOE HENRY CO INC	10,647.81
RONNIES HITCHES & TRAILERS INC	10,621.31
TRANSPORTATION CONTROL SYSTEM	10,594.70
RS/ASSHTO	10,550.00
YORK COUNTY	10,521.01
METEORLOGIX LLC	10,491.00
COLUMBIA AUTO SPRING CO I	10,398.28
CAROLINAS RIGGING LLC	10,397.10
RENTAL UNIFORM SERVICE	10,388.84
ACE ENVIRONMENTAL INC	10,286.72
3 MAN AUTO SERVICE LLC	10,221.07
TOWE 24 HOUR TOWING MUFFL	10,146.50
SLOAN CONSTRUCTION CO 40 132 294	10,125.77
TYLER BROS WORKSHOE & BOO	10,111.93
RUSTYS DIESEL SERVICE INC ALLEN PRECISION EQUIPMENT INC	10,072.12
ELE INTERNATIONAL	10,039.39
DEANS AUTOMOTIVE	10,019.12 9,999.82
MOTA CORPORATION	9,997.85
MIKE STEPHENS DBA STAMPED	9,986.39
DISCOUNT TIRE CENTER INC	9,983.95
PROTRONIX INC	9,973.38
SOUTHERN AUTO PARTS INC	9,965.85
ROGERS GRADING INC	9,960.00
HANSON PIPE & PRODUCTS INC CAROLINA	9,945.50
OFFICEMAX CONTRACT INC	9,939.77
AMERICAN MACHINING & MFG	9,925.35
WATSON BOWMAN ACME CORP	9,899.51
M & J MACHINE INC	9,875.80
PLATINUM COMPUTER GROUP INC INDUSTR	9,795.95
SUNBELT RENTALS INC	9,777.83
SAILORS ASPHALT PAVING CO	9,720.00

VENDOR	RECEIPT TOTAL
GEORGIA SURVEYORS EXCHANGE COMPANY	9,705.68
CORNELL JOE SR DBA JOES C	9,670.00
JASPER ENGINE & TRANSMISSION EXCHAN	9,665.72
TRAFFIC PARTS INC	9,653.00
AIKEN AUTO PARTS	9,623.09
MATHSOFT ENGINEERING & EDUCATION IN	9,600.00
NESBITT TRANSPORTATION INC	9,600.00
YARBOROUGHS AUTO PARTS INC	9,558.76
PREMIERE GLOBAL SERVICES	9,543.52
ANDERSON AUTO PARTS CO IN	9,525.53
GFI USA INC	9,491.50
AMERICAN RED CROSS CENTRAL SC CHAPT	9,486.34
AAA RENTALS INC	9,451.41
ENGLAND ENTERPRISES INC	9,447.48
ESRI INC	9,397.21
MAPTEXT INC	9,378.00
MICHAEL COOK DBA COOKS BO	9,345.00
OVERHEAD DOOR CO OF GREENVILLE INC	9,326.30
BULLOCK AUTOMOTIVE DBA NA	9,294.92
CAMPBELL PAVEMENT SPECIALISTS INC	9,275.00
SMITH SHEALY STEEL SERVICE INC	9,260.16
PRECISION TANK SERVICE IN	9,237.50
GRAINGER INDUSTRIAL SUPPL	9,199.62
PALMETTO MICROFILM SYSTEMS INC	9,187.58
COMMERCIAL FLOORING SOLUT	9,126.00
IMAGING TECHNOLOGIES	9,116.53
DATA NETWORK SOLUTIONS INC	9,113.88
PALMETTO CHEVROLET COMPANY INC	9,100.62
PIEDMONT AUTO PARTS COMPANY INC	9,090.41
ODELL WILLIAMS DBA WILLIAMS CONCRET	9,075.00
NORFOLK SOUTHERN RAILWAY COMPANY	9,031.44
XEROX CORP	9,017.71
LODESTONE DIGITAL	9,000.00
PC NATION N W WHITE & CO	8,925.00
INDUSTRIAL COMMUNICATIONS	8,911.46 8,898.45
W FRAZIER CONSTRUCTION INC	8,892.66
CEL OIL PRODUCTS CORP	8,841.64
CAROLINA INDUSTRIAL EQUIPMENT INC	8,840.90
SUNBELT RENTALS INC	8,840.13
CHAMPIONS JANITORIAL SERV	8,785.00
NATIONAL FIRE PROTECTION COMPANY	8,752.35
LANCASTER TREE	8,750.00
RPM ENGINEERS, PLCC	8,719.07
SUPERIOR DIESEL INC	8,693.07
G B ROBERTS DBA QUALITY W	8,636.75
SOUTHERN LUBRICANTS	8,619.56
CONTROL MANAGEMENT INC	8,595.00
LOGAN NORMAN DBA LOGANS A	8,588.63
WINNSBORO CONCRETE	8,583.46
	•

VENDOR	RECEIPT TOTAL
LINDER INDUSTRIAL MACHINERY CO	8,558.26
JOHN B SMARR DBA SMARRS TREE SERVIC	8,550.00
NATIONAL SIGN & SIGNAL CO	8,545.57
HEAVYQUIP	8,509.21
BAGWELL FENCE COMPANY INC 95095477	8,495.00
TRACY RABON HINSON DBA FO	8,488.20
ARROW STEEL PRODUCTS INC	8,480.99
LAFARGE BUILDING MATERIAL	8,423.34
CULLUM SERVICES INC	8,419.72
REEVES CONSTRUCTION CO	8,412.18
SOUTHEASTERN PIPE & DRAIN	8,402.68
ELEMENT K CORPORATION	8,377.64
CONWAY AUTO PARTS INC	8,371.59
R J THOMAS MFG CO INC	8,324.26
HERNDON INC	8,265.00
CRANE OPERATORS CERTIFICATION & INS	8,250.00
ULTRALINER INC	8,236.90
B C CANNON CO INC	8,230.95
XEROX CORP	8,227.14
MACS	8,174.74
ADAMS EQUIPMENT CO INC OF	8,144.44
JOSHUA CLEVELAND HOLLOWAY DBA HP BU	8,142.11
BURGESS BROGDON BUILDING SUPPLY INC	8,134.50
INDIANAPOLIS INDUSTRIAL PRODUCT INC	8,078.75
HYDRO CONDUIT CORPORATION	8,068.36
HYDRO ENTERPRISES INC	8,025.00
MIDLANDS TECHNICAL COLLEGE	8,000.00
PIEDMONT TECHNICAL COLLEGE	8,000.00
HYDRO CONDUIT CORPORATION	7,993.65
DEE ALBRITTON DBA ALBRITTON TREE SE	7,990.00
ADVANCED VIDEO INC	7,967.93
SC SUPPLY COMPANY LLC	7,957.29
MAXIM CRANE WORKS	7,912.50
REEVES CONSTRUCTION CO	7,867.76
CAROLINA TOOL CO	7,854.11
BLACKS TIRE SERVICE INC	7,840.86
JET VAC SEWER EQUIPMENT CO INC	7,825.73
INDUSTRIOUS CUSTODIAN SER	7,800.00
DILMAR OIL CO INC	7,754.38
CQ SPARTAN AUTOMOTIVE	7,748.50
ALLIED WASTE SERVICES OF	7,712.80
WILMAS PUMP AND TANK CO INC	7,702.61
ALLIED WASTE SERVICES	7,672.03
MAY HEAVY-EQUIP RENTAL &	7,649.79
W O BLACKSTONE & CO INC	7,608.62
MARK A MIMS DBA MARK A MI	7,560.00
J&S INC	7,556.47
UNITED ENERGY DISTRIBUTORS INC	7,554.58
HERRINGTON CONSTRUCTION I	7,542.00
JOEY MINCEY DBA MINCEY TR	7,514.00

VENDOR	RECEIPT TOTAL
KOLORS BY KEISLER AUTO BODY & HEAVY	7,489.02
4S SIGN & SUPPLY INC	7,455.92
PROVIEW PRESENTATION PRODUCTS	7,436.28
CARQUEST AUTO PARTS OF LANCASTER SC	7,432.00
DITCH WITCH OF THE CAROLINAS	7,419.00
NATIONAL WATERWORKS INC	7,416.33
DERRICK EQUIPMENT INC	7,400.91
LOW COUNTRY MACHINERY	7,367.97
ELLIS PLUMBING INC PALMETTO OPTICAL LABORATO	7,365.40
WATSON BOWMAN ACME CORP	7,353.57 7,342.00
HOODS WELDING & MACHINE S	7,342.00 7,339.94
S&R MACHINE INC	7,333.87
SMITH MANUFACTURING COMPANY	7,303.40
AIKEN COUNTY - LANDFILL	7,291.55
CONSOLIDATED TIRES INC &	7,281.62
WAKE STONE CORP - N MYRTL	7,276.44
J H NEWTON SHOES INC	7,248.19
SUPERIOR MAT COMPANY INC	7,232.50
PROSOFT	7,200.00
STORM SYSTEM SERVICES LLC	7,190.00
P & CC ENTERPRISES LLC	7,188.00
KIMBALLS PLUMBING	7,174.64
CEDAR CREEK COLLISION INC	7,154.49
BRIGGS CONSTRUCTION EQUIPMENT INC	7,124.22
GRADYS UPHOLSTERY	7,106.66
WALDROP HEATING & A/C INC	7,092.96
MARIAN E LANGFORD	7,051.00
TESSCO INCORPORATED	7,041.19
RICOH AMERICAS CORPORATIO	7,031.65
SHEALYS TRUCK CENTER INC	7,030.15
K & K MARINE INC	7,013.24
VAN LOTT INC READY MIXED CONCRETE COMP	6,992.14 6,966.20
TRUCK PARTS SPECIALISTS	6,956.08
NANCY LEWIS TUTEN DBA GET IT RIGHT	6,943.00
SUPERIOR MOTORS INC	6,934.95
DIAMOND MOWERS INC	6,895.60
APAC-SOUTHEAST INC MACDOU	6,890.96
PALMETTO FENCE CO INC	6,887.00
R J WATSON INC	6,868.50
AUTO SAFETY GLASS & BUMPE	6,863.69
J R WILSON CONSTRUCTION	6,853.10
BOBS BODY SHOP	6,843.58
HOME DEPOT	6,831.41
PGP SERVICES LLC	6,800.00
TRUCK SUPPLY INC	6,793.35
STEVE MILLER DBA CROSSROAD SPECIALT	6,782.52
ST ANDREWS RADIATOR SERVI	6,771.80
ROY C FRECK INC	6,672.03

VENDOR	RECEIPT TOTAL
PEE DEE FIRE & SAFETY INC	6,667.35
PALMETTO PROMOTIONS	6,661.68
SOPAKO PACKAGING/CROWN POINT LTD	6,626.06
COUNTRY BOY FARMS	6,600.00
BISHOPVILLE TIRE CO INC	6,581.21
84 LUMBER	6,570.43
GAPWAY EQ & TIRE	6,558.14
GIBSONS ELECTRICAL SERVIC	6,526.44
BRADFORDS CONSTRUCTION SE	6,525.00
WCA-SHILOH LANDFILL LLC	6,524.62
B & B HYDRAULICS INC	6,524.36
MOBLEYS PAINT AND BODY WORKS	6,513.23
KENTCO INC	6,505.48
R&D TREE LLC	6,500.00
PROFESSIONAL TREE SERVICE	6,500.00
ACTION LANDSCAPING INC	6,500.00
MICHAEL W BAILEY DBA SAFE	6,475.35
LANIER WORLDWIDE INC	6,471.64
LIPSCOMB CONCRETE PIPE & STEP CO	6,450.23
ACE DROP CLOTH CO	6,440.40
TAYLOR ENTERPRISES INC	6,439.52
CAROLINA OFFICE SYSTEMS I	6,434.51
INTREX INC	6,426.78
HORIZON SIGNAL TECHNOLOGI	6,426.75
RABONS INC	6,405.00
AUSTIN CONSTRUCTION COMPANY	6,390.53
COLONY TOOL INC	6,379.32
BURCHS AUTO SERVICE	6,372.42
NORTHERN SAFECO INC	6,359.47
AIKEN OVERHEAD DOOR	6,354.60
CARY B CAMPBELL DBA THE P	6,351.52
CUMMINS ATLANTIC INC	6,309.04
P&L EROSION CONTROL ETC INC	6,302.85
GREENVILLE TRACTOR INC	6,301.52
GODDARD TECHNOLOGY CORPORATION	6,296.67
FRANKS QUALITY SERVICES I	6,285.34
AIKEN COUNTY FARM SUPPLY	6,282.00
BLUE STAR RENTAL & SALES INC	6,232.05
HUGHES SUPPLY	6,219.18
OAKWOOD LANDFILL INC	6,201.15
STEVENSON-WEIR INC	6,192.26
CROWN RECYCLING LLC	6,186.00
ORANGEBURG PLUMBING CO IN	6,184.74
NODINE SMALL ENGINE REPAI	6,181.75
CARQUEST AUTO PARTS OF SP	6,174.59
TAYLOR ENTERPRISES INC	6,160.40
THOMAS MECHANICAL LLC	6,152.85
CRANDALL CORP	6,149.15
GRAYBAR FENCE CO INC	6,140.83
JIM CHANDLER & ASSOCIATES INC	6,140.31

VENDOR	RECEIPT TOTAL
DIAMOND SPRINGS WATER INC	6,136.44
NIXON POWER SERVICES CO	6,135.82
LOS ANGELES TIMES COMMUNICATIONS LL	6,120.00
NEFF RENTAL	6,103.38
WALTER R FIGUEROA DBA THE	6,100.00
SIMS CONCRETE OF GREENWOOD	6,086.06
WASTE INDUSTRIES INC	6,058.55
JIMMY GAINEY DBA GAINEYS ROOFING &	6,038.82
YOUNGS TRUE VALUE HARDWAR	6,034.53
SOUTH EASTERN TIMBER CORP INC	6,025.00
GUESS FARM EQUIPMENT COMPANY	6,002.04
STEADFAST MARINE SERVICES INC	6,000.00
COLLETON TILE & CONCRETE	5,990.91
BISHOP TIRES INC	5,981.99
BERKELEY HEATING CO	5,979.02
SAM ROS ENTERPRISES INC	5,962.12
SIGNATURE HEATING & AIR L	5,929.50
BOLTON-JAMES WHEEL ALIGNM	5,923.98
BIRD PAVING CO	5,900.00
BOBCAT OF CHARLESTON	5,899.36
CUMMINS ATLANTIC INC	5,880.58
TROY PRICE	5,875.00
JIM HUDSON PONTIAC GMC IN	5,858.16
PALMETTO SPECIALTY PRODUC	5,853.48
FISHER SCIENTIFIC CO LLC	5,849.86
SOX FENCE & SUPPLY CO_INC	5,848.55
CIRCLE ENVIRONMENTAL	5,838.85
AME INC	5,830.00
SAFECO INC J H HIERS CONST LLC	5,825.91
KONICA MINOLTA BUSINESS S	5,824.72 5,810.66
HILL TIRE CENTER	5,819.66 5,811.60
SUPERIOR PARTS CO INC	5,810.35
PORTS HEATING & AIR LLC	5,800.00
STRICKLAND HYDRAULIC	5,796.85
POWER SYSTEMS INC	5,782.64
NAPA AUTO PARTS	5,770.54
BURGESS DO IT CENTER	5,736.96
TRAFFIC DISTRIBUTOR LINKS INC	5,736.72
DOORS UNLIMITED INC	5,730.00
THE POST & COURIER	5,685.32
MINING ROAD LANDFILL	5,682.09
J W BURRESS INC	5,676.53
PALMETTO LANDSCAPING INC	5,665.00
V & V EQUIPMENT INC	5,659.62
J&B TRACTOR CO INC	5,654.81
GILSON COMPANY INC	5,644.00
M-B COMPANIES OF WISCONSIN	5,638.69
ROBERT A JOHNSON DBA HYDR	5,628.46
CHAD E BRANHAM DBA CHADS	5,603.89

VENDOR	RECEIPT TOTAL
ANNELI MOTTER DBA SOFT-ART	5,600.00
TYSON TIRE CENTER	5,582.03
SNIDER TIRE	5,581.25
M & M TIRE CO INC	5,565.40
BRAGG PORTABLE TOILETS IN	5,558.28
CARQUEST AUTO PARTS	5,542.15
KNOWLTONS WELDING SHOP IN	5,510.08
AUTO GLASS SPECIALTIES	5,508.50
CHAPMAN SAND CO	5,506.20
CUMMINS ATLANTIC LLC	5,491.64
REYNOLDS FENCE & GUARDRAI	5,490.00
HOMETOWN NEWS INC	5,487.00
MIKES BODY SHOP	5,467.27
ROBERT BOSCH LLC	5,426.97
SOUTHEASTERN TREE SERVICE	5,425.00
CDW-GOVERNMENT INC	5,411.30
LEHIGH SAFETY SHOE CO	5,398.65
MIKES PAINT & BODY SHOP	5,397.67
CRAFCO INC	5,396.16
PRESTIGE COLLISION	5,382.57
CHARLES MEETZE DBA MIDLANDS HYDRAUL	5,362.60
MEETZE PLUMBING CO INC	5,346.95
MARSHALL LANDSCAPING	5,343.00
G S CARTER & SON LUMBER C	5,324.62
QUALITY WOODTRUSS INC	5,316.96
DANIEL T SIMMERS DBA D&D ROOFING &	5,290.00
CHAMPION CLEANING COMPANY TESSCO TECHNOLOGIES INC	5,272.20
NAPA AUTO PARTS-EDGEFIELD	5,270.43 5,262.86
CENTURY FASTENERS CORP	5,252.90
COMMUNICATION SUPPLY CORP	5,240.79
STRATO REPROGRAPHIX INC	5,231.25
RIDGWAYS	5,231.25
INTERSTATE BATTERY SYSTEM	5,190.19
BRYAN SUMMEY ROOFING	5,160.00
STROBEL TIRE CO NO 3	5,150.30
SUNBELT RENTALS INC	5,147.58
STEEN ENTERPRISES INC	5,125.63
WILSON REPAIR SERVICE	5,124.16
WAYNE A MYERS DBA MYERS E	5,122.81
BLANCHARD MACHINERY	5,107.53
CAROLINA CUTTING TOOLS OF	5,105.25
WASTE MANAGEMENT INC	5,056.95
STRATEGIC TIRE SOLUTIONS LLC	5,044.78
PROGRAMMERS PARADISE INC	5,042.89
NAPA AUTO PARTS	5,033.50
OTIS MCLEOD DBA MCLEODS B	5,024.36
CAROLINA LANDSCAPE SUPPLY	5,021.83
TRAINING CONCEPTS	5,000.00
GEIGER-OCAIN	4,987.17

VENDOR	RECEIPT TOTAL
US BLADES INC	4,985.93
ICE PEE DEE INC	4,982.42
SMI-OWEN REBAR INC	4,982.00
CRANE AMERICA SERVICES IN	4,980.09
HERALD OFFICE SYSTEMS	4,949.15
RCI OF SOUTH CAROLINA INC	4,942.75
THOMAS R CATOE DBA SOUTHE	4,940.00
WASTE MANAGEMENT OF SC	4,933.63
INDUSTRIAL MACHINE & FABR	4,931.00
AGRI SOUTH INC	4,926.72
WINNS COLLISION CENTER	4,926.12
MECO INC OF AUGUSTA	4,898.19
JOEY ANDERSON JR_DBA ANDERSON PAINT	4,869.20
ALTIVA SOFTWARE INC	4,865.00
CMC CONSTRUCTION SERVICES	4,864.04
INNPACK LLC	4,851.00
PALMETTO BRICK COMPANY	4,843.78
KYOCERA MITA AMERICA INC	4,840.97
COLUMBIA COMMERCIAL TIRE	4,836.88
CITY OF COLUMBIA	4,830.00
PILING PRODUCTS INC	4,826.00
SOUTH CAROLINA SAFETY COMPANY INC	4,819.98
A O INC	4,798.46
BLANCHARD COMPACT EQUIPME	4,794.70
WALKER WHITE INC	4,778.00
WILLINGHAM & SONS INC	4,768.43
INTERSTATE EQUIPMENT COMPANY	4,766.04
BAILEYS SMALL ENGINE	4,730.02
ATLANTIC CONTROL PRODUCTS	4,726.34
ANDERSON AUTO PARTS	4,723.49
ASHLEYS JANITORIAL SERVICES	4,722.00
GERRARD TIRE CO INC	4,721.40
SONICH INDUSTRIAL SALES CO IND	4,708.66
COLUMBIA CARPORTS	4,696.15
HERTZ EQUIPMENT RENTAL CO ANDREWS METAL WORKS INC	4,683.33
	4,660.00
L B FOSTER COMPANY	4,659.38
SIMPLEXGRINNELL LP MIDLANDS SPECIALTY	4,654.80
ANOTHER PRINTER INC	4,654.02 4,653.40
A1 TIRE & ALIGMENT CENTER	4,633.40
SLOAN CONSTRUCTION CO	4,629.29
LOW COUNTRY CYCLESORB INC	4,626.93
CULLUM SERVICES INC	4,611.20
SNIDER TIRE INC	4,608.66
TRUCK SERVICE OF FLORENCE	4,608.23
DANIEL N YORK DBA YORKS T	4,600.00
CHAVIS TREE SERVICE	4,600.00
DODGELAND OF COLUMBIA	4,598.88
GREER GAS	4,585.83
	.,000.00

VENDOR	RECEIPT TOTAL
SOUTHERN CALIBRATION & SERVICE	4,575.00
FORMS & SUPPLY INC	4,573.30
GAMBRELL CONSTRUCTION INC	4,560.00
CARQUEST	4,548.01
DISABILITIES BOARD OF CHARLESTON CO	4,545.13
ADVANCED DRAINAGE SYSTEMS INC	4,539.41
DON ROBERTS JR DBA D & J	4,521.26
KELVIN FUNNY DBA K & M TREE CARE	4,450.00
CHARRETTE	4,446.04
NAPA OF PICKENS	4,445.45
G W BURCKHALTER DBA BURCKHALTERS TO	4,440.00
REGISTERS MACHINE SHOP	4,439.00
PALMETTO PAVEMENT WORKING	4,432.84
BERTHA WILLIAMS DBA INDEP	4,428.00
SOUTHERN WELDERS SUPPLY CO INC	4,405.53
CARSONITE INTERNATIONAL CORPORATION	4,379.34
BUMPER TO BUMPER C ROPER TRUCKING CO INC	4,372.80
CEMEX	4,370.95 4,370.77
YANCEY POWER SYSTEMS A DIV OF YANCE	4,366.81
BILLY CATOE DBA CATOE TRE	4,340.00
GENERAL AIR CONDITIONING	4,335.08
WASTE MANAGEMENT OF CAROL	4,330.16
DOUGHERTY EQUIPMENT COMPANY INC	4,320.20
JOHN GARY WERTS DBA WERTS LAWN CARE	4,304.43
NORFOLK WIRE & ELECTRONICS INC	4,290.67
JAMAR TECHNOLOGIES INC	4,288.48
DERRICK EQUIPMENT INC	4,281.04
HOLCOMBS OFFICE SUPPLY INC	4,278.16
ANTHONY SCOTT DBA SOUTHER	4,275.00
RICHARD BOYTER DBA PIEDMONT FIRE EX	4,255.59
STEEDLEY FENCE LLC	4,252.67
THOMPSON TRUCKING CO INC	4,247.78
CARQUEST	4,239.69
CAESAR MOONA	4,235.00
TRI-CNTY SOLID WASTE TRAN	4,212.51
FARRELL CHEV KIA	4,209.64
GREEN ACRES FARM & CONSTR CO INC	4,202.85
MID-ATLANTIC DRAINAGE INC	4,202.02
SOUTHERN PUMP & TANK CO	4,197.34
INDUSTRIAL ALIGNMENT & FR	4,194.44
AMBU INC	4,184.94
G&K SERVICES	4,174.28
SUNBELT RENTALS INC ELEMENT K PRESS	4,158.75 4,138.99
APPALACHIAN SPRINGS BOTTLED WATER L	4,138.99 4,138.51
W W WILLIAMS SOUTHEAST IN	4,138.51
RMC USA INC	4,129.86
CAROLINA INTERNATIONAL TR	4,121.55
WOOLPERT INC	4,115.76
	7,110.70

VENDOR	RECEIPT TOTAL
SOUTH CAROLINA COLLISION CENTER INC	4,115.29
WATFORD MACHINE & WELDING	4,098.31
GENERAL JACK & GREASE GUN	4,084.93
TIMOTHY L POSTON DBA TBS	4,083.72
H & H CAR CARE	4,083.53
DAVID WILLIAM LEE DBA LEE	4,083.00
FORRESTS TIRE SERVICE INC	4,066.20
LAKE CITY FORD-MERCURY LLC	4,057.48
BOYKIN CONTRACTING INC	4,050.00
MID-CAROLINA ENVIRONMENTAL EQUIPMEN	4,048.52
SUBURBAN PROPANE GAS CO	4,038.40
WALKER TIRE & RECAPPING C	4,035.54
SKYLINE STEEL CORPORATION	4,021.39
MODERN EXTERMINATING COMP	4,018.70
FRASIER TIRE SERVICE INC	4,008.37
COMMUNICATIONS SPECIALIST INC	4,001.61
LAB SAFETY SUPPLY INC	4,000.36
KEVIN LEE BLACKWELL	4,000.00
C R JACKSON INC 1048043572	3,997.47
THE REMBERT CO	3,991.96
EXCEL HEATING AND COOLING INC	3,975.00
AIKEN FLOORING	3,965.89
RITCHIE K WEST DBA MID-CAROLINA EST	3,960.00
GIBBS WELDING INC	3,956.52
CRAIGS TREE SERVICE INC	3,950.00
LINDSAY OIL COMPANY FAIREY MOTOR COMPANY	3,937.53
CARAHSOFT TECHNOLOGY CORPORATION	3,932.86
RENTAL SERVICE CORP	3,927.67 3,920.26
COMMERCIAL AIR CONDITION	3,918.93
BRYANT AIR & HYDRAULIC CO	3,908.28
PALMETTO PAINT & BODY WORKS	3,906.88
SILICON SOLUTIONS	3,900.80
CHAMPION CONCRETE CO LLC	3,892.32
CAROLINA FIRE SERVICES IN	3,889.92
NAPA AUTO PARTS OF TRAVEL	3,882.96
CINTAS CORP	3,875.48
TIMS CRANE & RIGGING INC	3,868.00
TERMINIX SERVICES INC	3,860.00
AMERICAN RED CROSS CAROLINA LOWCOUN	3,856.00
KNIGHTS REDI-MIX INC	3,839.64
JAY CASHMAN INC/TESTA CORP JV	3,817.19
RUFUS ORNDUFF REFRIGERATI	3,815.57
JOLLEY SERVICE CO	3,787.50
WINSTONS WRECKER SERVICE	3,762.50
SANTEE COOPER	3,760.08
AUTO PARTS SERVICE INC	3,759.06
HORNE FORD INC	3,755.07
TOMMY MEDLEY DBA MEDLEY TREE SVC &	3,750.00
ISGETT DISTRIBUTION INC	3,745.47

VENDOR	RECEIPT TOTAL
MYRON HORLACHER/DBA COLUM	3,738.09
COMPUWORKS INC	3,736.00
WILES TIRE SERVICE	3,735.25
BLACKS TIRE SERVICE INC	3,734.97
SHERWIN INDUSTRIES INC	3,734.95
NEFF RENTAL	3,734.25
TROXELL COMMUNICATIONS	3,728.04
GERALDS ALIGNMENT & WRECK	3,725.00
MAGIC CLEAN FLOOR CARE	3,725.00
AUTO CARE INC	3,724.39
NAPA AUTO PARTS	3,704.02
MULLINS COLLISION REPAIR CENTER	3,703.98
C-N-J SOLID	3,700.00
SOUTHEASTERN INDUSTRIAL I	3,692.50
THE ALBRITTON COMPANY INC	3,689.75
PRO CHEM INC	3,689.35
ALTMAN TRACTOR & EQUIPMEN	3,675.56
CONCEPT UNLIMITED INC	3,668.00
CHARLES F LEE	3,650.00
WILSON CHEVROLET OLDSMOBILE	3,629.68
C&S ENTERPRISES OF MANNIN	3,623.20
DIESEL POWER INC	3,616.69
OLD DOMINION BRUSH CO	3,612.55
QUALITY SERVICE COMPANY	3,604.00
RONNIE L BELLUE DBA RONNIES METAL B	3,604.00
STRAIGHT LINE LANDSCAPE L	3,600.00
R&R ELECTRIC WATFORD INDUSTRIES INC	3,600.00
PARAMETRIC TECHNOLOGY CORPORATION	3,597.46
PREMIER ELEVATOR COMPANY	3,586.62
BURNS AUTO PARTS INC	3,585.40 3,557.54
BEN SATCHER MOTORS INC	3,550.86
NEW PIG CORPORATION	3,548.61
TOWER & COMMUNICATION SERVICES INC	3,542.50
DAVIS SERVICES INC	3,532.00
POWERTRAIN INC	3,530.69
CONSOLIDATED TIRES INC_&	3,530.28
GLENN PLUMBING COMPANY IN	3,524.10
ACTION TRANSMISSION SERVI	3,500.00
BRYCE MECHANICAL CONTRACTORS INC	3,500.00
TILLER BACKHOE & DOZER SERVICE INC	3,500.00
WASTE MANAGEMENT OF SC IN	3,496.76
INTERSTATE EQUIPMENT COMPANY	3,492.71
FAIN SEPTIC TANK & SEWER	3,486.50
CCC TRUCK PARTS	3,484.96
MANER FENCE AND SPECIALITIES	3,481.78
WEST CHATHAM WARNING DEVI	3,468.85
GRITE GLASS COMPANY	3,462.01
WYLIE TOTHEROW DBA TOTHEROW ROOFING	3,450.00
GRADY LAMAR DAVENPORT DBA LD TOWER	3,450.00

VENDOR	RECEIPT TOTAL
BLACKS TIRE SERVICE	3,442.06
CAROLINA MACHINE INC	3,428.52
AEROFLEX WICHITA INC	3,407.89
CARQUEST OF RIDGELAND	3,404.97
MSI (MAIL-SHIP INC)	3,400.00
CLEÀR MOUNTAIN ŚPRING WAT	3,381.32
GSI GENERAL MATERIALS LLC	3,378.47
TAPCO	3,375.00
RTC INC	3,367.60
D&S SALES	3,363.44
THE NEW YORK TIMES COMPANY	3,360.00
BATTERY SPECIALISTS INC	3,354.06
COASTAL CRANE SERVICE INC	3,350.00
WILLINGHAM LANDSCAPING & ASPHALT	3,350.00
CAA ENVIRONMENTAL SERVICE	3,344.00
DOVER HYDRAULICS (SOUTH)	3,340.94
BOGGEROS SERVICES	3,340.00
POPE-DAVIS TIRE CO INC	3,318.57
CECIL'S BODY SHOP	3,313.48
BLANCHARD MACHINERY COMPA	3,308.28
JEFF PRICE DBA NO SHADE TREE SERV	3,300.00
CONTINENTAL RESEARCH CORP	3,298.07
JARED WAINWRIGHT DBA WAIN	3,284.00
SEARS	3,281.86
THE KEY SHOP INC	3,281.58
GREENWOOD EQUIPMENT & REPAIR COMPAN	3,280.05
BUSINESS CARD EXPRESS	3,266.72
BRIGGS CONSTRUCTION EQUIPMENT INC	3,263.00
EMERGENCY EQUIPMENT SERVICE INC	3,254.76
ALAMO GROUP	3,254.01
WALTERBORO AUTO ELECTRIC	3,252.67
AUGUSTA READY MIX INC	3,245.72
INTERNATIONAL ASSESSMENT INSTITUTE	3,245.00
WINGFOOT COMMERCIAL TIRE	3,235.57
FINAL TOUCH AUTO COLLISION C/O D MA	3,218.77
COMPUTER PLUS SALES & SER	3,201.12
AMER TRAFFIC SAFETY SERV ASSOC INC ROBERT T SMITH DBA SMITH	3,200.00
TIRE REPAIR CENTER INC	3,199.65 3,195.10
TRACTOR & EQUIPMENT COMPANY	3,194.65
THOMPSON EAGLES EXPRESS	3,192.72
MANNING TRACTOR COMPANY I	3,185.96
ALLENS COMPRESSOR SERVICE	3,181.78
M A INDUSTRIES INC	3,175.39
DOANS PLUMBING INC	3,174.00
B&D TIRE & ALIGNMENT	3,168.56
EVANS TECHNOLOGY INC	3,168.15
VULCAN CONSTRUCTION MATER	3,162.79
ROBERTS ELECTRIC CO INC	3,155.69
S&ME INC	3,150.00
	-,

VENDOR	RECEIPT TOTAL
NATIONAL TANK MONITOR INC	3,150.00
MATTHEW BENDER & COMPANY INC	3,136.54
MIKE WILLIMONS BODY SHOP	3,136.00
FLUID POWER SERVICES INC	3,126.17
THOMAS BESSANT DBA BESSAN	3,125.00
ADVANCED DRAINAGE SYSTEMS INC	3,122.76
GENUINE PARTS COMPANY	3,111.73
PROTHRO CHEVROLET INC	3,103.16
DIVERSIFIED FABRICATORS INC	3,100.54
THE DAVEY TREE EXPERT COMPANY	3,100.00
J & M FOUNDRY INC	3,092.40
NAPA AUTO PARTS	3,087.35
CJ'S MACHINE SHOP	3,086.12
TESTMASTER OF AUGUSTA INC	3,085.36
RYANS PAINT & BODY SHOP	3,083.02
KUNKLE TIRE & SERVICE CTR	3,059.55
PIPELINE SUPPLY CO INC	3,055.19
AMERICAN TOWING SERVICE	3,055.00
PICKENS COUNTY CONCRETE COMPANY INC	3,049.56
NATIONAL WELDERS SUPPLY C	3,027.05
BAKERS GLASS & MIRROR INC	3,018.44
MAXS AUTO GLASS INC	3,017.05
CLIMATE CONTROL SYSTEMS O	3,004.63
DYNATEST CONSULTING INC	3,004.16
A-C BORINGS INC	3,000.00
HUNTERS SMALL ENGINE	2,990.65
CAROLINA INTERNATIONAL TR	2,985.61
ETHRIDGE SAW SHOP	2,985.00
REWIND SPECIALTIES INC	2,978.91
BIOSYSTEMS INC	2,978.54
HILTI INC	2,974.88
FLEETMASTER	2,971.30
CONSOLIDATED PIPE & SUPPLY	2,968.00
CAMCOR INC	2,963.40
LAURENS COUNTY TRANSFER	2,951.67
ALLEN & WEBB	2,950.78
R L CULLER REFRIGERATION	2,947.13
CEMEX	2,928.16
CREECH AUTO ELECTRIC	2,927.88
CAROLINA POWER EQ INC	2,923.39
NIXON POWER SERVICES CO	2,916.42
MITY-LITE INC	2,911.12
AAA CAROLINAS	2,901.27
HERALD OFFICE SYSTEMS CAROLINA AUTO TRIM	2,899.79
	2,890.65
AUTO GLASS WORKS INC	2,885.29
CHARLESTON RIGGING & MARI HD SUPPLY WATERWORKS LTD	2,881.88
STANLEYS HEATING & AIR &	2,875.09
FRIEDRICH AIR CONDITIONING CO	2,870.38
FRIEDRICH AIR CONDITIONING CO	2,864.40

VENDOR	RECEIPT TOTAL
JONES FORD INC	2,861.42
PAUL W CANN DBA CANNS LAW	2,860.02
CAROLINA HOSE & HYDRAULIC	2,859.36
ALLIED WASTE SERVICES	2,858.50
CAYCE COMPANY INC	2,854.69
SIMONS WELDING & FABRICAT	2,854.00
REPLAY SYSTEMS INC	2,853.85
FAIRFIELD MOTOR PARTS INC	2,849.23
DANE R ISMART	2,839.52
AIS LLC	2,830.29
COKER BUSINESS SYSTEMS	2,826.52
LUBE INDUSTRIES INC	2,820.17
GEORGE W TURNER DBA TURNE	2,808.00
NATIONAL WELDERS SUPPLY C	2,802.69
CHARLES RIDGEWAY DBA RIDG	2,800.00
FARM EQUIPMENT CO INC	2,792.21
SHULER FARM EQUIPMENT SERVICE	2,790.00
TRANSOFT SOLUTIONS INC	2,790.00
PRINCE OIL COMPANY INC	2,786.57
CORRECTIONS OFFICE	2,767.49
CORPORATE STAFFING INC FRANKLIN TREE SERVICE LLC	2,757.69
PALMETTO GLASS INC	2,750.00 2,744.90
THORNLEYS SERVICE INC	2,744.90
KEY CHEMICALS INC	2,733.33
PLATTS HEATING AND AIR CO	2,729.64
HEAVY DUTY SAVANNAH INC	2,721.26
MARK W HARRELSON DBA MARKS PAINT &	2,717.99
EAVES OIL CO	2,708.12
CAPITOL IMPACT LLC	2,700.00
OSWALD WHOLESALE LUMBER INC	2,691.87
CARROLLS LOCK & KEY	2,689.15
SAN-GLO AUTO GLASS COMPAN	2,688.28
NAPA AUTO PARTS	2,686.43
T&T TRACTOR CO INC	2,669.96
TERMINIX SERVICES INC	2,656.50
UZ ENGINEERED PRODUCTS	2,656.15
TREES R US	2,650.00
LIZARDTECH	2,648.94
TYPEWRITER EXCHANGE	2,648.74
CUMMINGS OIL COMPANY INC	2,643.50
HOBGOOD ELECTRIC & MACHINERY CO INC	2,638.50
INTERSTATE BATTERY SYSTEM	2,617.45
STILL-WALTER TOOL & MFG CO	2,613.00
UNIFIRST CORPORATION	2,611.79
FRANKLIN D SERVICES INC	2,600.39
RYANS JANITORIAL LAKESIDE K-9 INC	2,600.00
SAMS HOME CENTER INC	2,597.16 2,588.23
VAN LOTT INC	2,585.16
VAINLOTTINO	2,303.10

VENDOR	RECEIPT TOTAL
DAVIS SEPTIC TANK SERVICE	2,581.25
SUNBELT RENTALS INC	2,578.71
PALMETTO SUPPLIERS INC	2,577.25
NEXTEL COMMUNICATIONS	2,575.88
KEARNS BUSINESS SOLUTIONS	2,573.53
RAI	2,571.66
CARQUEST A/P OF LEXINGTON	2,562.95
MILLER PLUMBING & ELECTRIC	2,562.17
NATIONAL WELDERS SUPPLY CO	2,561.41
BENJAMIN TODD GIVENS DBA	2,558.40
VIZIBLE CHANGEZ COLLISION	2,557.78
REFRIGERATION SERVICE CO	2,554.71
ROWLAND RADIATOR	2,551.95
EMERY TREE SERVICE	2,540.00
R & E SERVICES LLC	2,537.00
NAPA AUTO PARTS	2,535.12
MR LUBE INC	2,526.99
APPLIED WEIGHT TECHNOLOGY INC	2,520.00
WILSON FORD TRACTOR & EQU	2,513.56
SUPPLY SERVICE CO INC	2,501.95
GREENVLLE STERLING TRUCK	2,501.34
CJ'S LAWN SERVICE LLC	2,500.00
BOBBY BLACKWELL DBA BOBBY BLACKWELL	2,500.00
BERNARD RIVERS DBA BERNAR	2,500.00
DAVE WINN	2,500.00
DAVID E KOON MD	2,500.00
AAMCO TRANSMISSIONS	2,500.00
BROTHERS TREE CO INC	2,500.00
HUTCH-N-SON CONSTRUCTION	2,500.00
TK CLEARING & LAWN SERVICE	2,500.00
HALL SIGNS INC	2,499.02
HERTZ EQUIPMENT RENTAL CO	2,497.59
APPLIED VIDEO SYSTEMS	2,491.14
THOMAS GROOME DBA THOMAS	2,490.00
JOHN R PITTMAN SR DBA PITTMAN TREE	2,485.00
HELM INCORPORATED	2,482.43
INDCON INC	2,481.00
LEASIDE DEF FENCING	2,480.10
PEE DEE FENCING	2,480.00
GENERAL SUPPLY COMPANY INC	2,477.18
SANDY RUN MECHANICAL INC CAROLINA CRAWLER EQUIPMEN	2,470.00 2,469.50
SATTERFIELD CONSTRUCTION CO 017710	2,469.50 2,455.20
ELISA H HEDGPATH DBA THOM	2,450.00
LANDSCAPING & MOWER INC	2,450.00
MANER BUILDERS SUPPLY CO	2,442.00
RANDY L REDMOND DBA RANDY	2,441.67
LAKESIDE REFRIGERATION	2,435.76
TYLERS SANITATION INC	2,431.40
NALLEY EQUIPMENT INSTALLATION INC	2,426.36
W.LLLT EGOT MEITT INOTALE/THORTING	2,720.00

VENDOR	RECEIPT TOTAL
METRAC	2,421.37
NAZDAR ATLANTA	2,420.85
SCOTT A HAJEK DBA SCOTT H	2,420.00
MCLEES GARAGE INC	2,417.13
HANSEN PALLET COMPANY	2,410.10
ROBERTS TRUCK CENTER INC	2,404.05
INDEPENDENT BODY & MUFFLE	2,400.35
SCRUGGS EQUIPMENT COMPANY INC	2,400.34
MIKE RITCHIE	2,400.00
DENISE L FERGUSON DBA DEP	2,400.00
SEASES TREE SERV	2,400.00
GWIN TREE SERVICE	2,400.00
INTERSTATE HIGHWAY SIGN CO	2,394.00
JIMMY SMITH & SONS GARAGE	2,382.54
MIKES SPECIALTIES INC	2,375.00
RIGGING TRAINING CONSULTA	2,375.00
DARRELL SMITH DBA DLS SEAL COATING	2,364.80
KEITH DIXON DBA BEST WAY	2,358.00
FLEETCARE COMMERCIAL TRUC	2,356.74
JOE SINGLETON CO INC	2,350.00
DERRICK PLUMBING INC	2,340.00
THE TROPHY & AWARDS CENTER	2,321.40
HORRY COUNTY SOLID WASTE	2,319.81
LEXINGTON RADIATOR & A/C	2,318.62
CUMMINS ATLANTIC LLC	2,318.11
ROTO-ROOTER	2,311.86
CLARENDON AUTO PARTS INC	2,304.66
C E TAYLOR	2,300.00
HERNDON CHEVROLET INC	2,283.87
NAPA AUTO PARTS-NEWBERRY	2,274.97
EVANS STEEL SERVICE INC	2,266.77
SCURRY MECHANICAL	2,261.20
PALMETTO PROTECTION SYSTE RIDGEWAY SANITATION	2,251.19
	2,250.00
CENTRAL HEATING & AC SER NTX INC	2,247.55
R&D MACHINE OF MARLBORO C	2,242.45 2,237.12
BURNS AUTO PARTS INC	2,237.12
DRAKEFORD UPHOLSTERY	2,233.00
EDISTO BUTANE GAS CO INC	2,229.31
SERVICE PRINTING COMPANY INC	2,229.18
COKER OIL INC	2,228.90
TIMOTHY L MULLEN	2,226.31
O'REILLY AUTO PARTS	2,226.00
JOHN STEPHENSON DBA STEPHENSON ELEC	2,225.50
CUSTOM WELDING & FABRICAT	2,221.16
D & D CUSTOM PAINT & FABR	2,220.80
VALVOLINE INSTANT OIL CHA	2,212.69
ED PERRYS	2,211.22
FERREE TRAILER	2,208.47
	,

VENDOR	RECEIPT TOTAL
MASTON C DRIGGERS DBA MC	2,200.00
CAROLINA AUTO SERVICES &	2,199.73
SUNBELT RENTALS INC	2,199.07
GCR TIRE	2,198.14
A3 COMMUNICATIONS INC	2,196.90
TRANSPO ELECTRIC CO	2,196.46
BERKELEY PROPANE COMPANY	2,191.32
UNITED RENTALS INC	2,189.64
MAC PAPERS INC	2,187.47
FORDS REDI MIX CONCRETE C RENTAL SERVICE CORP	2,183.25
GEORGETOWN MILL SUPPLIES	2,182.34 2,175.00
WARREN FASTENINGS SOUTH I	2,169.30
THOMAS SUPPLY COMPANY INC	2,165.71
WENTWORTH PRINTING CORPORATION	2,165.58
ASHLAND DISTRIBUTION CO	2,162.39
SOUTHERN STATES CO-OP INC	2,162.06
C W DEGLER SEPTIC TANK &	2,160.00
LOW COUNTRY AUTO COLLISIO	2,154.25
JOHN J CANNON DBA JC'S TR	2,150.23
ASSURANCE WATERPROOFING CO INC	2,150.00
ALPHA MANUFACTURING INC	2,150.00
BARNWELL SAFETY EQUIP COM	2,148.84
STEGALLS TRANSMISSION SPE	2,143.43
PEE DEE ENVIRONMENTAL SER	2,135.00
FRAME WAREHOUSE	2,133.25
EASLEY CHEVROLET-CADILLAC	2,132.83
NEFF RENTAL	2,129.79
WATSON ELECTRICAL CONSTRUCTION LLC	2,122.71
SPARROW AND KENNEDY INC	2,115.54
EVERGREEN LANDSCAPING LLC	2,115.00
STUCKEY BROTHERS FARM SUPPLY	2,110.50
C-PLEX INC	2,105.16
LEARS WELDING FABRICATING	2,100.00
HUTTO TRANSMISSION INC SPRING SERVICE & ALIGN CO	2,099.45 2,092.30
SC CHAMBER OF COMMERCE	2,092.30
PIEDMONT GLASS & MIRROR I	2,089.17
ONEAL SEED COMPANY	2,088.19
TERMINIX SERVICES INC	2,088.00
UNISOURCE	2,081.91
THE OUTBOARD SHOP INC	2,076.36
SOUTHLAND SANITATION INC	2,074.18
IRON AGE CORP	2,068.50
ORANGEBURG BUSINESS MACHINES	2,067.00
HYMAN PAPER COMPANY INC	2,061.36
BOGGS TRACTOR COMPANY INC	2,061.20
LEON M LASSITER DBA L M L	2,060.00
SUBURBAN PROPANE	2,051.16
JAMES Q THOMAS DBA LITTLE RICKS WEL	2,045.00

VENDOR	RECEIPT TOTAL
BLANTONS GARAGE INC	2,044.41
SANDERS BROS INC	2,043.51
WAYTEK INC	2,042.39
G&K SERVICES	2,035.13
R C JACOBS INC	2,030.21
SOUTHEASTERN ROAD TREATMENT	2,025.00
C & H ENTERPRISES INC	2,024.00
FASTENAL COMPANY	2,023.69
ENTERPRISE GROUP	2,022.90
CARQUEST OF WALTERBORO	2,021.23
TODDCO DISTRIBUTORS LLC	2,018.24
CUDD PLUMBING LLC	2,011.18
NORTHEAST WORKWEAR LLC	2,002.25
CEDAR CREEK AUTOMOTIVE	2,000.35
VAISALA INC	2,000.00
AB TREE TERMINIX SERVICES INC	2,000.00 1,997.64
BUSINESS CARDS TOMORROW	1,997.04
W W GRAINGER INC	1,990.89
COMMERCIAL FLOORING SOLUTIONS LLC	1,990.31
HOLMS INC	1,990.10
CRANE INSPECTION & CERTIFICATION_BU	1,985.00
RICHBOURGS RENTALS	1,983.02
MARTIN W FORD JR DBA FORD	1,983.00
WEBSTERS GARAGE	1,980.77
NOEL MOORE DBA PRO CLEAN	1,975.00
SHAW LUMBER COMPANY INC	1,969.33
GENERATOR SERVICES INC	1,967.53
QUALITY DOOR SERVICE	1,964.77
HERALD OFFICE SUPPLY INC	1,954.93
HENRYS BODY SHOP	1,953.17
INDUSTRIAL TRACTOR CO INC	1,952.00
DANNYS COLLISION REPAIR CTR INC	1,951.92
OSTEEN FUEL OIL	1,947.75
CARSONS NUT-BOLT & TOOL C	1,941.58
HANCOCK & SONS INC	1,941.23
FRANKS DISCOUNT TIRE	1,939.56
KOORSEN PROTECTION SERVIC LAKE CITY FORD TRACTOR INC	1,936.49
ENVIRONMENTAL LABORATORIE	1,930.00 1,930.00
ROOFS TRANSMISSION	1,919.40
BRADLEY POPE DBA ANSON RADIATOR SER	1,913.70
STILES HEATING & COOLING	1,911.00
DIXIE LP GAS INC	1,903.36
BAUGHMAN ENTERPRISES	1,900.00
HERCULES CLEANING SERVICE	1,900.00
DIPPLE PLUMBING INC	1,899.58
ABC SUPPLY CO INC	1,893.51
FOURMAN'S REPAIR SHOP INC	1,892.26
SHEPPARDS SPRINGS & PARTS	1,891.92

VENDOR	RECEIPT TOTAL
GARDEN CITY HEATING & COO	1,884.92
MILLER BROS GIANT TIRE SERVICE INC	1,882.00
SECURITY FENCE CO	1,877.84
HARTSVILLE OUTDOOR EQUIPM NEIL PARTS REBUILDERS INC	1,870.55 1,865.41
GISBON & QUATTLEBAUMS TRUCK REPAIR	1,865.00
ANDERSON FIRE & SAFETY EQ	1,863.50
KUNKLE OIL COMPANY INC	1,861.89
CAROLINAS BRANCH AGC	1,861.36
SUPERIOR AUTOMOTIVE INC	1,856.36
BENNETTS LANDFILL INC	1,855.80
CALHOUN TRADING COMPANY I	1,855.00
SHEFFIELD OIL COMPANY INC	1,853.77
THOMAS MOORE DBA MOORE TOP SHOP	1,852.50
ROBERT RAY JACKSON DBA RO	1,850.00
CAROLINA HIGHWAY SERVICES INC	1,849.32
GERALD COVINGTON DBA BENN	1,847.83
SOUTHERN EXPRESS MECHANIC	1,833.51
WOODRUFF NEWS	1,829.00
DC SHULER CO INC	1,825.00
HAMER DOOR AND PARTITIONS	1,823.34
BETTY D FLEMING DBA FLEMI	1,822.67
NEFF RENTAL	1,819.80
EVANS GLASS & MIRROR	1,814.32
MILLER BROS GIANT TIRE SE	1,813.14
CRAIG RINEHART DBA ASTRO	1,812.39
WILLIAM H ROBERTS DBA ROB	1,811.99
K & K ELECTRICAL SERVICES	1,806.93
KING CADILLAC-OLDSMOBILE- NATIONAL WELDERS SUPPLY C	1,804.90 1,804.70
INTERSTATE PRODUCTS INC	1,803.32
MARY J MAXWELL	1,800.00
COASTAL TRANSMISSION SERV	1,798.66
STATE INDUSTIRAL PRODUCTS	1,797.15
COLSON PAINT & BODY SHOP	1,797.00
CIBOLO SPRAYERS INC	1,793.05
DUNCAN PARNELL INC	1,789.51
GRAND RENTAL STATION	1,788.26
H&H MANUFACTURING COMPANY	1,785.53
GENERAL SERVICES DIVISION	1,785.44
BRUNSON AUTOMOBILE INC	1,784.46
PTS INC	1,780.00
NORTHEAST TROPHIES & AWARDS	1,776.56
NATIONAL WELDERS SUPPLY CO	1,768.54
CAROLINA POWER CONSULTANT INC	1,765.00
CENTRAL MINE EQUIPMENT CO	1,763.61
DAN BURRISS UPHOLSTERY	1,763.00
JOHN M WARREN INC	1,759.31
CARAWAY FIRE & SAFETY COR	1,756.80
SOUTHERN CRANE	1,755.00

VENDOR	RECEIPT TOTAL
LIFT ONE	1,753.13
JERRY MURPHY DBA JERRY &	1,750.00
TERMINIX SERVICES INC	1,749.66
JOSEPH H WILSON DBA WILSO	1,749.00
SQUEAKYS TOWING SERVICE	1,745.00
NEOPOST INC	1,742.00
OVERHEAD DOOR CO OF CHARL	1,741.55
WINSLOW G MELLIS DBA G'N' TUCKER OIL INC	1,734.10
HUMPHRIES HEATING & AIR L	1,732.94 1,725.00
DECKER CAR WASH INC	1,719.80
EARTH CARE PRODUCTS INC	1,715.42
GB SHOES LLC	1,714.74
JOHNSON FIRE & SAFETY SYSTEMS	1,705.20
XEROX CORP	1,704.98
HYDRAULIC RECYCLING SERVI	1,703.93
SUNBELT RENTALS INC	1,701.30
MIXSON OIL COMPANY INC	1,700.40
STROBEL TIRE COMPANY	1,698.93
HUB FORD LINCOLN MECURY I	1,698.42
JAMES R STONE DBA STONES	1,696.48
SC OCCUPATIONAL SAFETY CO	1,695.00
SHEALY ELECTRICAL WHOLESALERS INC	1,689.07
CITY OF LAURENS	1,688.96
JOHN EVANS MFG CO	1,688.43
INDEPENDENT WATERWORKS SUPPLY INC	1,686.04
BYERS TIRE SERVICE INC	1,684.10
KELLY B GRIER DBA ALL AMERICAN QUAL	1,684.00
ADAMS TRANSMISSIONS PLUS	1,681.50
TUCKER OIL INC	1,680.08
LARRYS BODY SHOP JAMES BERLEY DBA JIMBOS B	1,672.34 1,672.03
BUTLER IMPLEMENT CO INC	1,672.03
HARRY O'NEAL FUDGE JR DBA FUDGE FEN	1,664.37
REARDONS GARAGE INC	1,664.33
VWR SCIENTIFIC PRODUCTS C	1,663.58
PORT CITY PAPER COMPANY	1,660.59
KAISER ENTERPRISES INC	1,660.00
COOKSON DOOR SALES OF SC	1,660.00
LEXINGTON VOCATIONAL REHABILITATION	1,657.80
CORRUGATED CONTAINERS	1,656.91
INDUSTRIAL MACHINE & HYDRAULICS INC	1,655.29
MST CONCRETE PRODUCTS INC	1,653.97
CRANE CHEVROLET-OLDSMOBIL	1,650.28
RANDY BAILEY DBA TREES ARE US	1,650.00
DAVID E CAMPBELL	1,650.00
SPARTAN FILTERING SYSTEM	1,647.59
BRYCE PLUMBING COMPANY	1,641.75
SANTEE ELECTRIC SUPPLY CO	1,638.35
ALL PRO AUTO PARTS	1,636.18

VENDOR	RECEIPT TOTAL
MOUNTAINEER AUTOMOTIVE & PAINT INC	1,632.78
G&K SERVICES	1,630.79
DERRICK SERVICE CENTER IN	1,630.00
AB&R TROPHY CO	1,629.96
LANDAUER INC	1,626.54
LE BLEU OF MYRTLE BEACH	1,622.14
J H SEALS & SONS INC	1,619.13
BOBBY JONES FORD INC	1,601.21
THOMAS LOVETT DBA LOVETTS WELL PUMP	1,600.00
JERRY ANDERSON	1,600.00
MITCHELL REPAIR INFORMATION COMPANY	1,596.44
MACUCH STEEL PRODUCTS INC OREILLY AUTOMOTIVE INC	1,592.33 1,590.56
NEAL DENNIS DBA PROFESSIONAL HEATIN	1,584.67
SEAWELLS FOOD CATERERS INC	1,584.02
CONSOLIDATED TIRES INC_& AUTO SERVI	1,583.29
ALTMAN SALES & SERRVICE	1,582.50
TRI-COUNTY SOLID WASTE AU	1,581.46
A & A FIRE PROTECTION	1,578.24
THE AUTO SHOP	1,574.36
C&D REPAIRS	1,573.68
TRIANGLE GAS	1,572.81
CHARLES TOWING SERVICE	1,569.00
XEROX CAPITAL SERVICES LL	1,566.70
CAROLINA SUPPLYHOUSE INC	1,564.12
SOUTHEASTERN STEEL COMPANY	1,551.12
GOWAN-JOHNSON TRAFFIC PRO	1,544.50
CATOES PLUMBING HEATING &	1,542.40
JEFF SNIPES DBA BEARS PAINT & BODY	1,542.00
FENNELL CONTAINER COMPANY	1,540.65
EBERLE DESIGN INC	1,540.00
PETERS PONTIAC BUICK GMC	1,537.68
SPARROW AND KENNEDY INC	1,536.92
CROSS APPLICATION EQUIPMENT CO LLC	1,531.30
US 21 TRUCK & AUTO SALES	1,529.58
AUSTINS AUTO SERVICE LAWRENCE R WISE DBA WISE WELDING SE	1,527.41
BOBBYS DIESEL INJECTION S	1,525.00
LEON E PILOT III DBA PILO	1,524.97 1,519.00
WESTBURYS ACE HARDWARE	1,515.70
GLOBAL ENVIRONMENTAL ASSU	1,506.25
IMPACT RECOVERY SYSTEMS INC	1,505.18
SONNYS AUTO PARTS	1,504.21
TABERNACLE TRANSMISSION LLC	1,500.00
TRAFFIC DATA CONNECTION I	1,500.00
HARRY EVANS DBA EVANS TREE SERVICE	1,500.00
STACEY CAMPBELL DBA CAMPB	1,500.00
LUDWIG CRANE SERVICE INC	1,500.00
WALTER R HURELL	1,500.00
BS GREENHOUSE	1,500.00

DEGLER WASTE SERVICES INC 1,500.00 RIVERS PLUMBING & ELECTRIC 1,500.00 HORRY ELECTRIC COOP INC 1,493.55 OCONEE AUTO PARTS OF WALH 1,490.81 PIONEER MACHINERY INC 1,490.36 SHEPPARDS TRUCK REBUILDER 1,486.21 WILLIAM H GOODE DBA CCS C 1,475.00 MULLINS TRUCK & TRACTOR COMPANY INC 1,471.23 FEDEX KINKOS OFFICE & PRI 1,460.31 PIONEER FARM EQUIPMENT INC 1,460.11 PROFESSIONAL PEST CONTROL 1,460.00 CAMDEN FIRE EXTINGUISHER 1,453.26
HORRY ELECTRIC COOP INC 1,493.55 OCONEE AUTO PARTS OF WALH 1,490.81 PIONEER MACHINERY INC 1,490.36 SHEPPARDS TRUCK REBUILDER 1,486.21 WILLIAM H GOODE DBA CCS C 1,475.00 MULLINS TRUCK & TRACTOR COMPANY INC 1,471.23 FEDEX KINKOS OFFICE & PRI 1,460.31 PIONEER FARM EQUIPMENT INC 1,460.11 PROFESSIONAL PEST CONTROL 1,460.00 CAMDEN FIRE EXTINGUISHER 1,453.26
OCONEE AUTO PARTS OF WALH PIONEER MACHINERY INC SHEPPARDS TRUCK REBUILDER VILLIAM H GOODE DBA CCS C MULLINS TRUCK & TRACTOR COMPANY INC FEDEX KINKOS OFFICE & PRI PIONEER FARM EQUIPMENT INC PROFESSIONAL PEST CONTROL CAMDEN FIRE EXTINGUISHER 1,490.81 1,490.36 1,471.23 1,475.00 1,471.23 1,460.31 1,460.31 1,460.31 1,460.31 1,460.31
PIONEER MACHINERY INC SHEPPARDS TRUCK REBUILDER 1,486.21 WILLIAM H GOODE DBA CCS C MULLINS TRUCK & TRACTOR COMPANY INC FEDEX KINKOS OFFICE & PRI PIONEER FARM EQUIPMENT INC 1,460.31 PROFESSIONAL PEST CONTROL CAMDEN FIRE EXTINGUISHER 1,453.26
SHEPPARDS TRUCK REBUILDER WILLIAM H GOODE DBA CCS C MULLINS TRUCK & TRACTOR COMPANY INC FEDEX KINKOS OFFICE & PRI PIONEER FARM EQUIPMENT INC PROFESSIONAL PEST CONTROL CAMDEN FIRE EXTINGUISHER 1,486.21 1,475.00 1,471.23 1,460.31 1,460.11 1,460.11 1,460.00 1,460.00
WILLIAM H GOODE DBA CCS C 1,475.00 MULLINS TRUCK & TRACTOR COMPANY INC 1,471.23 FEDEX KINKOS OFFICE & PRI 1,460.31 PIONEER FARM EQUIPMENT INC 1,460.11 PROFESSIONAL PEST CONTROL 1,460.00 CAMDEN FIRE EXTINGUISHER 1,453.26
MULLINS TRUCK & TRACTOR COMPANY INC FEDEX KINKOS OFFICE & PRI PIONEER FARM EQUIPMENT INC PROFESSIONAL PEST CONTROL CAMDEN FIRE EXTINGUISHER 1,471.23 1,460.31 1,460.01 1,460.00 1,453.26
FEDEX KINKOS OFFICE & PRI 1,460.31 PIONEER FARM EQUIPMENT INC 1,460.11 PROFESSIONAL PEST CONTROL 1,460.00 CAMDEN FIRE EXTINGUISHER 1,453.26
PIONEER FARM EQUIPMENT INC 1,460.11 PROFESSIONAL PEST CONTROL 1,460.00 CAMDEN FIRE EXTINGUISHER 1,453.26
PROFESSIONAL PEST CONTROL 1,460.00 CAMDEN FIRE EXTINGUISHER 1,453.26
CAMDEN FIRE EXTINGUISHER 1,453.26
,
NODTH AMEDICAN DATTEDY COMPANY
NORTH AMERICAN BATTERY COMPANY 1,452.33 INDUSTRIAL TRAINING SERVICES 1.452.00
INDUSTRIAL TRAINING SERVICES 1,452.00 FRANKLIN TREE SERVICE 1,450.00
ALTEC INDUSTRIES INC 1,448.77
ASHLAND DISTRIBUTION CO 1,444.99
ACHIEVEMENT PRODUCTS INC 1,440.00
COLLINS SEPTIC TANK SERVI 1,440.00
JIFFY LUBE 1,435.63
COLUMBIA FIRE AND SAFETY 1,433.60
DAVID COLSONS TOWING & RE 1,427.45
VIRTUAL IMAGE TECHNOLOGY 1,426.03
STEVE ELECTRIC 1,425.00
CAROLINA TRACTOR 1,424.00
STRUCTURAL MATERIALS INC 1,421.99
BENT WILLYS INC 1,421.35
BUMPER TO BUMPER 1,420.61
JOHNSONS AUTOMATIC TRANSMISSION SER 1,420.00
COLES SHEET METAL 1,415.84
COTTMAN TRANSMISSION LLC 1,413.30
ACKERMAN LANDSCAPE & IRRI 1,407.95
H-B INSTRUMENT COMPANY 1,406.25
NEWSOME AUTOMOTIVE 1,403.42
SINCERELY YOURS INC 1,401.79
K & D MASONRY & CONCRETE LLC 1,400.00 ABC AWNING & VENETIAN BLI 1,400.00
ABC AWNING & VENETIAN BLI 1,400.00 MAJOR BUSINESS MACHINES INC 1,400.00
CROSBYS MACHINE SHOP INC 1,400.00
CAROLINA OFFICE SYSTEMS 1,399.47
GREGORY TERMITE & PEST CO 1,396.00
OSWALD PROPELLER COMPANY 1,395.06
MECO OF SAVANNAH INC 1,393.10
PALMETTO CAR WASH LLC 1,379.00
CAROLINA TIME EQUIPMENT CO INC 1,377.93
HENRY MILLER OD 1,375.00
BILLS LOK & KEE INC 1,371.62
XPECT FIRST AID 1,368.77
WORSHAM SPRINKLER CO INC 1,365.00
SPECIALTY FIRE PROTECTION LLC 1,365.00

VENDOR	RECEIPT TOTAL
CORBETTS RADIATOR SHOP	1,364.66
SMITH SHEALY STEEL SERVICE	1,364.22
CHARLESTON AUTO GLASS	1,362.86
BLACKS TIRE SERVICE INC	1,358.86
NEELY WHOLESALE SUPPLY IN	1,358.28
WOODS & WATER OUTDOOR SUP	1,352.56
ECHOLS OIL COMPANY INC	1,346.23
SPARTAN HYDRAULIC INC ADT SECURITY SERVICES INC	1,345.65
F & M E CONSULTANTS	1,338.81 1,325.00
FRALEY & QUATTLEBAUM REFR	1,320.11
MCLAUGHLIN FORD MOTOR INC	1,314.92
JOHN C HILL DBA HILLS WRE	1,310.00
TAYLOR PUMP & LIFT INC	1,305.50
GARY RUSS CHEVROLET INC	1,304.73
EDMAC COMPRESSOR CO	1,304.00
LEES S BODY SHOP LLC	1,300.00
GREGORY TERMITE AND PEST	1,293.75
THE BURKE COMPANY INC	1,290.44
NATIONSRENT USA	1,282.89
GREENWOOD COUNTY TREASURE	1,275.85
HACQUARD & COMPTON INDUSTRIAL MAINT	1,275.00
SOUTHERN GREEN LANDSCAPE	1,275.00
EDWARDS REFRIGERATION INC	1,275.00
CAROLINA MAILING SERVICE	1,270.33
PHOTO RESEARCH INC	1,270.00
STEPHEN R WOLFORD DBA S &	1,260.60
BENNETT BOLT WORKS INC	1,260.00
TISON MOTOR CO INC	1,259.21
DISASTER RESTORATIONS INC	1,256.73
ESTRIDGE BROTHERS VINYL SIDING JEFFREY HAMPTON HEATH DBA	1,256.14
SOUTHERN TREE SVCS OF BEA	1,250.00 1,250.00
RENTAL CENTER INC	1,249.17
SMITH BACKHOE & CONSTRUCTION	1,249.00
CLEAN CUT LAWN MAINTENANC	1,248.00
PERFORMANCE AUTOMOTIVE OF	1,247.14
JERRY W DRIGGERS DBA FRIE	1,245.00
SMITH CHEVROLET PONTIAC C	1,244.72
DUTTON REFRIGERATION INC	1,243.35
GUESS FARM EQUIPMENT COMPANY INC	1,236.17
EHH SUPPLY LLC	1,228.51
JOSE CONTRAS DBA CONTRAS	1,225.00
NAPA AUTO PARTS	1,223.46
CHROMATE INDUSTRIAL CORP	1,216.54
HENNA CHEVROLET OLDS LLC	1,211.97
AVATAR INC	1,211.00
JAMAR TECHNOLOGIES INC	1,210.58
SMITHS "66" WRECKER SERVI	1,210.00
LYNN COOPER INC	1,209.89

VENDOR	RECEIPT TOTAL
WILSON BROS SAND CO INC ATLANTIC DIESEL SYSTEMS I SUBURBAN PROPANE GAS TERRY HOLMES DBA HANDS ON CAR WASH UNIVERSITY OF MARYLAND BABCOCK INDUSTRIAL MEDICAL WALK SYSTEMS INC BICSI PRECISION PETROLEUM EQUIPMENT CO IN F T ZEMAN ELECTRIC & REFR RHINO LININGS OF FLORENCE LEES LAWNMOWER GREENWOOD COUNTY LANDFILL FLEET PRIDE DISCOUNT AUTO CENTER L G TODD DBA L G TODDS AU SOUTHLAND SANITATION INC CAROLINA SAND INC SPECIALTY TIRES OF AMERIC CUSTOM TRANSMISSIONS FENNELL CONTAINER COMPANY LOCK TECH CHARLES L SHULER DBA LOW GRANT COMPANY PITTS STEEL & WELDING INC REED SYSTEMS LTD ROGER SHIFLETT FORD INC VALLEY SPRINGS WATERS COF CHESTER RENTAL UNIFORM DRIGGERS SMALL ENGINE INC ATHENS TECHNICAL SPECIALI NFPA CAROLINA JACK & LIFT INC CROMERS AUTO TRIM SHOP IN BATTLE LP GAS COMPANY INC	1,207.50 1,202.39 1,200.00 1,200.00 1,200.00 1,200.00 1,200.00 1,200.00 1,189.21 1,188.48 1,179.20 1,177.80 1,175.78 1,174.32 1,174.28 1,173.75 1,173.00 1,171.51 1,169.40 1,167.83 1,162.93 1,161.41 1,160.17 1,158.57 1,150.53 1,146.29 1,145.16 1,141.68 1,139.70 1,139.12 1,139.00 1,137.50 1,137.03 1,134.20 1,133.21
REED SYSTEMS LTD ROGER SHIFLETT FORD INC VALLEY SPRINGS WATERS COF CHESTER RENTAL UNIFORM DRIGGERS SMALL ENGINE INC ATHENS TECHNICAL SPECIALI NFPA CAROLINA JACK & LIFT INC CROMERS AUTO TRIM SHOP IN BATTLE LP GAS COMPANY INC JACKS DISCOUNT SHOES DILLON TRACTOR & IMPLEMEN	1,146.29 1,145.16 1,141.68 1,139.70 1,139.12 1,139.00 1,137.50 1,137.03 1,134.20 1,133.21 1,130.00 1,125.21
MARK HIPPS GARAGE & WRECK CJS MACHINING INC DAVID J SUTTON DBA DS UPH JIFFY LUBE #1376 GARY FLORINE DBA FLORINES ELVIN WRIGHT SR DBA WRIGH SASE COMPANY INC NAPA AUTO PARTS-LAURENS EDDIE SMITH & SONS PAVING INC READY MIXED CONCRETE HARLEYS AUTO PARTS INC FIRMIN FORD INC MILLICARE	1,125.00 1,123.25 1,120.00 1,115.24 1,107.51 1,104.45 1,102.33 1,101.07 1,100.00 1,096.57 1,095.55 1,093.11 1,092.38

VENDOR	RECEIPT TOTAL
ORANGEBURG COUNTY	1,090.37
HOLLEY HEATING & AIR COND	1,088.00
MCKENZIES PARTS & EQUIPME	1,087.03
SAFECO INC	1,086.51
DENNIS COATS DBA DENNIS BODY SHOP	1,083.75
SOUTHEAST FARM EQUIPMENT	1,083.49
WILSON REFRIGERATION SERVICE	1,066.83
CHENNERY'S AUTO ELECTRIC	1,066.80
WASTE MANAGEMENT OF ORANG	1,066.17
SANDRA PARKER DBA ROBERTS	1,064.11
CLEAN MANAGEMENT CONTAINE	1,063.45
SAINT ANDREWS NEWSSTAND	1,062.75
DARBY OIL INC	1,062.38
RIVER BEND INDUSTRIES	1,060.28
COLEMAN UPHOLSTERY	1,060.00
TRIMBLE NAVIGATION_LTD	1,060.00
AIKEN DISCOUNT TIRE	1,055.65
E-Z BORE INC	1,053.95
DOVER CYLINDER HEAD SERVI	1,053.84
SOUTHERN AIR INC	1,052.09
ROBERTS BODY SHOP	1,051.20
SUNSHINE TREE SERVICE	1,050.00
PRO LATERAL LLC	1,045.00
HUTTO REFRIGERATION SALES	1,041.00
MCCORMICK OIL CO	1,040.77
GEIGER COMPANY	1,040.08
JANPAK GREENVILLE PAPER	1,038.60
MIDLAND CLARKLIFT INC	1,036.55
V & V EQUIPMENT INC	1,033.93
CAROLINA EASTERN WAREHOUS	1,032.97
LIMEHOUSE & SONS CRANES INC	1,027.30
EARL W GREEN DBA GREENS B	1,026.46
TAR HEEL STERLING TRUCK CENTER INC	1,023.28
DURHAMS AUTO MACHINE SHOP	1,023.24
NAPA AUTO PARTS SQUEAKY CLEAN JANITORIAL LLC	1,022.09
LOW COUNTRY LUBE LLC	1,020.00
KENS TIRE SERVICE INC	1,019.85
O C WELCH FORD LINCOLN ME	1,016.64 1,010.51
PRICES FULL SERVICE	1,010.00
W N KIRKLAND INC	1,009.33
PIGGLY WIGGLY #12 INC	1,008.70
NATIONAL WELDERS SUPPLY C	1,007.93
FEDERAL EXPRESS CORP	1,006.48
COLUMBIA FUEL INJECTION I	1,004.85
ORKIN PEST CONTROL	1,000.00
CHARLES B COUCH DBA COUCH	1,000.00
ROBERT W LEE JR	1,000.00
SUBURBAN PROPANE GAS CO	996.23
GRESSETTE PEST CONTROL IN	995.70

VENDOR	RECEIPT TOTAL
ALLEN-ORTON LLC	992.96
AXIOM INTERNATIONAL	988.35
MIKE HORNE DBA MIKES AUTO	984.45
PENNINGTON SEED INC	983.85
SOUTHEASTERN ENERGY PARTNERS	979.08
SATCHER MOTOR COMPANY	978.85
US ALUMINUM & STEEL HWY P	975.09
MARVIN T MALPHRUS JR DBA	975.00
INDUSTRIAL TRUCK SERVICES	974.04
SOUTHERN METALWORKS INC	970.00
ADVANCED DOOR SYSTEMS INC	966.56
PALMETTO MECHANICAL SERVICES LLC	966.53
DATA IMAGING SOLUTIONS IN	966.04
BIG TS BBQ RESTURANT	966.00
HILL MANUFACTURING COMPAN	965.01
MOUNTAIN TOP MOTOR SPORTS	962.25
THREE-D METAL WORKS INC	961.80
GOODWILL INDUSTRIES OF LO	959.41
IMAGING TECHNOLOGIES SERV STATELINE CHRYSLER JEEP D	958.68
TOMS BODY SHOP INC	956.72
COASTAL SERVICE CENTER IN	956.43
DINKS BODY SHOP	950.00
LINE EQUIPMENT SALES CO I	950.00 947.10
DESIGN LAB INC	946.05
HOLIDAY INN WEST	945.00
NAPA CLOVER AUTO PARTS IN	943.91
INDUSTRIAL TRACTOR CO INC	943.55
BASS SECURITY SYSTEMS	939.38
TERMINIX SERVICES INC	938.00
NANCE TRACTOR AND IMPLEMENT INC	934.29
SHEPPARDS FRAME & ALIGNME	928.06
KIRKLANDS PIPE & IRON WOR	926.80
MID-STATE INC	926.70
JOEL D YON SR.	925.94
TERMINIX SERVICES INC	925.20
PIGGLY WIGGLY	924.25
AUTO TECH	924.22
MILLICARE COMMERCIAL CARPET CARE	922.15
TERMINAL TIRE COMPANY INC	921.34
SOUTH LUBES INC	917.24
INTERSTATE TOWING & RECOV	915.00
FAIRFIELD PEST CONTROL IN	915.00
ANDERSON REGIONAL LANDILL	913.92
VAN LOTT INC	911.91
CLINKSCALES CHEVROLET INC	911.50
BRUCE HUGHES DBA HUGHES AND COMPANY	911.22
KORRECT OPTICAL	911.00
STROBEL TIRE & OIL NO 6	910.98
PALMETTO OFFICE MACHINES	910.00

VENDOR	RECEIPT TOTAL
MECO INC OF GREENVILLE	909.44
HAZEL PLUMBING INC	906.73
WALLACE WHITE PONTIAC BUI	905.88
ADDY DODGE INC	905.74
DONALD MANIGO DBA DONALD	905.00
BARNWELL RESOURCES INC	900.87
JUD TALBERT DBA JT'S SALV	900.00
ACHELPOHL ROOFING & SHEETMETAL INC	900.00
SAFETY HOIST & CRANE	900.00
TYLER TIRE INC	899.93
GLASSPRO INCORPORATED	899.80
DODSON BROS EXTERMINATING	898.00
YONCE FORD MERCURY INC	896.75
BENTONS FEED & SEED INC	893.99
ADVANTEC GLOBAL SERVICES	890.77
TY-CO AUTO GALSS	890.40
ACTION RUBBER & GASKET CO	890.00
NET TECH LLC	889.78
PALMETTO OFFICE SUPPLY INC	886.71
A MOBILE STORAGE CO INC JOSEPH GREEN DBA JOES MOD	885.31
ROBERTS INTERNATIONAL TRUCKS	885.00
IKEX INCORPORATED	882.31 879.00
WILSON C-D-J INC	878.75
NATIONAL WELDERS SUPPLY C	878.67
M&M ENTERPRISES LLC	876.38
RHINO LININGS OF SPARTANBURG	875.00
AMERICAN FEED & SEED	873.44
THE LUMBER YARD	871.80
MR TINT INC	871.00
GODWIN PUMPS OF AMERICA INC	868.84
LE BLEU OF GREENVILLE	867.15
JIFFY LUBE #128	866.63
PRO AUTO PARTS WAREHOUSE	866.47
STATE MECHANICAL CONTRACT	865.00
DERRICK ASBESTOS REMOVAL INC	860.00
CARQUEST AUTO PARTS OF DI	858.54
AUTOMOTIVE AIR INC	857.51
JOHN K WELLS_DBA SUMMERTO	854.50
BOONE REFRIGERATION INC	853.20
EDWARD L HAYES DBA HAYES	850.00
KENNETH D COGLEY	850.00
JAMES EQUIPMENT REPAIR	850.00
JOES TOWING	850.00
WILLIAMS TIRE DISTRIBUTOR KELLY PAINT & BODY INC	842.41
RABONS ALIGNMENT & REPAIR	841.04 839.54
OVERHEAD DOOR OF COLUMBIA	839.13
SAFETY SUPPLY SOUTH INC	837.40
LAURENS COUNTY DEPT OF PU	835.64
ENORTHO COCKET DELLEGE TO LO	000.04

VENDOR	RECEIPT TOTAL
AMERICAN LIFT & PETROLEUM	835.05
BLACK & DECKER	833.98
M & M GLASS SERVICE INC	833.14
CAROLINA EQUIPMENT & SUPP	829.98
CARTHON STEVEN YARBOROUGH DBA PALME	829.07
UNIFIRST CORPORATION	826.42
VERNON L SKINNER DBA EDIS	825.00
RELIABLE ROOFING & REPAIRS	825.00
MENGER DOOR CO	825.00
KARL CRAPPS TIRE SER INC	819.34
EDWARDS MEDICAL SUPPLY IN	816.99
BRICES PLUMBING & ELECTRI	814.90
TITAN CONCRETE PUMPING LL	812.50
STOKES-CRAVEN HOLDING COR	810.84
STILLINGER'S BODY SHOP IN	810.00
SALVATORE CARONNA DBA GINT SOFTWARE	809.00
FLORENCE MECHANICAL LLC	808.80
CAROLINA BAR-B-QUE TERMINIX SERVICES INC	807.25
WILLIAM G MACHEN DBA GERA	806.00
JIM BILTON FORD INC	805.75 805.03
JONES AUTO WRECKING COMPA	804.79
RIGGERS SERVICE INC	802.49
SAFE EXTERMINATING COMPAN	801.00
THOMAS JAMES DEWAINE JR D	800.00
HOOCUM MECHANICAL CONTRAC	800.00
MSDS ONLINE	798.00
ISLAND FIRE PROTECTION	797.15
MAFFETT AUTOMOTIVE	796.52
BUSINESS & LEGAL REPORT INC	795.00
DONALD EDWARD RABON DBA RABON STUMP	795.00
HOUSE OF THREADS	793.28
MELBA ALLEN ELSEY DBA A&E MARKETING	791.36
SIGNATURE TREE SERVICE	790.60
CAROLINA FIRE EQUIPMENT	784.00
TRANSAFE INC	781.22
HUTTOS MACHINE WORKS INC	780.00
WARD & MCELVEEN REFRIGERA	776.70
TERMINIX SERVICES INC	775.00
RED WING SHOES	774.81
HERTZ EQUIPMENT RENTAL CORP	773.96
ALL SEASONS LANDSCAPE & MAINTENANCE	772.13
CLINTON NEWBERY TOOL & EQUIPMENT	767.60
DAVENPORT & WILLINGHAM IN	767.41
AMERIGAS PROPANE LP INDUSTRIAL CONTAINER SERVICE	767.22 766.00
JIFFY LUBE #1149	766.00 763.00
JERRYS PLUMBING & HEATING	763.00 761.92
SUPERIOR AUTOMOTIVE INC 1	761.85
KENS MOVING & TOWING SERVICE INC	760.00
INDIANO MINO & LOVINAO OLIVVIOL IIAO	700.00

VENDOR	RECEIPT TOTAL
CAROLINA FABRICATION & WE	757.90
WOODCREEK FARMS NURSERY LLC	757.90
CROP PRODUCTION SERVICES	756.80
LORICK OFFICE PRODUCTS IN	755.42
ROBERT M BAKER DBA BOBBY	754.65
CMS BUSINESS FORMS INC	753.91
OLIN'S HEATING & AIR COND	751.35
DEAN COOKE & CO	750.75
CLAY RIKARD	750.00
DOUG ROBINSON	750.00
THE STATE NEWSPAPER CO IN	749.08
FROEHLING & ROBERTSON INC	749.00
PREMIER TECHNOLOGY GROUP	747.26
CHARLESTON FRAME & WHEEL	746.95
PORTER PAINTS	746.76
C J COMPTON PLUMBING COMP CADCO PRODUCTS INC	744.60 743.81
SPARTANBURG RADIATOR & MU	743.81 741.97
MOORE REFRIGERATION INC	741.97
ROSS WALLCOVERING CO INC	738.79
PALMETTO OVERHEAD DOOR	737.50
LEXINGTON PRECAST CONCRETE PRODUCTS	733.00
THERMO ELECTRON	732.40
NATIONAL TANK MONITOR INC	730.00
BLACKS GENERATOR SHOP	728.68
ALLSTEEL PRODUCTS COMPANY	728.18
SHEALYS BARBQUE	727.69
BARLOWORLD HANDLING LP	727.69
ORANGEBURG FORD INC	727.27
BUSTERS GARAGE	725.00
LINE-X OF THE CAROLINAS	721.00
ROSEWOOD RADIATOR SERVICE	718.04
PEE DEE DRYWALL COMPANY	713.58
OEC PETROLEUM SYSTEMS INC	712.63
BRENDLEN ELECTRIC	712.50
INTELLIGENT ACCESS SYSTEM	710.00
SMILEYS PRESTO SHINE	709.95
CENTURY GLASS CO	708.23
LAIRD PLASTICS INC	707.34
ADT	705.21
DENNIS LEE JORDAN DBA JOR GORES TIRE SERVICE	704.20
PALMETTO PROPANE INC	703.61 701.34
IWANA G RIDGILL	701.34
EULIS E EPPS DBA TREES-R-US	700.00
GEORGE MAJOR LEVISTER DBA	700.00
BLANTONS WRECKER SERVICE	700.00
GEORGETOWN AUTO PARTS INC	697.93
THE CHARLOTTE OBSERVER	697.90
NATIONAL CRANE SERVICES I	695.00

VENDOR	RECEIPT TOTAL
MIDWAY BBQ	688.09
TOLLISONS MACHINING & WEL	685.00
TRANSAFE INC	684.30
BUCKS REFRIGERATION SERVICES	680.76
COASTAL CHEVROLET OLDSMOB	680.20
MILLERS BOOKBINDING	680.00
REIDS GROCERY STORE	675.25
DAN N INFINGER & ASSOCIAT	675.00
PHILIP CAMERON HODGE DBA CAMERONS C	675.00
CONDUSTRIAL INC	673.00
CPI COMMUNICATIONS INC	672.80
CAROL R CRASTEN	672.38
HERITAGE CHEVROLET BUICK	671.27
CENTRAL ELECTRIC AND REWI	659.00
COMPUTER SUPPLY MART INC	658.50
OWENS LAWN & GARDEN CENTE	654.90
ADT SECURITY SERVICES_INC	654.78
JODY H RHYNE DBA RHYNE LAWN CARE &	650.00
HERCULES CLEANING SERVICE	650.00
ELECTRA-START LTD INC	650.00
LE BLEU BOTTLED WATER OF	647.17
FRED R HILLER CO INC	646.24
HOLLY HILL SERVICES INC	646.00
BEST OF FRIENDS CAFE	644.00
ICR ELECTRIC	643.82
UNION COUNTY MSW LANDFILL	643.70
CHARLES L BAUGHMAN DBA K&	643.00
FIRE ALARM SYSTEM TECHNOL	641.60
B&T AUTO MACHINE INC	641.55
JOHN WILLIS JR DBA J W CO	640.00
QUALITY DOORS OF LUGOFF	640.00
STILLINGER BROTHERS BODY	637.71
RESTORATION TECH	637.48
CHARLESTON STEEL & METAL	637.00
WATERS EDGE	633.44
JANTZEN LOCK & SAFE CO IN	633.03
MIRROR IMAGE INC	632.25
CECIL E KIRKLAND DBA G&G	631.76
AARDVARK SIGNS	631.57
PALMETTO FENCE ERECTORS I	631.39
CREEKSIDE BARBEQUE INC	631.15
PORTER PAINTS	631.01
MOSELEY OUTDOOR POWER EQU	630.20
PORK 'N' MORE FAMILY RESTAURANT	630.00
FIELDS SPECIALTY CONTRACT	630.00
EQUIPMENT RENTAL & SALES	628.54
NEFF RENTAL	627.89
HAMPTON AUTO CENTER	626.17
CONTINENTAL ENGINES INC	625.32
GARLANDS TOWING	625.00

VENDOR	RECEIPT TOTAL
LOWCOUNTRY FORD-MERCURY I	624.62
FLORENCE CARPET & TILE IN	622.04
ABLE MACHINE-HYDRAULICS &	621.70
MCFARLAND LOCK & KEY	621.61
SILVER BLUFF LANDSCAPE LL	621.44
DILLON UPHOLSTERY SHOP	621.13
SIGN WAVE	620.29
MCCORMICK FENCING	620.00
TERMINIX SERVICES INC	620.00
C JENKINS TYLER DBA TYLERS ALIGNMEN	619.88
PALMETTO SAFE & LOCK	619.00
WAYNES OVERHEAD DOORS INC	618.25
ZIPPY LUBE INC	617.40
TURNERS CUSTOM AUTO GLASS	615.14
TRIUMPH AUTO GLASS	615.00
PAUL W FRANKEN DBA AMERIC	614.14
SIMPLEXGRINNELL LP	614.00
AIRREPAIR	612.38
CULLUM ELECTRIC & MECHANI	611.51
THE STATE NEWSPAPER CO INC	610.18
CORBURN R MINICK DBA MINICKS WRECKE	610.00
LUCAS ELECTRIC CO INC	609.23
PHOENIX INN INC	604.80
LOWES HOME CTRS INC	603.48
JEFFREY DEAN CHRYSLER JEE	601.69
IF ENGINEERING COMPANY INC	601.06
LEOLA M WHITE DBA MARIE W	600.00
PROFESSIONAL TIRE & RADIA	600.00
ELITE TOWING LLC	600.00
BROWNS TREE SURGEONS	600.00
DEPT OF LABOR LICENSING &	600.00
CAROLINA TRANSMISSION REP	595.36
CAROLINA GRADING	595.00
CHARLENE A HOYLE	594.00
MARTHA L BURNS HERTZ EQUIPMENT RENTAL	594.00
LANCASTER DIST CO	593.60
RADIATOR SPECIALTY COMPAN	589.61 589.39
PSD FIRE EXTINGUISHER LLC	587.40
ROSE TALBERT PAINT COMPAN	586.25
NATIONAL WELDERS SUPPLY C	584.23
PATTERSON JANITORIAL SERV	583.40
GEORGETOWN SMALL ENGINES	581.94
SOUTHERN EAGLE MFG INC	580.13
TUMBLIN AUTOMOTIVE INC	578.39
ROGERS TOP SHOP	577.80
HORACE KEVIN GROGAN DBA QUALITY STA	577.50
NATIONAL CONSTRUCTION RENTAL	576.51
WILLIAM B MARTIN DBA BILL	575.00
WAYNE BERRYS PLUMBING SER	575.00

VENDOR	RECEIPT TOTAL
EADDY BROTHERS INC	573.46
SOUTHERN BURGLAR & FIRE A	569.00
WILLIAMS DETROIT DIESEL ALLISON SE	568.56
BIG CLOCK OF BEREA	568.44
OWENS SUPPLY CO	566.23
MARTIN BROTHERS CONSTRUCTION CO INC	565.92
BEAUFORT OIL COMPANY INC	565.28
MOTOROLA INC	562.68
CHRIS PHILLIPS DBA PHILLIPS AUTOMOT	560.46
REID GAS INC	560.25
RICKS SERVICES INC	559.41
LOWRY OIL COMPANY	550.84
ACTION GLASS	550.00
JAMES ROGERS DBA AFFORDABLE STUMP G	550.00
DENNIS W ROARK DBA ROARKS BODY SHOP	550.00
JONES CHEVROLET CO INC R A WOLFE GLASS & SHOWER	546.32 546.15
PAGELAND FARM EQUIP INC	546.15 546.14
HILTONS POWER EQUIPMENT	545.13
BELL & BELL PONTIAC OLDS GMC TRUCK	541.73
BAMBERG REFRIGERATION HEA	541.00
ACTION BOLT & SUPPLY INC	540.60
WAL-MART	540.50
ARCHIES TOP SHOP INC	540.00
RICHLAND INDUSTRIAL INC	538.49
CABBAGES TIRE & SERVICE C	536.76
PIGGLY WIGGLY #78	535.42
ALSCO INC	535.28
BEAUFORT GLASS COMPANY IN	535.13
LINDE GAS LLC	534.29
GRIFFIN ELECTRIC	534.00
JIFFY LUBE #95	529.05
THREE RIVERS SOLID WASTE AUTHORITY	527.52
RONNIE CAMPBELL DBA MARINE TOWING &	525.00
LAW & MCKNIGHT MACHINE SH	525.00
BELMONT ENTERPRISES INC	525.00
VISION METALS INC	522.34
AARO RENTAL CENTER INC	521.21
TERMINIX SERVICES INC	520.00
RHINO LININGS OF THE MIDL G&K SERVICES	520.00
C&W EQUIPMENT AUCTION SAL	519.71 515.54
NAPA AUTO PARTS	515.26
CLINE MOBILE PRODUCTS II	513.93
UNIQUE TRUCK EQUIPMENT	511.41
E&L RENTALS AND HARDWARE INC	510.50
CENTURY GLASS	509.88
MONIKA C AMERSON DBA AMERSONS NURSE	508.80
CUSTOM HYDRAULICS & DESIG	508.27
GRAND STRAND TRUCK & TRAI	507.05

VENDOR	RECEIPT TOTAL
PARDEES REFRIG & AIR COND	507.00
B&T SAND CO INC	505.19
TAGS INC	504.98
CAROLINAS RECYCLING GROUP	504.44
MANN TOOL & SUPPLY	502.88
WILLIAM E GRAVLEY DBA GENES BACKFLO TURPIN TREE SERVICE INC	500.00
TERMINIX SERVICE INC	500.00 500.00
LESTERS BODY SHOP & WRECK	500.00
DOUGLAS MACHINE SHOP INC	500.00
QUALITY AUTOMOTIVE	500.00
BUDDY HAMS TREE SERVICE	500.00
TODD SURVEYS INC	500.00
TUFFY AUTO SERVICE CENTER	498.85
LUTHER ROY WISE DBA WISE	498.72
STOKES-CRAVEN CHRYSLER JE	498.11
SCHOOLDUDE.COM	497.50
WALTERBORO RENTAL & EQUIP	497.10
KANNARNEYS BARBECUE	497.00
JOHN F HUMPHRIES DBA HUMP	496.00
AUSTIN & SON WELL DRILLIN	495.00
PALMETTO OPHTHAMOLOGY ASSOCATES PA	495.00
POOSERS MUFFLER & ALIGNME	494.51
FASTSIGNS GWINNS SIDING & WINDOW CO	494.23
SHERILL C MOSELEY JR DBA	493.00 491.11
NOEL KEADLE DBA KEADLES SEPTIC TANK	488.64
SOUTHEASTERN SAFETY SUPPLIES INC	488.48
PRESTIGE BRAKE & ALIGNMEN	487.32
SUBURBAN PROPANE	487.15
MOORER PLUMBING	486.00
HARDIN SERVICES PEST CONT	485.00
JUST FILING CABINETS	484.00
SNIDER TIRE INC	482.53
MID-CAROLINA STEEL RECYCL	482.31
ABSOLUTE SECURITY OF ROCK HILL INC	481.50
MINCEYS PEST CONTROL	480.00
KEYSTONE AUTOMOTIVE	479.89
AL BILTON FORD INC	479.04
MILLSAPS PLUMBING CIF	477.48 475.66
TIMOTHY S SMITH DBA SMITH	475.00 475.00
ELECTRIC MOTOR & REPAIR I	474.91
AARO RENTAL CENTER INC	473.90
FRASIER TIRE SERVICE INC	473.29
ASPHALT ZIPPER INC	472.59
FAIN SERVICES	472.50
COLUMBIA GLASS INC	470.00
MICHAEL S JENNINGS DBA JE	468.00
LEGRANDE FENDER INC	467.90

VENDOR	RECEIPT TOTAL
JACK SCHREIER DBA WATERBR	465.95
PEEK TRAFFIC COPORATION	464.44
CORLEY PROFESSIONAL SERVI	462.31
USDA APHIS WS	461.90
THE GREENVILLE NEWS	461.02
RTC MANUFACTURING INC	459.37
INDUSTRIAL CLEANING EQUIP	459.00
BILTON PONTIAC OLDS GMC T	458.87
WATSON SMALL ENGINE	457.35
SUMTER PETROLEUM COMPANY	457.00
BURNS AUTO PARTS INC	456.53
BARNARD TIRE COMPANY INC	456.44
SAMMY SMITHS GARAGE INC	455.98
WISES BAR-B-QUE	455.00
BELL PEST CONTROL VICTORY BOLT & SPECIALTY INC	455.00
SUBWAY OF CHESTERFIELD	454.62 454.35
FORMS & SUPPLY INC	454.35 453.34
TROPICAL TRASH	452.85
PALMETTO TOOL INC	452.72
BRADS TRUCK ACCESSORY & T	450.00
JOHN HARVEY	450.00
CARL R HIOTT	450.00
LIGHTHOUSE CUSTOM CANVAS & UPHOLSTE	450.00
LEWIS-GOETZ & COMPANY INC COLUMBIA	448.51
PENDER BROTHERS INC	447.69
PROGRESS ENERGY CAROLINAS	447.26
J & T SERVICE CENTER INC	445.74
GLASS MASTERS	445.00
LINE-X OF THE CAROLINAS	445.00
CARDINAL RUBBER & SEAL IN	442.53
BLUE EAGLE EQUIPMENT INC	441.35
BACS INC	440.86
MORRISON WELL DRILLING	440.00
EDISTO HTG & CLG INC	439.00
FUNDERBURKS WHEEL SERVICE	438.95
PEE DEE FORD LINCOLN-MERC	438.65
CAMPBELL INC	438.00
BURNS CHEVROLET OLDS INC RYAN L PELLUM	437.25
MCKINNEY DODGE CPJ INC	436.00 434.00
SMITH PAINT & BODY SHOP	434.00
ST MATTHEWS TIRE INC	432.83
CARQUEST OF GEORGETOWN	432.59
COYNE FIRST AID INC	432.22
BILLY M JOWERS DBA JOWERS	432.00
HOLLY MITCHELL DBA UPPER	428.98
D&H BAR-B-QUE INC	427.00
PRINCES TOWING LLC	425.00
SCOTT GARAGE & BODY SHOP	425.00

VENDOR	RECEIPT TOTAL
DORA MILLER	424.00
KINARD WOOD PRESERVING IN	424.00
CLINTON FAMILY FORD	422.27
GREERS GARDEN CENTER	421.35
MANUEL R MENDES DBA UNITE	420.00
TRUGREEN CHEMLAWN	420.00
RICHARD B FERST DBA RICKS GARDENING	418.50
DUN-RITE TOWING INC	417.50
JACOB PLUMBING CO INC	417.50
TIM WILSONS GLASS SERVICE	417.40
BISHOPS BODY SHOP INC	417.00
BLU-GAS CO INC OF CHESTER	415.89
SHANNON HEATING & AIR CON	413.20
HOLIDAY INN	412.50
GREGORY DONALD PATTERSON DBA GREG P	412.40
FASTENAL COMPANY LAND DESIGN NURSERY INC	411.79
SHRIMP BOAT OF LANCASTER	409.81 405.77
CULLUM MECHANICAL CONSTRU	404.82
MARSHALLS MARINE	404.74
PERFORMANCE TIRE & SERVIC	404.45
MURPHYS REFRIGERATION INC	403.39
POWERS & GREGORY INC	402.25
SCOTT MOUL DBA BURNETT WELDING	401.25
GENERAL FOOD STORE OF WALTERBORO	401.17
GRAHAMS LOCK SERVICE INC	400.45
RICKY BAKER DBA R & B AUT	400.00
ABBEVILLE PEST CONTROL IN	400.00
PRICES GARAGE & HEAVY DUT	400.00
DOUG ROBINSON FENCE CO	400.00
PIEDMONT OVERHEAD DOOR INC	400.00
HICKORY HILLS BAR-B-QUE-	400.00
TERRYS BODY SHOP	400.00
STIVERS CHRYSLER JEEP INC	398.86
ERICKSON ASSOCIATES INC	398.19
MARION OUTDOOR POWER	398.00
DONS AUTO ELECTRIC LLC	397.39
VERMEER MID ATLANTIC INC SUPREME REFRIGERATION LLC	396.81
ROGER SHIFLETT BUICK PONT	395.88 395.23
KOLDROK WATERS & COFFEE	395.23 394.81
CARL GLEN TISDALE JR DBA	394.80
RINGER ENTERPRISES	393.94
REAL CHAOS LIMITED	393.48
GREENWOOD AUTO PARTS	393.02
CHALMERS & KUBECK - SC	390.00
SUPERIOR MACHINE COMPANY	390.00
NATIONAL LINEN & UNIFORM	389.10
QUALITY AUTOMOTIVE OF CHA	389.00
AMERICAN CONCRETE INC	387.33

VENDOR	RECEIPT TOTAL
HOME TEAM PEST DEFENSE LL	386.22
LEHIGH SAFETY SHOE CO	386.20
MATTHEWS LP GAS SERVICE I	385.59
DENNIS GULLEDGE	385.00
JOHN M HENNON DBA J M HENNON INC	385.00
HOLIDAY INN EXPRESS	382.95
CAROLINA RIM & WHEEL COMP	382.75
JOSEPH D GINGERICH DBA GI	382.00
RICKS CAR WASH	381.65
MOODYS MECHANICAL HEATING & AIR INC	380.75
LARRY HARDEE DBA LARRY HA	380.39
DRENNAN EXTERMINATING INC	380.00
LHT MECHANICAL CONTRACTOR	376.19
TYLERS WELL DRILLING & IRRIGATION	375.00
VINCE MORRIS DORN DBA CLEANER IMAGE	375.00
JAMES STEPHENS CASH DBA ONSITE CALI	375.00
RIZER CHEVROLET-OLDSMOBIL	374.26
WAL-MART	374.00
FLORENCE ELECTRIC REWINDI	371.14
RAW INC	370.42
RICHBOURGS AUTO ELECTRIC	368.26
PIGGLY WIGGLY #52	366.49
SHERBERT & ROBBS' TRIM SH FORT MILL FORD INC	365.00
GUTTER PRO INC	362.90 362.00
STOKES LOCK & KEY	360.48
SYLVANIA FORD-MERCURY INC	360.48
TEXIDYNE INC	360.00
PARKS MOTOR SALES INC	360.00
ANNE A CONNER DBA CONNERS GREENHOUS	359.87
UNITED RENTALS INC	357.72
STRINGER OIL COMPANY	357.68
MURDAUGH RENTAL CENTER	356.02
COMPLETE DETAIL & CUSTOMI	355.00
MARLBORO WATER COMPANY IN	355.00
NORMANDY MARKETING INC	352.98
EPPS BROTHERS LAWN & GARD	351.06
LESLIE MENDEZ DBA URGE WI	350.00
BARN EXPRESS INC	350.00
HATCHER PLUMBING COMPANY	350.00
HARPER TOOL & DIE INC	350.00
A AMERICAN DOOR & SERVICE OF SC INC	350.00
TEREX CORP	348.22
G & G LTD OF DARLINGTON I	347.75
BULLIS TRUE VALUE HARDWAR	346.63
TRI-CITY FUEL & HEATING C	346.00
AMERIGAS PROPANE LP	345.07
ABW CONVERSIONS	344.50
RHODES OIL COMPANY INC	344.09
DISCOUNT TIRE OF WEST COL	344.00

VENDOR	RECEIPT TOTAL
CROMLEYS INC	343.10
DIANNE M YOUNG DBA THE HA	343.00
GREGORY ELECTRIC CO INC	342.50
INTERSTATE BATTERY SYSTEM	342.21
HAMPTON AUTO PARTS	342.06
THE KUCKERY	342.00
DAMARIO BENJAMIN DBA FLAV	340.00
SOUTHERN CHEM-TECH INC	340.00
LASERPRINT SERVICE INC	338.90
VICKIE PAYNE MCDOWELL DBA	338.45
SANDERS TRUCK SALES	338.12
XEROX CORP	337.49
SUBURBAN PROPANE	333.70
ADKINS HEATING & COOLING INC	333.33
LAURENTIDE INC	333.00
ASTRO AUTO ELECTRIC	332.84
MCCORMICK EXXON INC	332.00
DRAIN DOCTOR - ELECTRIC M	330.90
FULTONS SEPTIC TANK SERVI	330.00
EIDSONS CUSTOM EMBROIDERY	329.95
BAMBERG COUNTY	329.20
ANDERSON AUTO GLASS CENTE	327.75
BEREA AUTOMOTIVE INC	327.60
ENLOE ALUMINUM INC	326.50
SUMMIT FOOD & SPIRITS	325.50
CRANE AMERICA SERVICES IN	325.00
B & B GLASS & PAINT	325.00
JES EQUIP SALES & SERVICE	324.81
GOODSONS PHILLIPS 66	323.74
SUMTER MACHINERY COMPANY	323.51
NEWSOME AUTOMOTIVE	323.16
SECURITY CONCEPTS INC	323.00
TOTAL QUALITY LOGISTIC SE	322.66
RENTAL SERVICE CORPORATIO	322.24
VULCAN CONSTRUCTION MATER	321.82
ATLANTIC INC PEST MGMT	320.40
EQUIPMENT PLUS INC	320.07
TRACY HUGIE DBA HUGIES FACILITY REN	318.73
LARRYS AUTO PARTS & MACHI	318.65
MARYLAND FRIED CHICKEN	318.19
KUSTOM SIGNALS INC	317.40
CHESTER COUNTY	316.30
J P PLUMBING HEATING & AC CO INC	315.70
SYSTEMS & SERVICES LLC	315.00
MARIETTA LAWN & GARDEN IN	313.11
CONWAY FORD INC	312.50
CATO TRANSPORTATION SUPPLY INC	311.85
CAMDEN CONCRETE COMPANY I	311.64
PEE DEE FOOD SERVICE	311.64
THE BOAT SHED INC	311.19

VENDOR	RECEIPT TOTAL
KIRBYS CAKE SHOPPE LLC	310.05
TERRY STONEY DBA T K STONEY ELECTRI	310.00
EDWIN ODOM DBA ODOMS GARA	310.00
THE MEH COMPANY INC DBA F	309.00
WILLIAM S WISE DBA BACKSTREET BAR &	308.00
DWIGHTS BODY SHOP	306.60
KEITHS HOUSE OF PLUMBING	306.50
SUNRISE AUTO SUPPLY INC	306.47
RICES AUTOMOTIVE HEATING	305.49
AERO	305.35
BILLY D ROBERTS DBA ROBER	300.00
ERNEST C MERTINS DBA MERC	300.00
ANDERSON DOOR & GLASS INC	300.00
TERMINIX SERVICE INC	300.00
BRYANT HEATING CO	300.00
EARLS UPHOLSTERY SHOP	300.00
DILLON COUNTY	300.00
SUNCOAST ELEVATOR INSPECTIONS	300.00
ASHLEY ROWE HEATING & AIR	299.99
PIPELINE WORK CLOTHES	299.90
ROSE TALBERT PAINT COMPAN	299.29
HEAD LEE NURSERY INC	299.25
BUSBY ELECTRIC MOTOR SERV SLEEP INN NORTHWEST	298.16
CUMBIE CHEVROLET-GEO INC	297.48 297.23
TUCKERS RADIATOR SERVICE	295.00
KEM-PRO INDUSTRIAL SUPPLY	294.84
DERRICK SINGLETON DBA S &	294.00
DURHAMS HARDWOODS OF PICK	293.40
SMALL ENGINE SUPPLY	292.46
SHUMAN-OWENS SUPPLY CO	291.78
AQUA-PURE WATER COMPANY	291.06
PIGGLY WIGGLY #82	290.49
SOUTHERN GLASS & PLASTICS	290.00
CUSTOM GRAPHIX	286.20
NATIONAL SAFETY COUNCIL	285.00
WOLFE GLASS COMPANY	284.90
RENTAL SERVICE CORPORATION	284.66
THERMO FISHER SCIENTIFIC	284.00
COASTAL DOOR SYSTEMS INC	284.00
JEFFREY K OWENS DBA GREEN	283.72
CAROLINA AIR HEATING & COOLING	283.60
NAPA AUTO PARTS	282.83
ENERGEN OF CAROLINA INC	280.83
EDWARD G CODDINGTON DBA M	280.00
LOWCOUNTRY CONCRETE INC	279.27
FOREST LAKE TRAVEL INC	279.21
SHARE CORPORATION	278.00
PIEDMONT PEST CONTROL INC	278.00
BROOM HEATING & AIR CONDI	277.00

VENDOR	RECEIPT TOTAL
TRI COUNTY TOOL REPAIR CE	276.51
HI COTTON GREENHOUSES INC	275.25
MASON TIRE & AUTO SERVICE	275.20
3M	275.00
GLASSCO INC	274.85
SPIGNER AUTOMOTIVE SERVIC	274.00
QUALITY TRAILER PRODUCTS	273.48
MIXSONS AUTO BODY	272.82
LACAL EQUIPMENT COMPANY I	272.61
FLUDDS SUMMERSETT SECURIT	272.04
LARRY E ECKERT DBA ECKERT	270.84
GOODYEAR TIRE & RUBBER CO BRALIN MANUFACTURING INC	270.20 266.16
MARCUS COOK FARM & GARDEN	265.00
BROAD RIVER AUTO ELECTRIC	263.94
RESTAURANT MANAGEMENT OF SC INC	263.52
ATSSA	263.00
GOSSETT CONCRETE PIPE CO	262.50
PIGGLY WIGGLY NO 33 INC	261.99
THE BOOKWORM	261.00
COLSONS GARAGE AND WRECKE	260.00
MIMS OIL CO INC	259.75
ROSE TALBERT PAINT COMPAN	258.95
BOBCAT OF NORTH FLORIDA	257.90
CLEANLITES RECYCLING	256.71
ECONOMY OIL CO - REESES	254.29
NATIONAL WELDERS SUPPLY C	252.83
FORDS PROPANE GAS INC	252.49
WAYNE A RAY DBA DR TIRE	252.00
STOUDENMIRE HEATING & AIR	252.00
ED PERRYS AUTO PRO	251.01
SHULERS SMALL ENGINES INC	250.78
FURMAN MOORE	250.00
CAROLYN LECROY DBA LECROY	250.00
PAUL E WILDER JR HOMER EUGENE NELSON DBA NELSON ENTE	250.00
CORLEY VISION CENTER	250.00 250.00
ROJOM INC	250.00
PROFESSIONAL LAWN SYSTEMS INC	249.87
K-G-SMITH COMPANY INC	248.80
BUDGET AND CONTROL BOARD	246.00
CEMEX MID ATLANTIC REGION	245.70
LANDRUM HARDWARE INC	245.53
KEOWEE MUFFLER & BRAKE	245.00
SOUTHERN COMFORT CATERING INC	245.00
WELDOR'S SUPPLY HOUSE INC	244.05
SCOTT HORNE DBA HOME COMF	243.75
QUALITY TOOL REPAIR AND S	243.01
LUGOFF TIRE CO INC	242.73
HERNDON GARAGE DOOR INC	242.00

VENDOR	RECEIPT TOTAL
LAMBS PLANTS & FLOWERS LL	240.66
KEVIN WHITAKER CHEVROLET	240.00
GLOVER FENCE COMPANY INC	240.00
ENGINE POWER SOURCE	239.90
SAATI PRINT	239.18
ELITE AUDIO	239.00
NAPA AUTO PARTS	238.02
PAUL E FLOYD III DBA GENE	237.68
STEPHEN C PRIESTER DBA PR	237.33
WILLIE JOE WASHINGTON	235.00
TIRE TOWN AUTO CARE CENTE	235.00
CAROLINA DIESEL SERVICE	234.27
PROPST LUMBER COMPANY	234.00
DEAN JACKSON DBA JACKSON	233.60
BEARING DISTRIBUTORS INC	233.15
JUMPER AUTO PARTS INC	230.67
AUTO GLASS SERVICE PALMETTO GREEN LANDSCAPER	230.00 230.00
CUMBEES TIRE SERVICE INC	230.00
PARSONS AUTO & RADIATOR R	229.80
STANLEY STEEMER CARPET CL	229.00
MAGNETO & ELECTRIC SERVICE INC	228.73
CUMMINS ATLANTIC INC	228.50
WAYNES AUTOMOTIVE CTR INC	227.00
3 M TRAFFIC CONTROL	225.25
RADISSON HOTEL COLUMBIA &	225.24
HOLDER ELECTRIC SUPPLY INC	225.21
RONALD R GOODSON DBA GOOD	225.00
SOUTH DAKOTA DEPT OF REVE	225.00
MACHINING SERVICES INC	225.00
TRAPP AUTO PART	225.00
BOONE'S CREEK LUMBER INC	225.00
MNA SERVICES	225.00
CARMICHAEL OIL COMPANY OF	224.57
HUGH C BYRD DBA CAROLINA	224.00
CAUTHENS SALES & SERVICE	223.13
MINT CONDITION INC	222.60
PARTS PLUS OF CLEMSON	222.55
CAROLINA EASTERN	221.75
MASTHEAD HOSE & SUPPLY PORTER GAS SERVICE INC	221.35
JERRY OLIVER	221.05 221.00
IDM FIRM LLC	220.08
JASON L RHOLETTER DBA A&A	220.00
KAPASI GLASS MART INC	220.00
BEAUFORT POWER HOUSE	219.78
HOLIDAY INN-COLUMBIA	219.78
URQUHART PLUMBING COMPANY	219.08
ELROD PONTIAC BUICK GMC INC	216.34
ADDYS HARBOR DODGE & SUZUKI	216.17

VENDOR	RECEIPT TOTAL
CARSONS NUT-BOLT & TOOL C	215.85
BRENT W HARMON DBA HARMON	215.00
JOHNNY GODWIN DBA JOHNNYS	215.00
PYE INC	214.71
BALDWINS GARAGE & WRECKER	213.63
THE YARD STORE COMPANY INC	212.00
GRAND RENTAL STATION	211.50
JT JOHNSON JR DBA BACKFLO	210.00
DAVID MICHAEL DUNN DBA AS	210.00
IRRIGATION BY DESIGN	210.00
PALMETTO EXTERMINATORS INC	210.00
ALLIED WASTE SERVICES OF DUNCAN CARSONS ALIGNMENT & BRAKE	210.00 209.00
GENE LOVE PLUMBING SERVIC	209.00
POST TRAUMA RESOURCES	208.00
RICHLAND COUNTY	208.00
WASTE MANAGEMENT HICKORY	206.74
WILLIAM L FARRELL DBA BIL	206.12
WALSH HTG & AIR COND INC	206.00
E&D ENTERPRISES INC	205.16
RICHLAND COUNTY TREASURER	205.00
HEALTH & ENVIRON CNTL DEPT	205.00
ELLIS REPAIR SERVICE INC	204.95
COLUMBIA COOLING & HEATIN	204.80
WILDSEED FARMS LTD	203.00
JOHNNYS LOCK & ALARM	202.38
BOBS CAR WASH	200.85
SIGMON AUTOMOTIVE GLASS COMPANY INC	200.37
SHAFFERS EXPRESS LUBE LLC	200.25
ACTION FORD MERCURY INC	200.14
ELLIS WISE DBA ELLIS WISE LANDSCAPI	200.00
JOHNNIE C BROWN DBA BROWN	200.00
HARMON GLASS INC	200.00
HARMON AUTO GLASS	200.00
TOMMY R GIBSON PATS BODY SHOP INC	200.00
PORT CITY SAW & TOOL SERV	200.00 200.00
MILLIGANS PAINTING	200.00
PADGETT TRUCK BODIES & EQUIP INC	200.00
DAMIFINO INC	200.00
ADDIES SEPTIC TANK SERVIC	200.00
VULCAN SAFETY SHOES SERVI	200.00
FLUKE ELECTRONICS CORPORATION	200.00
J&J SERVICE CENTER	199.20
PALMETTO POWER SYSTEMS LL	198.00
SUPERIOR DIESEL SALES & S	197.64
VWR SCIENTIFIC PRODUCTS CORPORATION	197.23
BFG INDUSTRIES INC	196.44
MACK W CROSBY DBA MACKS R	196.37
AIKEN STANDARD	195.55

VENDOR	RECEIPT TOTAL
KENNETH W CAIRNES SR DBA	195.00
TERMINIX SERVICES INC	195.00
BLACKS TIRE SERVICE INC	193.71
BLACK & DECKER US INC	193.56
FAIRWAY FORD LINCOLN MERC	193.28
DEEP SOUTH METER & SERVIC	193.25
BOB MILLER MECHANICAL INC	192.35
JIFFY LUBE #2785	192.01
METAL MASTERS FABRICATORS	192.00
PATRICIA A COKER DBA COKE	190.75
FOXWORTH TIRE & AUTO INC	190.00
KELLI BOLTON DBA KB TIRE & TUBE	189.13
CAROLINA INTERNATIONAL TR	187.47
SUBURBAN PROPANE GAS CO	187.35
BALLARD PARTS SERVICE CO	186.97
MAYS INTERNATIONAL	186.45
NAPA AUTO PARTS	186.38
HILL TIRE & AUTO CENTER I	185.88
RIDGE AUTO ELECTRIC SERVICE	185.50
LONNIE D HOLLOWAY DBA NOR	185.00
SMITHS SERVICES INC	184.99
MICROBAC LABORATORIES-SOU	183.50
LLOYD HERRING DBA HERRING	183.00
CAROLINA CHEMICAL EQUIPMENT COMPANY	182.59
SHERWIN WILLIAMS COMPANY	182.25
PENDARVIS CHEVROLET OLDS	181.83
WHITESVILLE LAWNMOWER & C	181.23
FRADYS HEATING & AIR INC	180.00
LOWRY UTILITES INC	180.00
THOMAS M LOWDER DBA THE M	179.58
BEST SERVICES OF OCONEE INC	179.00
CARQUEST AUTO PARTS CO	178.26
SHEALY CHAIN SAW COMPANY	177.19
ANDERSON STAMP & ENGRAVIN	176.82
NICKY D SELLERS DBA N D S	176.40
HARTLEY AIR COND	175.79
KAR HOUSE INC	175.00
DONS COLLISION CENTER	175.00
ROWLAND MOTOR COMPANY	174.37
UNITED RENTALS (NORTH AMERICA) INC	171.48
SEARS CONTRACT SALES (CUSTOMER SUPP	170.39
DAVID RODMAKER DBA A1 ROO	170.00
SCOTT G BARR DBA SCOTTS R	170.00
SHEALY ENVIRONMENTAL SERVICES INC	170.00
BARTON RADIATORS & ELECTRICAL SERVI	170.00
CRAWFORD HOME TIRE & AUTO	169.93
MCKEIVER WILLIAMSON DBA W	168.28
FINISHMASTER INC	167.90
TINSLEY CRANE CHEVROLET C	165.40
TODD HERRING DBA HERRING	165.00

VENDOR	RECEIPT TOTAL
THOMAS V SMITH DBA SMITH	165.00
AMERICAN RED CROSS LOW COUNTRY CHAP	165.00
SOUTHERN AIR QUALITY SYST	165.00
MOORE PEST CONTROL	165.00
VERDINS FARM & GARDEN CEN	164.97
ANDERSON MECHANICAL INC	164.34
IKON OFFICE SOLUTIONS	163.45
SOUTHERN FASTENING SYSTEM	163.36
BISHOPVILLE PARTS INC	163.23
WILSON GAS SERVICE	163.22
GOLDMANS TRUE VALUE	163.10
LB OF MB INC	162.11
CANCO LAMBS PRODUCE	162.00 161.25
CASH & CARRY WHOLESALE GROCERY	160.72
SMITH BODY SHOP	160.72
STERICYCLE INC	159.82
BAREFOOTS TIRE SERVICE	159.75
BOB MILLER	157.95
OLYMPUS AMERICA INC	157.58
THE MUFFLER SHOP OF COLUM	157.07
JERRY CARTMILL DBA SECURE	156.25
JAMES RIVER EQUIPMENT	155.27
LE BLEU CORP	153.86
TRI-COUNTY TOOL REPAIR CE	153.47
ATLAS GOLF CARS INC	151.22
SPARROW AND KENNEDY INC	151.15
JAMES P SEALES III DBA SE	150.00
GREGG BOWERS DBA GREGG BO	150.00
TRUGREEN-CHEMLAWN	150.00
CAROLINA COOLER & EQUIP I	150.00
ELGINS OF COLUMBIA INC	150.00
PERRINS EXXON SERVICE STA	150.00
PATTERSONS WRECKER SERVIC	150.00
SYMTECH INC LUCAS SEPTIC TANK & UTILI	149.91 148.00
COLES WELDING & METAL FAB	148.00
ROBERT RAY JACKSON DBA RO	147.50
US POSTAL SERVICE	144.00
LONG TRAILER & BODY SERVI	144.00
ACME DOOR SALES & SERVICE	143.52
RONNIE ROBERTS	140.00
MOSS WELDING & IRON WORKS	140.00
CAROLAND SALES COMPANY IN	139.92
SOUTHLAND EQUIPMENT SERVICE INC	139.74
GARY VANDALE	138.00
B&B PORTA JONS LLC	137.80
SUMMERVILLE RENTAL CENTER	136.95
GREG BROOME DBA STEWART F	136.00
COASTAL LUMBER COMPANY	135.68

VENDOR	RECEIPT TOTAL
MILLS ELECTRIC CO INC	135.20
A AUTO RECOVERY INC	135.00
DANNY SINGLETON	135.00
BAKER ENVIRONMENTAL NURSERY INC	135.00
BEN MEADOWS COMPANY	134.77
G MART	134.52
CLENDENIN LUMBER	134.40
NEELEY HEATING & AIR COND	134.00
LAURA E SANSING	133.87
BLUE FLAME GAS INC	132.86
LEWIS-GOETZ & COMPANY INC	132.50
TOWN & COUNTRY RESTAURANTS INC	132.00
HARPER ELECTRIC MOTOR SERVICE	131.66
SAFETY PLUS INC	131.02
P&G STANDARD PARTS INC	130.44
WILLIAM SCOTT INMAN DBA S	130.00
ROY DON HUBER DBA DEPENDABLE ROYS P	130.00
RANDY GULLEDGE DBA RANDYS PAINT & B	129.57
BALDWIN BROTHERS	129.15
COASTAL OIL COMPANY INC	128.86
SOUTHEASTERN PAPER GROUP INC	128.58
TOMMY MABUS	128.26
MUFFLER WORKS	128.04
STANLEY STEEMER INC	127.90
TIRE & AUTO SVS CENTER OF	127.85
WALTERBORO CASH & CARRY	127.76
BEVERLY PLUMBING LLC	127.50
BRIAN GAMBRELL	127.50
WITHERSPOON HEATING COOLI	127.50
EVANS PETROLEUM CO INC	127.43
MATHIS PLUMBING & HEATING CO INC	127.00
JOHNSONS LOCKSMITH SERVIC SUNBELT RENTALS INC	126.30
	126.04
BARRY F JOHNSON DBA BARRYS OUTDOOR	126.02
LOCK WIZARD LOCKSMITH INC DONNIE MCCRAY DBA MCCRAY CLEANING &	125.00 125.00
WILKINS OPTICIANS	125.00
MICHAEL R HARRIS OD	125.00
ARONSON AWNING CO INC	125.00
RICHARD R POOLE OD PA	125.00
MARK VINSON OD	125.00
PEE DEE OPTICAL INC	125.00
LITTLE TS GARAGE	125.00
MYRTLE BEACH COMMUNICATIO	125.00
DENISE W CARTER OB LLC	125.00
MASTER FABRICATORS	125.00
HAMER HEATING & COOLING	125.00
JEWELL VISION CARE INC	124.99
CONWAY RENTAL CENTER INC	124.21
UNITED PARCEL SERVICE	122.60
	.==.00

VENDOR	RECEIPT TOTAL
CAROLINA CHEMICAL EQUIPME	122.02
RICKY WHITE DBA WHITES BP	121.00
MARSH LUMBER COMPANY	120.84
LE BLEU CORPORATION	120.00
KIBLERS GARAGE & BODY SHO	120.00
HEWETTS GLASS CO INC	120.00
CALIFORNIA CONTRACTORS SU	120.00
CLEMSON UNIV COOPERATIVE	120.00
KIMBALL MIDWEST	119.97
CARQUEST AUTO PARTS - MCCORMICK	118.72
CLARENDON GAS CO	116.80
TIDEWATER EQUIPMENT COMPA	116.37
SPARTAN MANUFACTURING COR	116.21
DAMARIO BENJAMIN DBA FLAV	115.00
DAVIS BODY SHOP	115.00 114.48
PRO CHEM DISTRIBUTORS INC LADELL WOOD DBA WOODS LOC	114.48
COMPLETE RENTAL INC	113.15
PEPSI COLA BOTTLING COMPA	112.63
MACK FULBRIGHT DISTRIBUTI	112.14
CURTIS OIL COMPANY	110.75
SOUTHERN FRIED CHICKEN	109.69
G&W INC	109.27
EDWARDS AUTO SERVICE INC	108.89
JOHN F HENDRICKS JR DBA J	108.15
PALMETTO TIRE & SVC INC	108.15
HOLDEN MARINE CENTER	108.04
EYE CARE SERVICES INC	108.00
WHITESVILLE LAWN & FARM E	107.98
PIGGLY WIGGLY # 4 INC	107.48
DARLINGTON CHAIN SAW CO I	106.88
TRUCK PARTS SPECIALISTS OF AUGUSTA	106.25
ITW WYNNS	106.20
WILSONS EXXON SERVICE CEN	106.00
SALUDA MOTOR SALES	105.65
KINKOS INC	105.36
MULLINS MOTORS INC	105.06
ROBERT GARLAND DBA ROBERT	105.00
B&K SERVICES INC CAMDEN TOOL RENTAL COMPAN	104.95 104.86
VISSAGE AUTO PARTS & GLAS	102.19
NEWBERRY COUNTY CLEMSON EXTENSION	102.19
WELLS TIRE & RIM COMPANY	101.95
OCE' IMAGISTICS INC	101.80
ROCK RIDGE NURSERY	101.64
PASCO LLC	100.85
DERRICK EQUIPMENT INC	100.65
PRECISION SOLAR CONTROLS	100.03
J P BERTHELETTE SR DBA JP	100.00
IRON MOUNTAIN CONFIDENTIAL DESTRUCT	100.00

VENDOR	RECEIPT TOTAL
WILD WEST OF MYRTLE BEACH	100.00
BRENDA H MCALHANY DBA SOU	100.00
BILLY CREWS DBA HAMPTON A	100.00
HILL PLUMBING & ELECTRIC	100.00
JIM SATCHER MOTORS INC	100.00
LITTLE RIVER WATER & SEWE	100.00
ABBEVILLE METAL WORKS	100.00
THOMPSON SERVICES	100.00
LEXINGTON MEDICAL CENTER	100.00
AUTO & TRUCK ALIGNMENT	99.90
BEARING DISTRIBUTORS INC	98.74
LANCASTER CNTY WATER & SE	98.31
LE BLEU OF STATESVILLE	96.00
PORT CITY SUPPLY INC	96.00
V & O DEPENDABLE AUTO SER	96.00
PORT CITY SAW & TOOL SERV	96.00
BOULINEAU OUTDOOR LLC	95.68
BLUE STAR RENTAL & SALES	95.13
LAURENS EQUIPMENT COMPANY	95.06
IRMA L CANTRELL DBA CANTR	95.02
PHILLIPS-SISSON IND INC	95.00
ORKIN PEST CONTROL	94.27
ORKIN PEST CONTROL	94.27
BRIGMAN HEATING & AIR CONDITIONING	94.00
VICS TIRE & AUTO SERVICE	93.32
STILLS SMALL ENGINE	93.30
MAP ENTERPRISES INC	92.55
CRIBBS SMALL ENGINES	92.47
OILMENS EQUIPMENT	92.23
HARTSVILLE OUTDOOR EQUIPM	91.85
AMIDA INDUSTRIES INC PAXTON-MITCHELL CO & SUBS	91.77 90.16
TORQUE CONVERTER SERVICES	
GREERS WRECKER INC	90.10 90.00
SUPER SERVICE TIRE & ALIG	90.00 89.95
WHITMORE PLUMBING COMPANY	89.65
ASHEVILLE HWAY RENTAL	89.25
HILLS SERVICE COMPANY INC	88.96
CHEROKEE SMALL ENGINES	88.95
NORTH STAR LEATHER CO INC	87.50
ASSEF AIR & ELECTRIC	87.45
JOE H WILSON DBA WILSONS	86.92
MURPHYS AUTO GLASS	86.20
SOUTHEASTERN FREIGHT LINE	86.10
CLEMSON UNIV LEXINGTON CO	86.00
CLARENCE CHERRY DBA CHERR	85.65
JAREDS ACE HARDWARE	85.39
NATIONAL WELDERS SUPPLY C	85.38
TODD PADGETT DBA PADGETTS	85.00
AUDIBLE VISIONS LLC	85.00

VENDOR	RECEIPT TOTAL
WJ PERRIN EXXON STATION	85.00
BRADYS FRAME & ALIGNMENT	85.00
C&C PLUMBING SERVICE & CO	85.00
ADVANCE PLUMBING HEATING	85.00
PIEDMONT AUTOMOTIVE	85.00
NATIONAL WELDERS SUPPLY C	84.33
TIMOTHY W WALKER DBA WALK	84.16
TRIANGLE DODGE	83.60
LOVELESS & LOVELESS INC	81.20
EDGEFIELD COUNTY TREASURER	80.00
SOUTH FLORENCE FURNITURE	80.00
METRO MONITOR INC	80.00
GOODYEAR AUTO SERVICE CEN	79.49
NAPA AUTO PARTS	79.48
CROMERS P-NUTS INC	78.44
XEROX ENGINEERING SYSTEMS	78.34
THOMPSONS NURSERY & GARDE	78.33
LOWER STATE GAS COMPANY	77.38
RICHARDSON LANDSCAPING	77.10
EUGENE BLACK JR DBA GENE	76.32
TRUGREEN-CHEMLAWN	76.30
V & O TIRE & AUTO SUPPLY	75.58
LOVETT E STROUD JR DBA ST	75.00
ROGER D KUYKENDALL DBA KU	75.00
J D MARTIN DBA D & M CLEA	75.00
ACCESS PORTABLE TOILETS INC	75.00
GLASS DOCTOR	75.00
CARTEE INC	75.00
CLARENDON HEATING & AIR C	75.00
E H GREEN PLUMBING & SEPT	75.00
SAN-GLO AUTO GLASS COMPAN	75.00
ENVIRONMENTAL SYSTEMS TES	75.00
VICKERS AUTO PARTS INC	75.00
NORTHERN TOOL & EQUIPMENT	74.18
CINTAS CORP	74.10
TRUE VALUE HARDWARE OF DILLON INC	73.51
DIXIE TROPHIES INC	72.61
BLUE RIDGE DIESEL INJECTION INC	72.30
BURNS HARDWARE	71.03
BUSINESS MACHINE SOLUTION	70.70
STEVEN TROY CARNES DBA TR	70.00
JOE E ROUSE DBA ROUSE PLU	70.00
STEPHEN W MURDOCK	70.00
F J RABON JR CONSTRUCTION CO INC	70.00
GANDYS TRIM & UPHOLSTERY	70.00
DANNYS AUTO ELECTRIC	70.00
TROYS MUFFLER SHOP	70.00
RAY SWARTZENTRUBER DBA RA	69.00 67.77
LOWES HOME CTRS INC	67.77
CARQUEST A/P OF WEST COLUMBIA	67.67

VENDOR	RECEIPT TOTAL
ANDERSON OUTDOOR POWER EQ	67.50
DWAIN WESSINGER DBA WESSI	66.50
TERRYS EXXON	66.06
EDWARDS AUTO SALES COMPAN	66.00
LAURENCE HELFIN DBA ALL S	65.00
JAY B SQUIRES DBA LARRYS GARAGE	65.00
FLEETMASTER	65.00
RICKEY MACHINE & WELDING	65.00
MARION TERMITE & PEST CON	65.00
MIKE COX MACHINE SHOP INC	65.00
SHANNON WILKIE INC	63.71
COASTAL DETAIL SUPPLY	63.60
CENTRAL TRUE VALUE	63.09
RHODES RADIATOR	63.01
HERTZ EQUIPMENT RENTAL	63.00
GARY JORDAN DBA GARYS PUM SUBURBAN PROPANE	63.00 62.04
THE HOLLOWAY CO INC	60.14
ERVIN RATTEVREE JR DBA QU	60.00
CLARK OIL CO INC	60.00
CITY OF DILLON	60.00
FREEMAN GAS	59.98
EVANS PARTS CO INC	59.21
LITTLEJOHN	58.17
METRO TOOL & SUPPLY INC	57.47
LINDLER CONSTRUCTION/CXT	57.09
A-1 LOCKSMITH SERVICE	56.50
JOHN L MACK DBA MACKS UPHOLSTERY	56.00
B&F INC	55.00
QUALITY CHRYSLER OF GREEN	54.95
COLUMBIA FLAG & BANNER COMPANY	54.86
HARVIN CHOICE MEATS	54.36
RIBEYES FAMILY RESTAURANT	54.00
GREENVILLE FENCE SALES IN	53.70
DIXIE LOCK & SAFE INC	53.00
CARQUEST AUTO PARTS OF BEAUFORT	52.86
MCELRATH TRAILERS	50.40
FELIX SMITH DBA SMITH EXX	50.00
SMS SPORTSWORLD	50.00
LELAND ONEAL PLUMBING & B HAMMS MACHINE SHOP	50.00
H&A ENTERPRISES INC	50.00 50.00
CENTURY FASTENERS CORP	49.68
TRIANGLE SAFE & LOCK INC	49.57
WAL-MART	49.35
CARQUEST A/P OF GREENVILLE	48.00
CLEMSON UNIV COOPERATIVE	48.00
JONES LAWN & GARDEN CENTE	47.70
GENE HOLLIDAY DBA HOLLIDA	46.64
MARATHON CHEVROLET OF NOR	46.11

VENDOR	RECEIPT TOTAL
GRAYS BRAKE AND TIRE SERV	46.06
NELVIN R HUMPHRIES DBA NI	46.05
EAST COOPER LOCK & SAFE CO INC	45.74
ECK SUPPLY CO	45.62
BONNIE G FELDER DBA BONNI	45.00
RANDALL WILLIAMSON	45.00
COLD CREEK NURSERIES INC	45.00
HANCOCK MACHINE SHOP	45.00
THE BOOKWORM	45.00
LE BLEU TRIAD	44.96
GRAINGER INDUSTRIAL SUPPL	44.96
SOUTH LUBES	44.96
BEARING DISTRIBUTORS INC	44.73
TRULUCK SERVICE CENTER	44.00
CARROLL SAWYER DBA CARROL	43.44
SALT INSTITUTE	43.00
NORTHERN SAFETY CO INC	42.64
GREENVILLE COUNTY HEALTH DEPARTMENT KRAFT POWER CORP	42.00
JIFFY LUBE	41.99 41.29
MICHAEL WARD DBA WARDS LO	40.00
RONALD D BIEHL DBA L&B'S	40.00
FINCH ALIGNMENT SERVICE I	40.00
DANNYS MACHINE SHOP	40.00
DILLON SUPPLY CO INC	39.84
RICHARD E HAGER	39.75
H D PAYNE & COMPANY	38.52
MACHINE & WELDING SUPPLY	38.13
TIRE & OIL COMPANY INC	37.85
SIMPSON FLORAL GARDENS	37.10
FREEMAN TIRE SERVICE	36.92
CUSTOM FABRICATION & SAND	35.00
JORDAN & SONS PLUMBING CO	35.00
GEORGE BALLENTINE FD LINC	34.54
GRAHAMS LOCKSMITH INC	34.01
RAYZORS EDGE SHARPENING S	33.00
DYNATEST CONSULTING INC	33.00
GRAPHICS ONE INC	32.44
THE HERALD INDEPENDENT	32.00
NYACOR EAST LLC	30.85
FORMS & SUPPLY INC	30.74
RANDEL LAWNMOWER EQUIPMEN	30.00
OCONEE FAMILY PRACTICE (P TOWN OF PAGELAND	30.00
FASTENAL COMPANY	30.00 29.72
M&M DOCUMENT CENTER INC	29.15
INTERSTATE ALL BATTERY CE	28.74
THE UPS STORE #3128	28.57
WILSON AUTO PARTS INC	26.95
MCCALL-THOMAS ENGINEERING	26.75
	20.10

VENDOR	RECEIPT TOTAL
WILSON EQUIPMENT COMPANY	26.71
BILLYS LAWN FARM & GARDEN	26.59
CK SUPPLY	26.45
GENERAL IGA OF HOLLY HILL	26.39
GATEWAY SUPPLY COMPANY IN	25.60
CAROLINA FLUIDAIR	25.05
MCNEELY AUTO SERVICE	25.00
MOORES RADIATOR SERVICE	25.00
DIXIE LOCK & SAFE ALARM S	25.00
JIFFY LUBE	24.68
WEBBS HARDWARE INC	24.66
L&L PARTS & SERVICE INC	24.19
CARQUEST OF UNION	24.00
CHESTER METROPOLITAN DISTRICT	24.00
BEARING DISTRIBUTORS INC	23.22
LANDSCAPERS SUPPLY OF GRE	23.21
JIFFY LUBE	22.35
BI-LO LLC	21.98
WILLIAMS TIRE	21.95
HOLLAND ENTERPRISES INC	21.34
SHEPLERS	21.09
FRANKS CAR WASH	21.00
GUARDIAN FENCE SUPPLIERS	20.93
RANDALL BRADLEY DBA IMAGE RE-PRODUC	20.22
JOHN R NASH SR DBA BOBS A	20.00
BEAUFORT AUTO ELECTRIC	20.00
NATIONAL WELDERS SUPPLY CO	17.34
CECIL MOORE REPAIR SERVIC	17.28
LAKE ELECTRIC INC	17.26
JORDAN SCRAP METAL CO INC	16.60
ROSE TALBERT PAINT COMPANY	15.44
WOODRUFF SUPPLY FLORENCE TRUCK CENTER	12.50
JAMES R LIPSCOMB DBA LIPSCOMBS LOCK	10.17
KERRY MITCHELL MCBRAYER D	9.50
INTERCALL	8.77 6.73
WOODRUFF HARDWARE & FARM	5.01
HILLER HARDWARE COMPANY	4.42
COLUMBIA FREIGHTLINER LLC	3.87
ACE HARDWARE & GARDEN CENTER	3.21
CAROLINA RIM & WHEEL COMP	2.82
CANOLINA INIVI & WITELL COME	2.02

93,744,144.20

Summary of Contract and Procurement Activity (Consultants) Consultant Name Paid to Date

Consultant Name	<u> </u>	Paid to Date
Brockington & Associates, Inc.	\$	8,712.24
Carter & Burgess/Day Wilburn Associates, Inc.	\$	39,904.46
Civil Engineering Consulting Services	\$ \$	-
Civil Engineering Consulting Services	\$	1,780,928.29
Civil Engineering Consulting Services	\$	2,826,467.29
Civil Engineering Consulting Services	\$	23,159.30
Coastal Carolina Research, Inc.	\$ \$	43,221.59
Collins Engineers, Inc.	\$	322,718.60
Davis & Floyd	\$	32,542.98
Davis & Floyd	\$	137,109.14
Earth Tech, Inc.	\$	297,818.81
Earth Tech, Inc.	\$	-
FCS Freeman's Consulting Services, Inc.	\$	21,325.00
FCS Freeman's Consulting Services, Inc.	\$ \$	-
Florence and Hutcheson	\$	406,091.87
Florence and Hutcheson	\$	233,800.17
Florence and Hutcheson	\$	175,412.92
Florence and Hutcheson	\$	18,463.93
Grimball Cotterill Associates	\$ \$ \$	11,907.67
HDR	\$	801,772.27
HDR	\$	54,577.11
Independent Mapping Consultants, Inc.	\$	110,695.00
Inframap Corp.	\$	164,563.69
Inframap Corp.	\$ \$	40,626.45
Inframap Corp.	\$	
Kimley-Horn and Associates	\$	56,225.86
LPA Group, Inc.	\$	1,881,331.22
LPA Group, Inc.	\$	29,957.38
LPA Group, Inc.	\$	7,615.17
LPA Group, Inc.	\$	256,751.16
LPA Group, Inc.	\$	26,578.00
LPA Group, Inc.	\$	193,628.23
Mulkey, Inc.	\$	-
Mulkey, Inc.	\$	39,889.49
Mulkey, Inc.	\$	74,668.93
Mulkey, Inc.	\$	5,829.23
PB Americas, Inc.	\$	13,545.09
Ralph Whitehead Associates (STV Corp.)	\$	45,313.19
Ralph Whitehead Associates (STV Corp.)	\$	50,611.44
Roy Jorgensen Associates, Inc.	\$ •	213,017.61
Sanborn	\$ \$ \$ \$ \$ \$ \$ \$ \$ \$ \$ \$	16,700.00
Transystems Corp	\$	-

Triplett King & Associates	\$	436,965.82
VE Group, LLC	\$	-
Wilbur Smith Associates	\$	8,940.94
Wilbur Smith Associates	\$	402,909.06
Wilbur Smith Associates	\$	53,000.34
Wilbur Smith Associates	\$	931,280.08
Wilbur Smith Associates	\$	-
Wilbur Smith Associates	\$	71,811.78
Woolpert	\$	7,688.92
WPC	\$	5,432.00
WPC	<u>\$</u>	2,352.00
WPC	\$	12,383,861.72

SLOAN CONSTRUCTION COMPANY, INC. \$ 56,314,162.01	Vendor	Paid
UNITED CONTRACTORS, INCORPORATED \$ 55,438,554.57 REA CONTRACTING, LLC \$ 47,800,395.06 U. S. GROUP, INCORPORATED \$ 44,349,663.17 SATTERFIELD CONSTRUCTION COMPANY, INCORPORATED \$ 33,517,239.52 EAGLE CONSTRUCTION COMPANY, INC. \$ 28,467,490.46 C. R. JACKSON, INC. \$ 27,188,101.52 PALMETTO PAVING CORPORATION \$ 21,924,758.25 C. RAY MILES CONSTRUCTION CO., INC. \$ 18,848,649.92 WEAVER CO., INC. \$ 18,743,3965.36 JAY CAS-MAMN, INC/TESTA CORP, (A JOINT VENTURE) \$ 17,333,965.36 JAY CAS-MAMN, INC/TESTA CORP, (A JOINT VENTURE) \$ 17,719,626.65 F. & R ASPHALT, INCORPORATED \$ 16,030,845.68 E. S. WAGNER COMPANY, LLC \$ 12,770,640.69 U. S. CONSTRUCTORS, INC. \$ 9,587,857,656.65 C. S. WAGNER COMPANY, LLC \$ 12,770,640.69 U. S. CONSTRUCTORS, INC. \$ 8,256,430.81 PHILLIPS & JORDAN, INCORPORATED \$ 8,266,405.00 R. R. DAWSON BRIDGE COMPANY \$ 7,793,676.00 C. W. MATTHEWS CONTRACTING COMPANY,INC. \$ 7,718,509.83 APAC-SOUTHEAST, INC. \$ 6,330,775.64 BMCO CONSTRUCTION, INC. \$ 5,374,456.03 BAGWELL FENCE COMPANY, INC. \$ 5,374,456.03 BAGWELL FENCE COMPANY, INC. \$ 5,005,949.84 BOGGS PAVING, INC. \$ 5,005,949.84 BOGGS PAVI		\$
REA CONTRACTING, LLC U. S. GROUP, INCORPORATED S. 44,349,663.17 SATTERFIELD CONSTRUCTION COMPANY, INCORPORATED \$ 33,517,239.5 EAGLE CONSTRUCTION COMPANY, INC. \$ 28,467,490.46 C. R. JACKSON, INC. \$ 27,188,101.59 PALMETTO PAVING CORPORATION \$ 21,924,758.25 C. RAY MILES CONSTRUCTION CO., INC. \$ 10,924,758.25 C. RAY MILES CONSTRUCTION CO., INC. \$ 17,333,965.36 BANKS CONSTRUCTION COMPANY, INC. \$ 17,333,965.36 JAY CASHMAN, INC/ TESTA CORP, (A JOINT VENTURE) \$ 17,119,252.65 F& R. ASPHALT, INCORPORATED \$ 12,770,640.69 U. S. CONSTRUCTORS, INC. \$ 12,770,640.69 U. S. CONSTRUCTORS, INC. \$ 9,557,857.85 SEA. SAPHALT, INCORPORATED \$ 8,266,405.00 R. R. DAWSON BRIDGE COMPANY, INC. \$ 7,718,509.83 APAC-SOUTHEAST, INC. \$ 7,665,175.64 BMCO CONSTRUCTION, INC CARNES SOUTH CAROLINA, INCORPORATED \$ 6,330,777.50 CARNES SOUTH CAROLINA, INCORPORATED \$ 6,330,777.50 CARNES SOUTH CAROLINA, INCORPORATED \$ 6,300,777.50 CARNES SOUTH CAROLINA, INCORPORATED \$ 6,300,777.50 CARNES SOUTH CAROLINA, INCORPORATED \$ 6,066,113.35 APAC-SOUTHEAST, INC. \$ 7,665,175.64 BMCO CONSTRUCTION, INC. \$ 5,671,970.23 BLYTHE CONSTRUCTION, INC. \$ 5,671,970.23 BLYTHE CONSTRUCTION, INC. \$ 5,671,970.23 BLYTHE CONSTRUCTION, INC. \$ 5,095,944.89 BOGGS PAVING, INC. \$ 5,095,944.89 BOGGS PAVING, INC. \$ 5,095,940.80 BASHMORE BROTHERS, INCORPORATED \$ 6,066,113.35 CROWDER CONSTRUCTION COMPANY \$ 4,992,772.30 BLYTHE CONSTRUCTION COMPANY INC. \$ 5,060,198.02 BLYTHE CONSTRUCTION COMPANY, INC. \$ 5,060,198.02 BLYTHE CONSTRUCTION COMPANY, INC. \$ 5,095,944.89 BOGGS PAVING, INC. \$ 5,095,944.89 BOGGS PAVING, INC. \$ 5,095,944.89 BOGGS PAVING, INC. \$ 1,135,328.12 BLYTHE CONSTRUCTION COMPANY, INC. \$ 1,270,023 BLYTHE CONSTRUCTION COMPANY, INC. \$ 1,271,023 BLYTHE CONSTRUCTION COMPANY, INC.		
U. S. GROUP, INCORPORATED \$ 44,349,663.17 SATTERFIELD CONSTRUCTION COMPANY, INC. \$ 22,4758.25 CAGLE CONSTRUCTION COMPANY, INC. \$ 27,188,101.59 PALMETTO PAVING CORPORATION \$ 20,712,785.25 C. RAY MILES CONSTRUCTION CO., INC. \$ 20,712,785.25 C. RAY MILES CONSTRUCTION CO., INC. \$ 20,712,785.25 C. RAY MILES CONSTRUCTION CO., INC. \$ 18,848,649.92 BANKS CONSTRUCTION COMPANY, INC. \$ 17,333,965.36 SANKS CONSTRUCTION COMPANY, INC. \$ 17,333,965.36 SANKS CONSTRUCTION COMPANY, INC. \$ 17,119,252.65 F & R ASPHALT, INCORPORATED \$ 16,030,845.68 E. S. WAGNER COMPANY, LLC \$ 12,770,640.69 U. S. CONSTRUCTORS, INC. \$ 9,567,857.85 CAPE ROMAIN CONTRACTORS, INC. \$ 8,256,430.81 PHILLIPS & JORDAN, INCORPORATED \$ 8,206,405.00 R. R. DAWSON BRIDGE COMPANY \$ 7,793,676.98 C. W. MATTHEWS CONTRACTING COMPANY, INC. \$ 7,718,509.83 APAC-SOUTHEAST, INC. \$ 6,330,777.50 CARNES SOUTH CAROLINA, INCORPORATED \$ 6,199,305.41 A. O. HARDEE & SON, INCORPORATED \$ 6,930,777.50 CARNES SOUTH CAROLINA, INCORPORATED \$ 6,993,075.41 A. O. HARDEE & SON, INCORPORATED \$ 6,086,113.35 KEY CONSTRUCTION, INC. \$ 5,671,970.23 BLYTHE CONSTRUCTION, INC. \$ 5,671,970.23 BLYTHE CONSTRUCTION, INC. \$ 5,374,456.03 BAGWELL FENCE COMPANY, INC. \$ 5,959,949.84 BOGGS PAVING, INC. \$ 5,995,949.84 BOGGS PAVING, INC. \$ 5,095,949.84 BOGGS PAVING, INC. \$ 5,285,501.6 SAHMORE BROTHERS, INCORPORATED \$ 6,406.113. CAROLINA BRIDGE COMPANY, INC. \$ 5,295,501.6 SAHMORE BROTHERS, INCORPORATED \$ 6,406.113. CAROLINA BRIDGE COMPANY, INC. \$ 5,295,501. CAROLINA BRIDGE COMPANY, INC. \$ 3,285,501. CAROLINA BRIDGE COMPANY, INC. \$ 2,231,924.5 SOUTHERN ASPHALT, INC. \$ 2,230,630.5 CAROLING RESEARCH CONSTRUCTION COMPANY, I	REA CONTRACTING, LLC	
SATTERFIELD CONSTRUCTION COMPANY, INC. \$ 28,467,490.46	·	
EAGLE CONSTRUCTION COMPANY, INC. \$ 28,467,490.46 C. R. JACKSON, INC. \$ 27,188,101.59 PALMETTO PAVING CORPORATION \$ 21,1924,758.25 C. RAY MILES CONSTRUCTION CO., INC. \$ 20,712,785.90 WEAVER CO., INC. \$ 18,848,649.92 WEAVER CO., INC. \$ 17,333,965.36 JAY CASHMAN, INC/ TESTA CORP, (A JOINT VENTURE) \$ 17,119,252.65 F & R ASPHALT, INCORPORATED \$ 16,030,845.68 JAY CASHMAN, INC/ TESTA CORP, (A JOINT VENTURE) \$ 17,119,252.65 F & R ASPHALT, INCORPORATED \$ 16,030,845.68 U. S. CONSTRUCTORS, INC. \$ 9,587,857.85 CAPE ROMAIN CONTRACTORS, INC. \$ 9,587,857.85 CAPE ROMAIN CONTRACTORS, INC. \$ 9,587,867.85 CAPE ROMAIN CONTRACTING COMPANY, INC. \$ 7,793,676.98 C. W. MATTHEWS CONTRACTING COMPANY, INC. \$ 7,766,175.64 BMCO CONSTRUCTION, INC. \$ 7,7665,175.64 BMCO CONSTRUCTION, INC. \$ 6,330,777.50 CARNES SOUTH CAROLINA, INCORPORATED \$ 6,036,131.35 KEY CONSTRUCTORS, INC. \$ 5,671,970.23 BLYTHE CONSTRUCTORS, INC. \$ 5,671,970.23 BLYTHE CONSTRUCTORS, INC. \$ 5,095,949.84 BOGGS PAVING, INC. \$ 5,095,949.84 BOGGS	·	
C. R. JACKSON, INC. PALMETTO PAVING CORPORATION \$ 21,924,758.25 C. RAY MILES CONSTRUCTION CO., INC. \$ 20,712,785.90 WEAVER CO., INC. \$ 18,848,649.92 BANKS CONSTRUCTION COMPANY, INC. \$ 17,333,965.36 F. & R. ASPHALT, INCORPORATED \$ 16,030,845.68 E. S. WAGNER COMPANY, LLC \$ 12,770,640.69 U. S. CONSTRUCTORS, INC. \$ 9,587,857.85 CAPE ROMAIN CONTRACTORS, INC. \$ 18,256,430.81 PHILLIPS & JORDAN, INCORPORATED \$ 8,266,405.00 R. R. DAWSON BRIDGE COMPANY C. W. MATTHEWS CONTRACTING COMPANY, INC. \$ 7,718,509.83 APAC-SOUTHEAST, INC. \$ 7,7665,175.64 BMCO CONSTRUCTORS, INC. \$ 6,330,777.50 CARNES SOUTH CAROLINA, INCORPORATED \$ 6,199,305.41 A. O. HARDEE & SON, INCORPORATED \$ 6,066,113.35 KEY CONSTRUCTORS, INC. \$ 5,671,970.23 BLYTHE CONSTRUCTION, INC. \$ 5,671,970.23 BLYTHE CONSTRUCTORS, INC. \$ 5,671,970.23 BLYTHE CONSTRUCTION, INC. \$ 5,965,601.67 ASHMORE BROTHERS, INCORPORATED \$ 6,066,113.35 BAGWELL FENCE COMPANY, INC. \$ 5,065,601.67 ASHMORE BROTHERS, INCORPORATED \$ 5,095,949.80 BOGGS PAVING, INC. \$ 5,005,949.80 MCMILLAN-CARTER, INC. \$ 5,005,949.80 MCMILLAN-CARTER, INC. \$ 5,005,949.80 MCMCMILLAN-CARTER, INC. \$ 5,005,949.80 MYLES CONSTRUCTION COMPANY \$ 4,992,772.31 CROWDER CONSTRUCTION COMPANY \$ 4,992,772.32 INCORPORATED \$ 4,852,690.05 MYLES CONSTRUCTION COMPANY \$ 4,992,772.32 INCORPORATED \$ 4,852,690.05 MYLES CONSTRUCTION COMPANY \$ 4,992,772.32 INCORPORATED \$ 3,884,369.62 L. DEAN WEAVER CONSTRUCTION COMPANY INC. \$ 3,670,974.48 THRIFT DEVELOPMENT CORPORATED \$ 3,884,369.62 L. DEAN WEAVER CONSTRUCTION COMPANY, INC. \$ 3,884,369.62 L. DEAN WEAVER CONSTRUCTION COMPANY, INC. \$ 3,860,994.83 THEREFO CONTROL DEVICES, INC. \$ 2,299,046.39 DELLINGER, INC. \$ 2,299,046.39 DELLINGER, INC. \$ 1,191,6305.31 TRAFFIC CONTROL DEVICES, I		·
PALMETTO PAVING CORPORATION \$ 21,924,758.25	·	
C. RAY MILES CONSTRUCTION CO., INC. \$ 18,848,649.90 WEAVER CO., INC. \$ 18,848,649.90 BANKS CONSTRUCTION COMPANY, INC. \$ 17,333,965.36 JAY CASHMAN, INC/ TESTA CORP, (A JOINT VENTURE) \$ 17,119,252.65 F & R ASPHALT, INCORPORATED \$ 16,030,845.66 U. S. CONSTRUCTORS, INC. \$ 12,770,640.69 U. S. CONSTRUCTORS, INC. \$ 8,256,430.81 CAPE ROMAIN CONTRACTORS, INC. \$ 8,256,430.81 PHILLIPS & JORDAN, INCORPORATED \$ 8,206,450.00 R. R. DAWSON BRIDGE COMPANY \$ 7,793,676.98 C. W. MATTHEWS CONTRACTING COMPANY,INC. \$ 7,718,509.83 APAC-SOUTHEAST, INC. \$ 6,330,777.50 BMCO CONSTRUCTION, INC. \$ 6,330,777.50 CARNES SOUTH CAROLINA, INCORPORATED \$ 6,199,305.41 A. O. HARDEE & SON, INCORPORATED \$ 6,199,305.41 A. O. HARDEE & SON, INCORPORATED \$ 6,967,1970.23 KEY CONSTRUCTION, INC. \$ 5,374,456.03 BAYMELL FENCE COMPANY, INC. \$ 5,965,504.99 ABHOMEL FENCE COMPANY, INC. \$ 5,905,949.84 BOGGS PAVING, INC. \$ 5,060,198.02 MCMILLAN-CARTER, INC. \$ 5,060,198.02	·	
WEAVER CO., INC. \$ 18,848,649.92 BANKS CONSTRUCTION COMPANY, INC. \$ 17,333,955.26 JAY CASHMAN, INC/ TESTA CORP, (A JOINT VENTURE) \$ 17,119,252.65 F & R ASPHALT, INCORPORATED \$ 16,030,845.68 E. S. WAGNER COMPANY, LLC \$ 12,770,640.69 U. S. CONSTRUCTORS, INC. \$ 9,587,857.85 CAPE ROMAIN CONTRACTORS, INC. \$ 8,256,430.81 PHILLIPS & JORDAN, INCORPORATED \$ 8,206,405.00 R. R. DAWSON BRIDGE COMPANY \$ 7,793,676.98 C. W. MATTHEWS CONTRACTING COMPANY,INC. \$ 7,7665,175.64 BMCO CONSTRUCTION, INC. \$ 6,330,777.56 CARNES SOUTH CAROLINA, INCORPORATED \$ 6,303,777.56 MARDEE & SON, INCORPORATED \$ 6,066,113.35 KEY CONSTRUCTION, INC. \$ 5,671,970.23 BLYTHE CONSTRUCTION, INC. \$ 5,574,956.03 BAGWELL FENCE COMPANY, INC. \$ 5,374,456.03 BAGWELL FENCE COMPANY, INC. \$ 5,926,501.67 ASHMORE BROTHERS, INCORPORATED \$ 5,095,949.84 BOGGS PAVING, INC. \$ 5,002,949.84 BOGGS PAVING, INC. \$ 5,022,161.19 CROWDER CONSTRUCTION COMPANY \$ 4,992,772.36		
BANKS CONSTRUCTION COMPANY, INC. JAY CASHMAN, INC/TESTA CORP, (A JOINT VENTURE) \$ 17,119,252,636 JAY CASHMAN, INC/TESTA CORP, (A JOINT VENTURE) \$ 16,030,845,68 E. S. WAGNER COMPANY, LLC \$ 12,770,640,69 U. S. CONSTRUCTORS, INC. \$ 9,587,857,85 CAPE ROMAIN CONTRACTORS, INC. \$ 8,256,405,00 R. R. DAWSON BRIDGE COMPANY \$ 7,793,676,98 C. W. MATTHEWS CONTRACTING COMPANY, INC. \$ 7,665,756,64 BMCO CONSTRUCTION, INC. \$ 6,330,777.50 CARNES SOUTH CAROLINA, INCORPORATED \$ 6,030,777.50 CARNES SOUTH CAROLINA, INCORPORATED \$ 6,066,113.30 BLYTHE CONSTRUCTION, INC. \$ 5,74,456.03 BAGWELL FENCE COMPANY, INC. \$ 5,060,198.02 BLYTHE CONSTRUCTION, INC. \$ 5,060,198.02 MCMILLAN-CARTER, INC. \$ 5,060,198.02 MCMILLAN-CARTER, INC. \$ 5,022,161.19 CROWDER CONSTRUCTION COMPANY \$ 4,992,772.30 MYLES CONSTRUCTION CO, INC. \$ 4,135,328.12 SANDERS BROTHERS CONSTRUCTION COMPANY INC. \$ 5,022,161.19 CROWDER CONSTRUCTION COMPANY \$ 4,992,772.30 MYLES CONSTRUCTION CO, INC. \$ 5,060,198.02 MCMILLAN-CARTER, INC. \$ 5,022,161.19 CROWDER CONSTRUCTION COMPANY \$ 4,992,772.30 MYLES CONSTRUCTION COMPANY \$ 4,992,772.30 MYLES CONSTRUCTION COMPANY, INC. \$ 5,024,161.19 CROWDER CONSTRUCTION COMPANY, INC. \$ 3,884,696.02 LO LO DEAN WEAVER CONSTRUCTION COMPANY, INC. \$ 3,884,696.02 MYLES CONSTRUCTION COMPANY, INC. \$ 3,887,188.55 SOX & SONS CONSTRUCTION COMPANY, INC. \$ 3,871,924.75 SOUTHERN ASPHALT, INC. \$ 2,290,046.39 T. B. BULLDOZING, INC. \$ 1,916,603.51 REYNOLDS FENCE & GUARDRAIL, INC. \$ 1,916,605.31 T. B. BULLDOZING, INC. \$ 1,916,605.31 J. MOORE ELECTRICAL CONTRACTORS, INC. \$ 1,611,135.70.55.81	,	
JAY CASHMAN, INC/ TESTA CORP, (A JOINT VENTURE) \$ 17,119,252.65 F. & R. ASPHALT, INCORPORATED \$ 16,030,4845.68 E. S. WAGNER COMPANY, LLC \$ 12,770,640.69 U. S. CONSTRUCTORS, INC. \$ 9,587,857.85 CAPE ROMAIN CONTRACTORS, INC. \$ 8,256,430.81 PHILLIPS & JORDAN, INCORPORATED \$ 8,206,405.00 R. R. DAWSON BRIDGE COMPANY \$ 7,793,676.98 C. W. MATTHEWS CONTRACTING COMPANY, INC. \$ 7,665,75.64 BMCO CONSTRUCTION, INC. \$ 7,665,75.64 BMCO CONSTRUCTION, INC. \$ 6,330,777.50 CARNES SOUTH CAROLINA, INCORPORATED \$ 6,066,113.35 KEY CONSTRUCTION, INC. \$ 5,671,970.23 BLYTHE CONSTRUCTION, INC. \$ 5,671,970.23 BLYTHE CONSTRUCTION, INC. \$ 5,296,501.67 ASHMORE BROTHERS, INCORPORATED \$ 5,095,949.84 BOGGS PAVING, INC. \$ 5,022,161.19 CROWDER CONSTRUCTION COMPANY \$ 4,992,772.36 APAC-ATLANTIC, INCORPORATED \$ 4,852,690.05 MYLES CONSTRUCTION CO,, INC. \$ 4,135,328.12 SANDERS BROTHERS CONSTRUCTION COMPANY INC. \$ 3,843,690.25 MYLES CONSTRUCTION CO,, INC. \$ 4,036,608.80 CAROLINA BRIDGE COMPANY, INC. \$ 3,884,369.62 L. DEAN WEAVER CONSTRUCTION COMPANY, INC. \$ 3,272,512.23 TIC-THE INDUSTRIAL COMPANY \$ 2,770,702.13 TRAFFIC CONTROL DEVICES, INC. \$ 2,214,663.62 L. DEAN WEAVER CONSTRUCTION COMPANY, INC. \$ 2,214,663.62 LCI - LINEBERGER CONSTRUCTION, INC. \$ 1,611,715.74 MOGRE ELECTRICAL CONTRACTORS, INC. \$ 1,614,717.58 J. MOGRE BECTRICAL CONTRACTORS, INC. \$ 1,614,717.58 J. MOGRE ELECTRICAL CONTRACTORS, INC. \$ 1,614,717.58 J. MOGRE ELECTRICAL CONTRACTORS, INC. \$ 1,614,717.58 J. MOGRE ELECTRICAL CONTRACTORS, INC. \$ 1	·	
F & R ASPHALT, INCORPORATED \$ 16,030,845.68 E. S. WAGNER COMPANY, LLC \$ 12,770,640.69 U. S. CONSTRUCTORS, INC. \$ 9,587,857.85 CAPE ROMAIN CONTRACTORS, INC. \$ 8,256,430.81 PHILLIPS & JORDAN, INCORPORATED \$ 8,206,405.00 R. R. DAWSON BRIDGE COMPANY \$ 7,793,676.98 C. W. MATTHEWS CONTRACTING COMPANY,INC. \$ 7,718,509.83 APAC-SOUTHEAST, INC. \$ 6,330,777.50 BMCO CONSTRUCTION, INC. \$ 6,330,777.50 CARNES SOUTH CAROLINA, INCORPORATED \$ 6,399,305.41 A. O. HARDEE & SON, INCORPORATED \$ 6,666,113.35 KEY CONSTRUCTORS, INC. \$ 5,671,970.23 BLYTHE CONSTRUCTION, INC. \$ 5,374,456.03 BAGWELL FENCE COMPANY, INC. \$ 5,374,456.03 BAGWELL FENCE COMPANY, INC. \$ 5,296,501.67 ASHMORE BROTHERS, INCORPORATED \$ 5,095,949.84 BOGGS PAVING, INC. \$ 5,002,161.19 CROWDER CONSTRUCTION COMPANY \$ 9,92,772.36 APAC-ATLANTIC, INCORPORATED <td>·</td> <td></td>	·	
E. S. WAGNER COMPANY, LLC U. S. CONSTRUCTORS, INC. S. 9,587,857.85 CAPE ROMAIN CONTRACTORS, INC. PHILLIPS & JORDAN, INCORPORATED \$8,206,405.00 R. R. DAWSON BRIDGE COMPANY \$7,793,676.98 C. W. MATTHEWS CONTRACTING COMPANY, INC. \$7,718,509.83 APAC-SOUTHEAST, INC. \$7,665,175.64 BMCO CONSTRUCTION, INC. \$6,330,777.50 CARNES SOUTH CAROLINA, INCORPORATED \$6,199,305.41 A. O. HARDEE & SON, INCORPORATED \$6,199,305.41 A. O. HARDEE & SON, INCORPORATED \$6,661,13.35 KEY CONSTRUCTORS, INC. \$5,671,970.23 BLYTHE CONSTRUCTION, INC. \$5,374,456.03 BAGWELL FENCE COMPANY, INC. \$5,296,501.67 ASHMORE BROTHERS, INCORPORATED \$5,095,949.84 BOGGS PAVING, INC. \$5,060,198.02 MCMILLAN-CARTER, INC. \$5,002,161.19 CROWDER CONSTRUCTION COMPANY \$4,992,772.36 APAC-ATLANTIC, INCORPORATED \$4,852,690.05 MYLES CONSTRUCTION CO., INC. \$4,135,328.12 SANDERS BROTHERS CONSTRUCTION COMPANY INC. \$3,884,369.62 L. DEAN WEAVER COMSTRUCTION COMPANY, INC. \$3,884,369.62 L. DEAN WEAVER CONSTRUCTION COMPANY, INC. \$3,884,369.62 L. DEAN WEAVER CONSTRUCTION COMPANY, INC. \$3,884,369.62 L. DEAN WEAVER CONSTRUCTION COMPANY, INC. \$3,871,88.55 SOX & SONS CONSTRUCTION COMPANY, INC. \$3,871,88.55 SOX & SONS CONSTRUCTION COMPANY, INC. \$2,131,924.75 SOUTHERN ASPHALT, INC. \$2,299,046.39 TIG-THE INDUSTRIAL COMPANY \$2,770,702.13 TRAFFIC CONTROL DEVICES, INC. \$2,218,663.62 LCI - LINEBERGER CONSTRUCTION, INC. \$1,916,305.31 REYNOLDS FENCE & GUARDRAIL, INC. \$1,916,305.31 REYNOLDS FENCE & GUARDRAIL, INC. \$1,819,622.59 A. M. TUCK, INCORPORATED \$1,604,171.58 J. MOORE ELECTRICAL CONTRACTORS, INC. \$1,611,715.74 KING ASPPHALT, INC. \$1,602,941.58 D. MOORE ELECTRICAL CONTRACTORS, INC. \$1,602,941.58 PLOWDEN CONSTRUCTION COMPANY, INC.		
U. S. CONSTRUCTORS, INC. \$ 9,587,857.85	·	
CAPE ROMAIN CONTRACTORS, INC. \$ 8,256,430.81 PHILLIPS & JORDAN, INCORPORATED \$ 8,206,405.00 R. R. DAWSON BRIDGE COMPANY \$ 7,793,676.98 C. W. MATTHEWS CONTRACTING COMPANY,INC. \$ 7,665,175.64 BMCO CONSTRUCTION, INC. \$ 6,330,777.50 CARNES SOUTH CAROLINA, INCORPORATED \$ 6,199,305.41 A. O. HARDEE & SON, INCORPORATED \$ 6,066,113.35 KEY CONSTRUCTORS, INC. \$ 5,671,970.23 BLYTHE CONSTRUCTION, INC. \$ 5,374,456.03 BAGWELL FENCE COMPANY, INC. \$ 5,296,501.67 ASHMORE BROTHERS, INCORPORATED \$ 5,095,949.84 BOGGS PAVING, INC. \$ 5,060,198.02 MCMILLAN-CARTER, INC. \$ 5,060,198.02 MCMILLAN-CARTER, INC. \$ 5,022,161.19 CROWDER CONSTRUCTION COMPANY \$ 4,992,772.36 APAC-ATLANTIC, INCORPORATED \$ 4,852,690.05 MYLES CONSTRUCTION CO, INC. \$ 4,135,328.12 SANDERS BROTHERS CONSTRUCTION COMPANY INC. \$ 3,884,369.62 L. DEAN WEAVER CONSTRUCTION COMPANY, INC. \$ 3,679,794.48 SOX & SONS CONSTRUCTION COMPANY, INC. \$ 3,679,794.43 TRAFFIC CONTROL DEVICES, INC. \$ 2,771,692.13	·	· · · ·
PHILLIPS & JORDAN, INCORPORATED \$ 8,206,405.00	·	
R. R. DAWSON BRIDGE COMPANY C. W. MATTHEWS CONTRACTING COMPANY, INC. \$ 7,718,509.83 APAC-SOUTHEAST, INC. \$ 6,330,777.50 CARNES SOUTH CAROLINA, INCORPORATED \$ 6,199,305.41 A. O. HARDEE & SON, INCORPORATED \$ 6,066,113.35 KEY CONSTRUCTORS, INC. \$ 5,671,970.23 BLYTHE CONSTRUCTION, INC. \$ 5,374,456.03 BAGWELL FENCE COMPANY, INC. \$ 5,296,501.67 ASHMORE BROTHERS, INCORPORATED \$ 5,095,949.84 BOGGS PAVING, INC. \$ 5,060,198.02 MCMILLAN-CARTER, INC. \$ 5,000,198.02 MCMILLAN-CARTER, INC. \$ 5,000,198.02 MCMILLAN-CARTER, INC. \$ 4,992,772.36 APAC-ATLANTIC, INCORPORATED \$ 4,852,690.05 MYLES CONSTRUCTION COMPANY \$ 4,992,772.36 APAC-BLANTIC, INCORPORATED \$ 4,852,690.05 MYLES CONSTRUCTION CO, INC. \$ 4,135,328.12 SANDERS BROTHERS CONSTRUCTION COMPANY INC. \$ 3,670,974.48 THRIFT DEVELOPMENT CORPORATION \$ 3,587,188.55 SOX & SONS CONSTRUCTION COMPANY, INC. \$ 3,670,974.48 THRIFT DEVELOPMENT CORPORATION \$ 3,587,188.55 SOX & SONS CONSTRUCTION COMPANY, INC. \$ 2,731,924.75 SOUTHERN ASPHALT, INC. \$ 2,239,046.39 T. B. BULLDOZING, INC. \$ 2,299,046.39 T. B. BULLDOZING, INC. \$ 1,916,305.31 REYNOLD SFENCE & GUARDRAIL, INC. \$ 1,819,622.59 A. M. TUCK, INCORPORATED \$ 1,644,171.58 J. MOORE ELECTRICAL CONTRACTORS, INC. \$ 1,602,941.58 PLOWDEN CONSTRUCTION COMPANY, INC.	·	
C. W. MATTHEWS CONTRACTING COMPANY, INC. \$ 7,718,509.83 APAC-SOUTHEAST, INC. \$ 7,665,175.64 BMCO CONSTRUCTION, INC. \$ 6,330,777.50 CARNES SOUTH CAROLINA, INCORPORATED \$ 6,199,305.41 A. O. HARDEE & SON, INCORPORATED \$ 6,066,113.35 KEY CONSTRUCTORS, INC. \$ 5,671,970.23 BLYTHE CONSTRUCTION, INC. \$ 5,374,456.03 BAGWELL FENCE COMPANY, INC. \$ 5,296,501.67 ASHMORE BROTHERS, INCORPORATED \$ 5,095,949.84 BOGGS PAVING, INC. \$ 5,060,198.02 MCMILLAN-CARTER, INC. \$ 5,000,198.02 MCMILLAN-CARTER, INC. \$ 5,022,161.19 CROWDER CONSTRUCTION COMPANY \$ 4,992,772.36 APAC-ATLANTIC, INCORPORATED \$ 4,852,690.05 MYLES CONSTRUCTION CO, INC. \$ 4,135,328.12 SANDERS BROTHERS CONSTRUCTION COMPANY INC. \$ 4,036,608.80 CAROLINA BRIDGE COMPANY, INC. \$ 3,884,369.62 L. DEAN WEAVER CONSTRUCTION COMPANY, INC. \$ 3,670,974.48 THRIFT DEVELOPMENT CORPORATION \$ 3,557,188.55 SOX & SONS CONSTRUCTION COMPANY, INC. \$ 3,277,512.23 TIC-THE INDUSTRIAL COMPANY TRAFFIC CONTROL DEVICES, INC. \$ 2,731,924.75 SOUTHERN ASPHALT, INC. \$ 2,530,539.52 MORGAN CORPORATION \$ 2,471,643.13 CHEROKEE, INC. \$ 2,299,046.39 T. B. BULLDOZING, INC. \$ 2,149,165.19 DELLINGER, INC. \$ 1,916,305.31 REYNOLDS FENCE & GUARDRAIL, INC. \$ 1,819,622.59 A. M. TUCK, INCORPORATE SINCE, \$ 1,611,135.74 KING ASPHALT, INC. \$ 1,602,941.58 PLOWDEN CONSTRUCTION COMPANY, INC. \$ 1,637,055.81		
APAC-SOUTHEAST, INC. BMCO CONSTRUCTION, INC. \$ 6,330,777.50 CARNES SOUTH CAROLINA, INCORPORATED \$ 6,199,305.41 A. O. HARDEE & SON, INCORPORATED \$ 6,066,113.35 KEY CONSTRUCTORS, INC. \$ 5,671,970.23 BLYTHE CONSTRUCTION, INC. \$ 5,374,456.03 BAGWELL FENCE COMPANY, INC. \$ 5,296,501.67 ASHMORE BROTHERS, INCORPORATED \$ 5,095,949.84 BOGGS PAVING, INC. \$ 5,062,161.19 CROWDER CONSTRUCTION COMPANY \$ 4,992,772.36 APAC-ATLANTIC, INCORPORATED \$ 4,852,690.05 MYLES CONSTRUCTION CO, INC. \$ 4,135,328.12 SANDERS BROTHERS CONSTRUCTION COMPANY INC. \$ 3,884,369.62 L. DEAN WEAVER CONSTRUCTION COMPANY, INC. \$ 3,884,369.62 L. DEAN WEAVER CONSTRUCTION COMPANY, INC. \$ 3,864,369.62 L. DEAN WEAVER CONSTRUCTION COMPANY, INC. \$ 3,867,188.55 SOX & SONS CONSTRUCTION COMPANY, INC. \$ 3,272,512.31 TRAFFIC CONTROL DEVICES, INC. \$ 2,731,924.75 SOUTHERN ASPHALT, INC. \$ 2,299,046.39 TL. B. BULLDOZING, INC. \$ 1,916,305.31 REYNOLDS FENCE & GUARDRAIL, INC. \$ 1,916,305.31 REYNOLDS FENCE & GUARDRAIL, INC. \$ 1,819,622.59 A. M. TUCK, INCORPORATED \$ 1,611,135.74 KING ASPHALT, INC. \$ 1,602,941.58 PLOWDEN CONSTRUCTION COMPANY, INC. \$ 1,602,941.58 PLOWDEN CONSTRUCTION COMPANY, INC.		
BMCO CONSTRUCTION, INC. CARNES SOUTH CAROLINA, INCORPORATED A. O. HARDEE & SON, INCORPORATED \$ 6,066,113.35 KEY CONSTRUCTORS, INC. \$ 5,671,970.23 BLYTHE CONSTRUCTION, INC. \$ 5,374,456.03 BAGWELL FENCE COMPANY, INC. \$ 5,296,501.67 ASHMORE BROTHERS, INCORPORATED \$ 5,095,949.84 BOGGS PAVING, INC. \$ 5,060,198.02 MCMILLAN-CARTER, INC. \$ 5,062,161.19 CROWDER CONSTRUCTION COMPANY \$ 4,992,772.36 APAC-ATLANTIC, INCORPORATED \$ 4,852,690.05 MYLES CONSTRUCTION CO., INC. \$ 4,135,328.12 SANDERS BROTHERS CONSTRUCTION COMPANY INC. \$ 3,884,369.62 L. DEAN WEAVER CONSTRUCTION COMPANY, INC. \$ 3,670,974.88 THRIFT DEVELOPMENT CORPORATION \$ 3,272,512.23 TIC-THE INDUSTRIAL COMPANY \$ 2,770,702.13 TRAFFIC CONTROL DEVICES, INC. \$ 2,530,539.52 MORGAN CORPORATION \$ 2,218,663.62 LCI - LINEBERGER CONSTRUCTION, INC. \$ 1,916,305.31 REYNOLDS FENCE & GUARDARIL, INC. \$ 1,916,305.31 REYNOLDS FENCE & GUARDARIL, INC. \$ 1,644,171.58 J. MOORE ELECTRICAL CONTRACTORS, INC. \$ 1,611,135.74 KING ASPHALT, INC. \$ 1,602,941.58 PLOWDEN CONSTRUCTION COMPANY, INC.		
CARNES SOUTH CAROLINA, INCORPORATED \$ 6,199,305.41 A. O. HARDEE & SON, INCORPORATED \$ 6,066,113.35 KEY CONSTRUCTORS, INC. \$ 5,671,970.23 BLYTHE CONSTRUCTION, INC. \$ 5,296,501.67 ASHMORE BROTHERS, INCORPORATED \$ 5,096,949.84 BOGGS PAVING, INC. \$ 5,060,198.02 MCMILLAN-CARTER, INC. \$ 5,022,161.19 CROWDER CONSTRUCTION COMPANY \$ 4,992,772.36 APAC-ATLANTIC, INCORPORATED \$ 4,852,690.05 MYLES CONSTRUCTION COMPANY \$ 4,992,772.36 APAC-ATLANTIC, INCORPORATED \$ 4,852,690.05 MYLES CONSTRUCTION CO, INC. \$ 4,135,328.12 SANDERS BROTHERS CONSTRUCTION COMPANY INC. \$ 4,036,608.80 CAROLINA BRIDGE COMPANY, INC. \$ 3,670,974.48 THRIFT DEVELOPMENT CORPORATION \$ 3,587,188.55 SOX & SONS CONSTRUCTION COMPANY, INCORPORATED \$ 3,272,512.23 TIC-THE INDUSTRIAL COMPANY \$ 2,770,702.13 TRAFFIC CONTROL DEVICES, INC. \$ 2,731,924.75 SOUTHERN ASPHALT, INC. \$ 2,530,539.52 MORGAN CORPORATION \$ 2,218,663.62 LCI - LINEBERGER CONSTRUCTION, INC. \$ 2,2149,165.19	·	
A. O. HARDEE & SON, INCORPORATED KEY CONSTRUCTORS, INC. \$ 5,671,970.23 BLYTHE CONSTRUCTION, INC. \$ 5,374,456.03 BAGWELL FENCE COMPANY, INC. \$ 5,296,501.67 ASHMORE BROTHERS, INCORPORATED \$ 5,095,949.84 BOGGS PAVING, INC. \$ 5,060,198.02 MCMILLAN-CARTER, INC. \$ 5,022,161.19 CROWDER CONSTRUCTION COMPANY \$ 4,992,772.36 APAC-ATLANTIC, INCORPORATED \$ 4,852,690.05 MYLES CONSTRUCTION CO., INC. \$ 4,135,328.12 SANDERS BROTHERS CONSTRUCTION COMPANY INC. \$ 3,884,369.62 L. DEAN WEAVER CONSTRUCTION COMPANY, INC. \$ 3,670,974.48 THRIFT DEVELOPMENT CORPORATION \$ 3,587,188.55 SOX & SONS CONSTRUCTION COMPANY, INCORPORATED \$ 3,272,512.23 TIC-THE INDUSTRIAL COMPANY \$ 2,770,702.13 TRAFFIC CONTROL DEVICES, INC. \$ 2,731,924.75 SOUTHERN ASPHALT, INC. \$ 2,299,046.39 T. B. BULLDOZING, INC. \$ 1,916,305.31 REYNOLDS FENCE & GUARDRAIL, INC. \$ 1,916,305.31 REYNOLDS FENCE & GUARDRAIL, INC. \$ 1,916,305.31 REYNOLDS FENCE & GUARDRAIL, INC. \$ 1,611,135.74 KING ASPHALT, INC. \$ 1,602,941.58 PLOWDEN CONSTRUCTION COMPANY, INC. \$ 1,602,941.58 PLOWDEN CONSTRUCTION COMPANY, INC.		
KEY CONSTRUCTORS, INC. \$ 5,671,970.23 BLYTHE CONSTRUCTION, INC. \$ 5,374,456.03 BAGWELL FENCE COMPANY, INC. \$ 5,296,501.67 ASHMORE BROTHERS, INCORPORATED \$ 5,095,949.84 BOGGS PAVING, INC. \$ 5,060,198.02 MCMILLAN-CARTER, INC. \$ 5,022,161.19 CROWDER CONSTRUCTION COMPANY \$ 4,992,772.36 APAC-ATLANTIC, INCORPORATED \$ 4,852,690.05 MYLES CONSTRUCTION CO., INC. \$ 4,135,328.12 SANDERS BROTHERS CONSTRUCTION COMPANY INC. \$ 4,036,608.80 CAROLINA BRIDGE COMPANY, INC. \$ 3,884,369.62 L. DEAN WEAVER CONSTRUCTION COMPANY, INC. \$ 3,670,974.48 THRIFT DEVLOPMENT CORPORATION \$ 3,587,188.55 SOX & SONS CONSTRUCTION COMPANY, INCORPORATED \$ 3,272,512.23 TIC-THE INDUSTRIAL COMPANY \$ 2,770,702.13 TRAFFIC CONTROL DEVICES, INC. \$ 2,731,924.75 SOUTHERN ASPHALT, INC. \$ 2,530,539.52 MORGAN CORPORATION \$ 2,218,663.62 LCI - LINEBERGER CONSTRUCTION, INC. \$ 2,218,663.62 LCI - LINEBERGER CONSTRUCTION, INC. \$ 1,916,305.31 DELLINGER, INC. \$ 1,916,305.31 J. MOORE ELECTRICAL CONTRACTORS, INC. \$ 1,6	·	
BLYTHE CONSTRUCTION, INC. \$ 5,374,456.03 BAGWELL FENCE COMPANY, INC. \$ 5,296,501.67 ASHMORE BROTHERS, INCORPORATED \$ 5,095,949.84 BOGGS PAVING, INC. \$ 5,060,198.02 MCMILLAN-CARTER, INC. \$ 5,022,161.19 CROWDER CONSTRUCTION COMPANY \$ 4,992,772.36 APAC-ATLANTIC, INCORPORATED \$ 4,852,690.05 MYLES CONSTRUCTION CO., INC. \$ 4,135,328.12 SANDERS BROTHERS CONSTRUCTION COMPANY INC. \$ 4,036,608.80 CAROLINA BRIDGE COMPANY, INC. \$ 3,884,369.62 L. DEAN WEAVER CONSTRUCTION COMPANY, INC. \$ 3,670,974.48 THRIFT DEVELOPMENT CORPORATION \$ 3,587,188.55 SOX & SONS CONSTRUCTION COMPANY, INCORPORATED \$ 3,272,512.23 TIC-THE INDUSTRIAL COMPANY \$ 2,770,702.13 TRAFFIC CONTROL DEVICES, INC. \$ 2,731,924.75 SOUTHERN ASPHALT, INC. \$ 2,530,539.52 MORGAN CORPORATION \$ 2,471,643.13 CHEROKEE, INC. \$ 2,299,046.39 T. B. BULLDOZING, INC. \$ 2,218,663.62 LCI - LINEBERGER CONSTRUCTION, INC. \$ 1,916,305.31 REYNOLDS FENCE & GUARDRAIL, INC. \$ 1,916,305.31 A. M. TUCK, INCORPORATED \$ 1,644,171.58 J. MOORE ELECTRICAL CONTRACTORS, INC. \$ 1,611,135.74 KING ASPHALT, INC. \$ 1,602,941.58 PLOWDEN CONSTRUCTION COMPANY, INC. \$ 1,537,055.81	·	
BAGWELL FENCE COMPANY, INC. \$ 5,296,501.67 ASHMORE BROTHERS, INCORPORATED \$ 5,095,949.84 BOGGS PAVING, INC. \$ 5,060,198.02 MCMILLAN-CARTER, INC. \$ 5,022,161.19 CROWDER CONSTRUCTION COMPANY \$ 4,992,772.36 APAC-ATLANTIC, INCORPORATED \$ 4,852,690.05 MYLES CONSTRUCTION CO., INC. \$ 4,135,328.12 SANDERS BROTHERS CONSTRUCTION COMPANY INC. \$ 4,036,608.80 CAROLINA BRIDGE COMPANY, INC. \$ 3,884,369.62 L. DEAN WEAVER CONSTRUCTION COMPANY, INC. \$ 3,670,974.48 THRIFT DEVELOPMENT CORPORATION \$ 3,537,188.55 SOX & SONS CONSTRUCTION COMPANY, INCORPORATED \$ 3,272,512.23 TIC-THE INDUSTRIAL COMPANY \$ 2,770,702.13 TRAFFIC CONTROL DEVICES, INC. \$ 2,731,924.75 SOUTHERN ASPHALT, INC. \$ 2,530,539.52 MORGAN CORPORATION \$ 2,471,643.13 CHEROKEE, INC. \$ 2,299,046.39 T. B. BULLDOZING, INC. \$ 1,916,305.31 REYNOLDS FENCE & GUARDRAIL, INC. \$ 1,819,622.59 A. M. TUCK, INCORPORATED \$ 1,644,171.58 J. MOORE ELECTRICAL CONTRACTORS, INC. \$ 1,602,941.58 PLOWDEN CONSTRUCTION COMPANY, INC. \$ 1,537,055.81	·	
ASHMORE BROTHERS, INCORPORATED BOGGS PAVING, INC. \$ 5,095,949.84 BOGGS PAVING, INC. \$ 5,060,198.02 MCMILLAN-CARTER, INC. \$ 5,022,161.19 CROWDER CONSTRUCTION COMPANY \$ 4,992,772.36 APAC-ATLANTIC, INCORPORATED \$ 4,852,690.05 MYLES CONSTRUCTION CO., INC. \$ 4,135,328.12 SANDERS BROTHERS CONSTRUCTION COMPANY INC. \$ 4,036,608.80 CAROLINA BRIDGE COMPANY, INC. \$ 3,884,369.62 L. DEAN WEAVER CONSTRUCTION COMPANY, INC. \$ 3,670,974.48 THRIFT DEVELOPMENT CORPORATION \$ 3,587,188.55 SOX & SONS CONSTRUCTION COMPANY, INCORPORATED \$ 3,272,512.23 TIC-THE INDUSTRIAL COMPANY \$ 2,770,702.13 TRAFFIC CONTROL DEVICES, INC. \$ 2,731,924.75 SOUTHERN ASPHALT, INC. \$ 2,530,539.52 MORGAN CORPORATION \$ 2,471,643.13 CHEROKEE, INC. \$ 2,299,046.39 T. B. BULLDOZING, INC. \$ 1,916,305.31 REYNOLDS FENCE & GUARDRAIL, INC. \$ 1,916,305.31 REYNOLDS FENCE & GUARDRAIL, INC. \$ 1,819,622.59 A. M. TUCK, INCORPORATED \$ 1,644,171.58 J. MOORE ELECTRICAL CONTRACTORS, INC. \$ 1,602,941.58 PLOWDEN CONSTRUCTION COMPANY, INC. \$ 1,537,055.81	·	
BOGGS PAVING, INC. MCMILLAN-CARTER, INC. S,022,161.19 CROWDER CONSTRUCTION COMPANY \$4,992,772.36 APAC-ATLANTIC, INCORPORATED \$4,852,690.05 MYLES CONSTRUCTION CO., INC. \$4,135,328.12 SANDERS BROTHERS CONSTRUCTION COMPANY INC. \$4,036,608.80 CAROLINA BRIDGE COMPANY, INC. \$3,884,369.62 L. DEAN WEAVER CONSTRUCTION COMPANY, INC. \$3,670,974.48 THRIFT DEVELOPMENT CORPORATION \$3,587,188.55 SOX & SONS CONSTRUCTION COMPANY, INCORPORATED \$3,272,512.23 TIC-THE INDUSTRIAL COMPANY \$2,770,702.13 TRAFFIC CONTROL DEVICES, INC. \$2,731,924.75 SOUTHERN ASPHALT, INC. \$2,530,539.52 MORGAN CORPORATION \$2,471,643.13 CHEROKEE, INC. \$2,299,046.39 T. B. BULLDOZING, INC. \$2,218,663.62 LCI - LINEBERGER CONSTRUCTION, INC. \$1,916,305.31 REYNOLDS FENCE & GUARDRAIL, INC. \$1,916,305.31 REYNOLDS FENCE & GUARDRAIL, INC. \$1,602,941.58 PLOWDEN CONSTRUCTION COMPANY, INC. \$1,537,055.81		· · · ·
MCMILLAN-CARTER, INC. \$ 5,022,161.19 CROWDER CONSTRUCTION COMPANY \$ 4,992,772.36 APAC-ATLANTIC, INCORPORATED \$ 4,852,690.05 MYLES CONSTRUCTION CO., INC. \$ 4,135,328.12 SANDERS BROTHERS CONSTRUCTION COMPANY INC. \$ 4,036,608.80 CAROLINA BRIDGE COMPANY, INC. \$ 3,884,369.62 L. DEAN WEAVER CONSTRUCTION COMPANY, INC. \$ 3,670,974.48 THRIFT DEVELOPMENT CORPORATION \$ 3,587,188.55 SOX & SONS CONSTRUCTION COMPANY, INCORPORATED \$ 3,272,512.23 TIC-THE INDUSTRIAL COMPANY \$ 2,770,702.13 TRAFFIC CONTROL DEVICES, INC. \$ 2,731,924.75 SOUTHERN ASPHALT, INC. \$ 2,530,539.52 MORGAN CORPORATION \$ 2,471,643.13 CHEROKEE, INC. \$ 2,299,046.39 T. B. BULLDOZING, INC. \$ 2,218,663.62 LCI - LINEBERGER CONSTRUCTION, INC. \$ 2,218,663.62 LCI - LINEBERGER CONSTRUCTION, INC. \$ 1,916,305.31 REYNOLDS FENCE & GUARDRAIL, INC. \$ 1,916,305.31 REYNOLDS FENCE & GUARDRAIL, INC. \$ 1,644,171.58 J. MOORE ELECTRICAL CONTRACTORS, INC. \$ 1,611,135.74 KING ASPHALT, INC. \$ 1,602,941.58 PLOWDEN CONSTRUCTION COMPANY, INC.	·	
CROWDER CONSTRUCTION COMPANY \$ 4,992,772.36 APAC-ATLANTIC, INCORPORATED \$ 4,852,690.05 MYLES CONSTRUCTION CO., INC. \$ 4,135,328.12 SANDERS BROTHERS CONSTRUCTION COMPANY INC. \$ 4,036,608.80 CAROLINA BRIDGE COMPANY, INC. \$ 3,884,369.62 L. DEAN WEAVER CONSTRUCTION COMPANY, INC. \$ 3,670,974.48 THRIFT DEVELOPMENT CORPORATION \$ 3,587,188.55 SOX & SONS CONSTRUCTION COMPANY, INCORPORATED \$ 3,272,512.23 TIC-THE INDUSTRIAL COMPANY \$ 2,770,702.13 TRAFFIC CONTROL DEVICES, INC. \$ 2,731,924.75 SOUTHERN ASPHALT, INC. \$ 2,530,539.52 MORGAN CORPORATION \$ 2,471,643.13 CHEROKEE, INC. \$ 2,299,046.39 T. B. BULLDOZING, INC. \$ 2,218,663.62 LCI - LINEBERGER CONSTRUCTION, INC. \$ 2,2149,165.19 DELLINGER, INC. \$ 1,916,305.31 REYNOLDS FENCE & GUARDRAIL, INC. \$ 1,819,622.59 A. M. TUCK, INCORPORATED \$ 1,644,171.58 J. MOORE ELECTRICAL CONTRACTORS, INC. \$ 1,611,135.74 KING ASPHALT, INC. \$ 1,602,941.58 PLOWDEN CONSTRUCTION COMPANY, INC. \$ 1,537,055.81	<u> </u>	
APAC-ATLANTIC, INCORPORATED MYLES CONSTRUCTION CO., INC. \$ 4,135,328.12 SANDERS BROTHERS CONSTRUCTION COMPANY INC. \$ 4,036,608.80 CAROLINA BRIDGE COMPANY, INC. \$ 3,884,369.62 L. DEAN WEAVER CONSTRUCTION COMPANY, INC. \$ 3,670,974.48 THRIFT DEVELOPMENT CORPORATION \$ 3,587,188.55 SOX & SONS CONSTRUCTION COMPANY, INCORPORATED \$ 3,272,512.23 TIC-THE INDUSTRIAL COMPANY \$ 2,770,702.13 TRAFFIC CONTROL DEVICES, INC. \$ 2,731,924.75 SOUTHERN ASPHALT, INC. \$ 2,530,539.52 MORGAN CORPORATION \$ 2,471,643.13 CHEROKEE, INC. \$ 2,299,046.39 T. B. BULLDOZING, INC. \$ 2,218,663.62 LCI - LINEBERGER CONSTRUCTION, INC. \$ 1,916,305.31 REYNOLDS FENCE & GUARDRAIL, INC. \$ 1,819,622.59 A. M. TUCK, INCORPORATED \$ 1,644,171.58 J. MOORE ELECTRICAL CONTRACTORS, INC. \$ 1,602,941.58 PLOWDEN CONSTRUCTION COMPANY, INC. \$ 1,537,055.81	<u> </u>	
MYLES CONSTRUCTION CO., INC. \$ 4,135,328.12 SANDERS BROTHERS CONSTRUCTION COMPANY INC. \$ 4,036,608.80 CAROLINA BRIDGE COMPANY, INC. \$ 3,884,369.62 L. DEAN WEAVER CONSTRUCTION COMPANY, INC. \$ 3,670,974.48 THRIFT DEVELOPMENT CORPORATION \$ 3,587,188.55 SOX & SONS CONSTRUCTION COMPANY, INCORPORATED \$ 3,272,512.23 TIC-THE INDUSTRIAL COMPANY \$ 2,770,702.13 TRAFFIC CONTROL DEVICES, INC. \$ 2,731,924.75 SOUTHERN ASPHALT, INC. \$ 2,530,539.52 MORGAN CORPORATION \$ 2,471,643.13 CHEROKEE, INC. \$ 2,299,046.39 T. B. BULLDOZING, INC. \$ 2,218,663.62 LCI - LINEBERGER CONSTRUCTION, INC. \$ 2,149,165.19 DELLINGER, INC. \$ 1,916,305.31 REYNOLDS FENCE & GUARDRAIL, INC. \$ 1,819,622.59 A. M. TUCK, INCORPORATED \$ 1,644,171.58 J. MOORE ELECTRICAL CONTRACTORS, INC. \$ 1,611,135.74 KING ASPHALT, INC. \$ 1,602,941.58 PLOWDEN CONSTRUCTION COMPANY, INC. \$ 1,537,055.81	APAC-ATLANTIC, INCORPORATED	·
SANDERS BROTHERS CONSTRUCTION COMPANY INC. \$ 4,036,608.80 CAROLINA BRIDGE COMPANY, INC. \$ 3,884,369.62 L. DEAN WEAVER CONSTRUCTION COMPANY, INC. \$ 3,670,974.48 THRIFT DEVELOPMENT CORPORATION \$ 3,587,188.55 SOX & SONS CONSTRUCTION COMPANY, INCORPORATED \$ 3,272,512.23 TIC-THE INDUSTRIAL COMPANY \$ 2,770,702.13 TRAFFIC CONTROL DEVICES, INC. \$ 2,731,924.75 SOUTHERN ASPHALT, INC. \$ 2,530,539.52 MORGAN CORPORATION \$ 2,471,643.13 CHEROKEE, INC. \$ 2,299,046.39 T. B. BULLDOZING, INC. \$ 2,218,663.62 LCI - LINEBERGER CONSTRUCTION, INC. \$ 2,149,165.19 DELLINGER, INC. \$ 1,916,305.31 REYNOLDS FENCE & GUARDRAIL, INC. \$ 1,819,622.59 A. M. TUCK, INCORPORATED \$ 1,644,171.58 J. MOORE ELECTRICAL CONTRACTORS, INC. \$ 1,611,135.74 KING ASPHALT, INC. \$ 1,602,941.58 PLOWDEN CONSTRUCTION COMPANY, INC. \$ 1,537,055.81	MYLES CONSTRUCTION CO., INC.	
CAROLINA BRIDGE COMPANY, INC. \$ 3,884,369.62 L. DEAN WEAVER CONSTRUCTION COMPANY, INC. \$ 3,670,974.48 THRIFT DEVELOPMENT CORPORATION \$ 3,587,188.55 SOX & SONS CONSTRUCTION COMPANY, INCORPORATED \$ 3,272,512.23 TIC-THE INDUSTRIAL COMPANY \$ 2,770,702.13 TRAFFIC CONTROL DEVICES, INC. \$ 2,731,924.75 SOUTHERN ASPHALT, INC. \$ 2,530,539.52 MORGAN CORPORATION \$ 2,471,643.13 CHEROKEE, INC. \$ 2,299,046.39 T. B. BULLDOZING, INC. \$ 2,218,663.62 LCI - LINEBERGER CONSTRUCTION, INC. \$ 2,149,165.19 DELLINGER, INC. \$ 1,916,305.31 REYNOLDS FENCE & GUARDRAIL, INC. \$ 1,819,622.59 A. M. TUCK, INCORPORATED \$ 1,644,171.58 J. MOORE ELECTRICAL CONTRACTORS, INC. \$ 1,611,135.74 KING ASPHALT, INC. \$ 1,602,941.58 PLOWDEN CONSTRUCTION COMPANY, INC. \$ 1,537,055.81	SANDERS BROTHERS CONSTRUCTION COMPANY INC.	4,036,608.80
L. DEAN WEAVER CONSTRUCTION COMPANY, INC. THRIFT DEVELOPMENT CORPORATION \$ 3,587,188.55 SOX & SONS CONSTRUCTION COMPANY, INCORPORATED \$ 3,272,512.23 TIC-THE INDUSTRIAL COMPANY \$ 2,770,702.13 TRAFFIC CONTROL DEVICES, INC. \$ 2,731,924.75 SOUTHERN ASPHALT, INC. \$ 2,530,539.52 MORGAN CORPORATION \$ 2,471,643.13 CHEROKEE, INC. \$ 2,299,046.39 T. B. BULLDOZING, INC. \$ 2,218,663.62 LCI - LINEBERGER CONSTRUCTION, INC. \$ 1,916,305.31 REYNOLDS FENCE & GUARDRAIL, INC. \$ 1,819,622.59 A. M. TUCK, INCORPORATED \$ 1,644,171.58 J. MOORE ELECTRICAL CONTRACTORS, INC. \$ 1,602,941.58 PLOWDEN CONSTRUCTION COMPANY, INC. \$ 1,537,055.81	CAROLINA BRIDGE COMPANY, INC.	\$ 3,884,369.62
THRIFT DEVELOPMENT CORPORATION \$ 3,587,188.55 SOX & SONS CONSTRUCTION COMPANY, INCORPORATED \$ 3,272,512.23 TIC-THE INDUSTRIAL COMPANY \$ 2,770,702.13 TRAFFIC CONTROL DEVICES, INC. \$ 2,731,924.75 SOUTHERN ASPHALT, INC. \$ 2,530,539.52 MORGAN CORPORATION \$ 2,471,643.13 CHEROKEE, INC. \$ 2,299,046.39 T. B. BULLDOZING, INC. \$ 2,218,663.62 LCI - LINEBERGER CONSTRUCTION, INC. \$ 1,916,305.31 REYNOLDS FENCE & GUARDRAIL, INC. \$ 1,819,622.59 A. M. TUCK, INCORPORATED \$ 1,644,171.58 J. MOORE ELECTRICAL CONTRACTORS, INC. \$ 1,611,135.74 KING ASPHALT, INC. \$ 1,602,941.58 PLOWDEN CONSTRUCTION COMPANY, INC. \$ 1,537,055.81		\$
TIC-THE INDUSTRIAL COMPANY \$ 2,770,702.13 TRAFFIC CONTROL DEVICES, INC. \$ 2,731,924.75 SOUTHERN ASPHALT, INC. \$ 2,530,539.52 MORGAN CORPORATION \$ 2,471,643.13 CHEROKEE, INC. \$ 2,299,046.39 T. B. BULLDOZING, INC. \$ 2,218,663.62 LCI - LINEBERGER CONSTRUCTION, INC. \$ 2,149,165.19 DELLINGER, INC. \$ 1,916,305.31 REYNOLDS FENCE & GUARDRAIL, INC. \$ 1,819,622.59 A. M. TUCK, INCORPORATED \$ 1,644,171.58 J. MOORE ELECTRICAL CONTRACTORS, INC. \$ 1,611,135.74 KING ASPHALT, INC. \$ 1,602,941.58 PLOWDEN CONSTRUCTION COMPANY, INC. \$ 1,537,055.81	THRIFT DEVELOPMENT CORPORATION	 · · · ·
TRAFFIC CONTROL DEVICES, INC. \$ 2,731,924.75 SOUTHERN ASPHALT, INC. \$ 2,530,539.52 MORGAN CORPORATION \$ 2,471,643.13 CHEROKEE, INC. \$ 2,299,046.39 T. B. BULLDOZING, INC. \$ 2,218,663.62 LCI - LINEBERGER CONSTRUCTION, INC. \$ 2,149,165.19 DELLINGER, INC. \$ 1,916,305.31 REYNOLDS FENCE & GUARDRAIL, INC. \$ 1,819,622.59 A. M. TUCK, INCORPORATED \$ 1,644,171.58 J. MOORE ELECTRICAL CONTRACTORS, INC. \$ 1,611,135.74 KING ASPHALT, INC. \$ 1,602,941.58 PLOWDEN CONSTRUCTION COMPANY, INC. \$ 1,537,055.81	SOX & SONS CONSTRUCTION COMPANY, INCORPORATED	\$ 3,272,512.23
TRAFFIC CONTROL DEVICES, INC. \$ 2,731,924.75 SOUTHERN ASPHALT, INC. \$ 2,530,539.52 MORGAN CORPORATION \$ 2,471,643.13 CHEROKEE, INC. \$ 2,299,046.39 T. B. BULLDOZING, INC. \$ 2,218,663.62 LCI - LINEBERGER CONSTRUCTION, INC. \$ 2,149,165.19 DELLINGER, INC. \$ 1,916,305.31 REYNOLDS FENCE & GUARDRAIL, INC. \$ 1,819,622.59 A. M. TUCK, INCORPORATED \$ 1,644,171.58 J. MOORE ELECTRICAL CONTRACTORS, INC. \$ 1,611,135.74 KING ASPHALT, INC. \$ 1,602,941.58 PLOWDEN CONSTRUCTION COMPANY, INC. \$ 1,537,055.81		· · · · ·
SOUTHERN ASPHALT, INC. \$ 2,530,539.52 MORGAN CORPORATION \$ 2,471,643.13 CHEROKEE, INC. \$ 2,299,046.39 T. B. BULLDOZING, INC. \$ 2,218,663.62 LCI - LINEBERGER CONSTRUCTION, INC. \$ 2,149,165.19 DELLINGER, INC. \$ 1,916,305.31 REYNOLDS FENCE & GUARDRAIL, INC. \$ 1,819,622.59 A. M. TUCK, INCORPORATED \$ 1,644,171.58 J. MOORE ELECTRICAL CONTRACTORS, INC. \$ 1,611,135.74 KING ASPHALT, INC. \$ 1,602,941.58 PLOWDEN CONSTRUCTION COMPANY, INC. \$ 1,537,055.81	TRAFFIC CONTROL DEVICES, INC.	
MORGAN CORPORATION \$ 2,471,643.13 CHEROKEE, INC. \$ 2,299,046.39 T. B. BULLDOZING, INC. \$ 2,218,663.62 LCI - LINEBERGER CONSTRUCTION, INC. \$ 2,149,165.19 DELLINGER, INC. \$ 1,916,305.31 REYNOLDS FENCE & GUARDRAIL, INC. \$ 1,819,622.59 A. M. TUCK, INCORPORATED \$ 1,644,171.58 J. MOORE ELECTRICAL CONTRACTORS, INC. \$ 1,611,135.74 KING ASPHALT, INC. \$ 1,602,941.58 PLOWDEN CONSTRUCTION COMPANY, INC. \$ 1,537,055.81	· ·	
CHEROKEE, INC. \$ 2,299,046.39 T. B. BULLDOZING, INC. \$ 2,218,663.62 LCI - LINEBERGER CONSTRUCTION, INC. \$ 2,149,165.19 DELLINGER, INC. \$ 1,916,305.31 REYNOLDS FENCE & GUARDRAIL, INC. \$ 1,819,622.59 A. M. TUCK, INCORPORATED \$ 1,644,171.58 J. MOORE ELECTRICAL CONTRACTORS, INC. \$ 1,611,135.74 KING ASPHALT, INC. \$ 1,602,941.58 PLOWDEN CONSTRUCTION COMPANY, INC. \$ 1,537,055.81	·	
T. B. BULLDOZING, INC. \$ 2,218,663.62 LCI - LINEBERGER CONSTRUCTION, INC. \$ 2,149,165.19 DELLINGER, INC. \$ 1,916,305.31 REYNOLDS FENCE & GUARDRAIL, INC. \$ 1,819,622.59 A. M. TUCK, INCORPORATED \$ 1,644,171.58 J. MOORE ELECTRICAL CONTRACTORS, INC. \$ 1,611,135.74 KING ASPHALT, INC. \$ 1,602,941.58 PLOWDEN CONSTRUCTION COMPANY, INC. \$ 1,537,055.81		· · · · ·
LCI - LINEBERGER CONSTRUCTION, INC. \$ 2,149,165.19 DELLINGER, INC. \$ 1,916,305.31 REYNOLDS FENCE & GUARDRAIL, INC. \$ 1,819,622.59 A. M. TUCK, INCORPORATED \$ 1,644,171.58 J. MOORE ELECTRICAL CONTRACTORS, INC. \$ 1,611,135.74 KING ASPHALT, INC. \$ 1,602,941.58 PLOWDEN CONSTRUCTION COMPANY, INC. \$ 1,537,055.81	·	· · · · ·
DELLINGER, INC. \$ 1,916,305.31 REYNOLDS FENCE & GUARDRAIL, INC. \$ 1,819,622.59 A. M. TUCK, INCORPORATED \$ 1,644,171.58 J. MOORE ELECTRICAL CONTRACTORS, INC. \$ 1,611,135.74 KING ASPHALT, INC. \$ 1,602,941.58 PLOWDEN CONSTRUCTION COMPANY, INC. \$ 1,537,055.81		
REYNOLDS FENCE & GUARDRAIL, INC. \$ 1,819,622.59 A. M. TUCK, INCORPORATED \$ 1,644,171.58 J. MOORE ELECTRICAL CONTRACTORS, INC. \$ 1,611,135.74 KING ASPHALT, INC. \$ 1,602,941.58 PLOWDEN CONSTRUCTION COMPANY, INC. \$ 1,537,055.81		
A. M. TUCK, INCORPORATED \$ 1,644,171.58 J. MOORE ELECTRICAL CONTRACTORS, INC. \$ 1,611,135.74 KING ASPHALT, INC. \$ 1,602,941.58 PLOWDEN CONSTRUCTION COMPANY, INC. \$ 1,537,055.81	·	
J. MOORE ELECTRICAL CONTRACTORS, INC. \$ 1,611,135.74 KING ASPHALT, INC. \$ 1,602,941.58 PLOWDEN CONSTRUCTION COMPANY, INC. \$ 1,537,055.81		
KING ASPHALT, INC. \$ 1,602,941.58 PLOWDEN CONSTRUCTION COMPANY, INC. \$ 1,537,055.81		· · · · ·
PLOWDEN CONSTRUCTION COMPANY, INC. \$ 1,537,055.81	·	· · · · ·
	OGLESBY CONSTRUCTION, INC.	\$ 1,501,453.76

MARSHALL LANDSCAPING, INC.	\$ 1,402,071.62
ELDERLEE, INC.	\$ 1,339,813.21
ROADMARK CORPORATION	\$ 1,211,400.33
P & L EROSION CONTROL, INC.	\$ 1,043,566.68
AKCA, INC.	\$ 1,020,850.55
S & S CONSTRUCTION, INC.	\$ 978,111.20
PEEK SERVICE COMPANY, LLC	\$ 965,335.68
APEX CONTRACTING, INC.	\$ 813,543.00
AOS SPECIALTY CONTRACTORS, INC.	\$ 761,134.78
STAY ALERT SAFETY SERVICES, INC.	\$ 722,274.91
THE MILLER GROUP, INC.	\$ 686,130.02
WHAM BROTHERS CONSTRUCTION COMPANY, INC.	\$ 670,145.46
J.S. MYERS CO., INC.	\$ 624,984.76
LANIER CONSTRUCTION COMPANY, INCORPORATED	\$ 556,735.27
REPUBLIC CONTRACTING CORPORATION	\$ 541,075.10
ROADSCAPE NORTH FLORIDA, INC.	\$ 534,030.93
EVERETT DYKES GRASSING CO., INC.	\$ 453,698.19
DANE CONSTRUCTION, INC.	\$ 397,640.55
EDDINS ELECTRIC CO., INC.	\$ 366,927.50
ROAD CONSTRUCTION AHEAD, INC.	\$ 360,499.75
TRAFFIC MARKINGS, INC.	\$ 331,054.11
THOMAS BROS. NURSERY & LANDSCAPING CO.,INC.	\$ 308,932.22
LEE CONSTRUCTION CO.OF THE CAROLINAS, INC.	\$ 294,891.27
L & L CONTRACTORS, INC.	\$ 267,125.49
SADDLEBROOK CONSTRUCTION, INC.	\$ 256,191.62
MAR-KING, INC.	\$ 202,762.77
AMERICOAT PAINTING CO., INC.	\$ 160,648.11
REA CONSTRUCTION COMPANY	\$ 155,579.24
PALMETTO GRADING & DRAINAGE, INC.	\$ 154,205.16
CAROLINA PAVEMENT MARKINGS, INC.	\$ 129,547.55
PEEK PAVEMENT MARKING, LLC	\$ 125,021.07
HERNDON, INC., DWBE	\$ 119,127.86
THOMAS GRINDING, INCORPORATED	\$ 96,635.71
THRIFT BROTHERS, INC.	\$ 94,616.25
LYNNSTAR CONSTRUCTION COMPANY, INC. (DWBE)	\$ 74,758.97
LAZER CONSTRUCTION COMPANY, INCORPORATED	\$ 71,607.51
U. S. AZCON, INCORPORATED	\$ 55,801.32
ATLAS (FORMERLY MASTEC NORTH AMERICA)	\$ 47,948.34
W. C. ENGLISH, INCORPORATED	\$ 43,897.49
CAUSIE CONTRACTING, INC.	\$ 39,745.49
L- J, INCORPORATED	\$ 36,579.70
SANITARY PLUMBING CONTRACTORS, INC.	\$ 36,314.32
LANFORD BROTHERS CO INC	\$ 28,300.00
TRIPLETT-PEEK, INC.	\$ 27,291.02
C.B.D., INC.	\$ 25,875.00
V. H. P. ENTERPRISES, INC.	\$ 25,600.00
7 STAR CONSTRUCTION COMPANY, INCORPORATED	\$ 12,198.56
WORLD FIBER TECHNOLOGIES, INC.	\$ 8,913.05
VIASYS SERVICES, INC.	\$ 3,950.00
H.R. GARRETT, INC.	\$ 2,302.76
	 , -

total \$ 597,086,200.40