AGENCY NAME:	South Carolina School for the Deaf and the Blind								
AGENCY CODE:	H750	SECTION:	6						

2022 **Accountability Report**

SUBMISSION FORM

I have reviewed and approved the data submitted by the agency in the following templates:

- Data Template
 - o Reorganization and Compliance
 - o FY2022 Strategic Plan Results
 - o FY2023 Strategic Plan Development
 - o Legal
 - o Services
 - o Partnerships
 - o Report or Review
 - Budget
- **Discussion Template**

AGENCY DIRECTOR

Organizational Template

I have reviewed and approved the financial report summarizing the agency's budget and actual expenditures, as entered by the agency into the South Carolina Enterprise Information System.

The information submitted is complete and accurate to the extent of my knowledge.

AGENCY DIRECTOR (SIGN AND DATE):	SIGNATURE ON FILE	Signature Received: 9/12/2022 09:44
(TYPE/PRINT NAME):	Jolene L. Madison	
BOARD/ <u>CMSN</u> CHAIR (SIGN AND DATE):	SIGNATURE ON FILE	Signature Received: 9/12/22 09:44
(TYPE/PRINT NAME):	W. Scott Brawley	

AGENCY NAME:	South Carolina School for the Deaf and the Blind							
AGENCY CODE:	H750	SECTION:	6					

AGENCY'S DISCUSSION AND ANALYSIS

The South Carolina School for the Deaf and the Blind (SCSDB) was founded in 1849 and established with a purpose to provide specialized educational programming to a small number of students with hearing disabilities. Today, SCSDB serves students with sensory disabilities to include deaf/hard of hearing, blind/visual impairment, and sensory multi-disabled. SCSDB provides educational programming and services to students with sensory disabilities in South Carolina in order to assist these students to realize their maximum potentials through high quality educational programs, outreach services, and partnerships. In order to Embrace the Possibilities for every child, SCSDB serves children with sensory disabilities statewide. On campus, SCSDB provides a regular school day program for students. In addition to the instructional day program, SCSDB offers a full residential program to students that provides for the development of the whole child. Transportation is provided daily for local students. Additionally, residential student transportation is provided statewide to and from the home county to campus on a weekly basis. Students are picked up on Sunday afternoons and return home each Friday evening. Through Outreach Services, SCSDB provides statewide services in both education and accessibility. These services are offered in the local county to individuals with sensory disabilities, their families, and the professionals who serve them both directly and indirectly. In addition to the main campus in Spartanburg, Outreach Centers are located in Columbia and Charleston. The South Carolina School for the Deaf and the Blind is the state's specialized school for children with sensory disabilities.

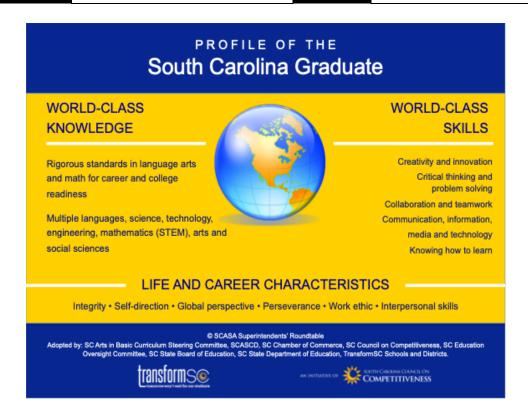
For SCSDB, the agency strategic plan is a long-term plan with goals that embody the critical areas in which SCSDB has identified for focus in order to accomplish the mission and vision of the agency.

• **Goal 1:** SCSDB will implement the *Profile of the SC Graduate* for students with sensory impairments by 2022.

H750

SECTION:

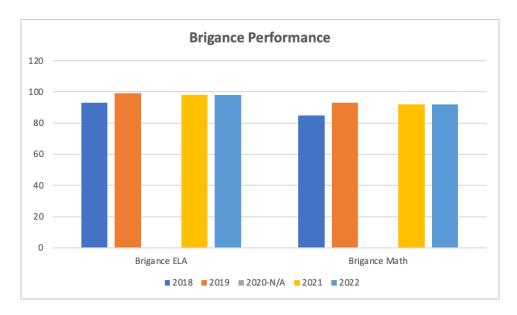
6



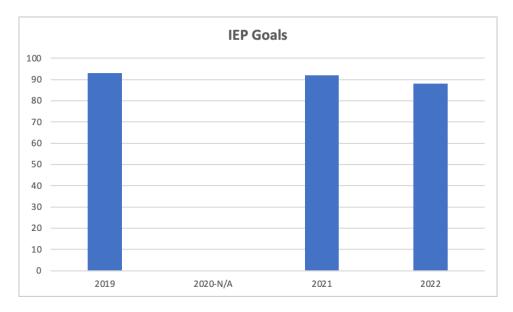
- Goal 2: SCSDB will ensure students are served in a safe environment on campus in order to realize their maximum successes through updated business continuity models by 2025.
- **Goal 3:** SCSDB Division of Outreach Services will be the statewide leader for individuals who are deaf, blind, or sensory multi-disabled through expanded Outreach Services.

Goal 1 Update:

The *Profile of the South Carolina Graduate* has provided a focus for Goal 1 as SCSDB has worked to implement this profile for students with sensory disabilities. SCSDB has continued to work to improve student skills in literacy, communication, written language, and mathematics. Under accountability measures established by the Education Oversight Committee, Brigance performance and Mastery of IEP goals continue to be measurement components for accountability. During the 2021-2022 school year, SCSDB maintained overall Brigance performance with 95% of students demonstrating gains. Student Brigance performance gains in English Language Arts maintained at 98%, and student Brigance performance gains in mathematics maintained at 92%. Despite student absences due to COVID-19 isolation and quarantine requirements, the large majority of SCSDB students continued to demonstrate overall growth.



In the area of IEP Goals, overall performance for students slightly decreased to 88% mastery during the 2021-2022 school year as noted below. Students mastered 91% of IEP goals in the area of English Language Arts and 85% of IEP goals in the area of Mathematics. It should be noted that the COVID-19 requirements for isolation and quarantine significantly impacted students' instructional time and continuity of learning. Despite opportunities for remote instruction, many SCSDB students struggle in the virtual format due to their unique accessibility needs.



In the area of work-based learning and student transition, SCSDB continues efforts to improve opportunities for students for adult life upon completion at SCSDB. In the area of work-based learning, 100% of SCSDB students in grades 9-12 participated in work-based learning experiences. These experiences include paid and unpaid work experiences, job shadowing, internships, etc. SCSDB has made great progress in expanding work-based learning experiences for students. Due to COVID-19, we have

AGENCY NAME:	South Carolina School for the Deaf and the Blind								
AGENCY CODE:	H750	SECTION:	6						

been limited in our ability to place students at off-campus sites as we work to ensure the health and safety of our students and staff. Instead, SCSDB focused work-based learning opportunities on campus and through virtual shadowing and training opportunities and will work with our partners and local businesses to explore additional opportunities that may be available and needed to support student growth in preparation for transition post completion at SCSDB. SCSDB will continue to partner with SC Vocational Rehabilitation, the SC Commission for the Blind, and the Department of Disabilities and Special Needs to support student growth and transition. In the area of student transition, 77% of students who graduated or exited in 2021 transitioned to placements one-year post completion. Under the accountability system, student transition focuses on student placement within the first year of completion to school, work, supported work environments, or other agency/local programs. This number is impacted by the fluctuating number of graduates in a given year as well as the ability to locate all students one year post-graduation. For example, one student was unable to be reached. Of the students reached, 83% are currently placed.

Goal 2 Update:

For Goal 2, SCSDB has continued to review and update business continuity models to ensure students are served in a safe environment. SCSDB now has a complete campus master plan from a facility study completed in 2019. This facility study evaluated current facilities and developed a long-range plan for facilities on campus. Currently, SCSDB recognizes a need for improved and updated dorm facilities, future plans for educational environments that are most conducive to learning, and upgrades to infrastructure and mechanical systems. SCSDB has worked to align the agency's Capital Project Improvement Plan to meet the recommendations from the campus master plan. SCSDB is completing the demolition phase of the master plan with the removal of Hall Dorm. Once this building is demolished this year, SCSDB will have removed all the buildings that did not first require a new building. We will continue to evaluate our priorities to determine next steps in plan implementation. SCSDB recognizes that future facilities will be dependent upon funding availability.

Additionally, SCSDB has reviewed the overall campus safety master plan. The plan has served and continues to serve the agency in emergency planning and emergency situations; however, SCSDB recognized the need to update the plan to ensure strategies include the most recent guidance and expertise in the area of school safety as well as annual guidance from the Department of Education and other experts in the field. Although this plan is now complete, SCSDB does recognize that regular updates will be required, especially in light of the Covid-19 Pandemic with medical and safety guidance changing almost daily. SCSDB will continue to provide focused training for students and staff in identified areas as well as future needs for training as a result of the pandemic. For campus safety, in recent years, SCSDB has expanded current safety/security coverage to allow for 24-hour staff to include school resource officers on second and third shifts in addition to a regular campus safety office. As SCSDB is a residential school, the expansion to 24-hour coverage adds an additional level of safety for the students served. Additionally, SCSDB has worked to align staff roles in relation to safety staff and security staff to ensure efficiency and effectiveness in the overall program. It is important to note that SCSDB has continued regular emergency drills this year for all types of situations and has expanded drills and evacuations during the residential setting.

SCSDB continues to properly conduct such emergency drills while adhering to SCDHEC guidelines for safety. SCSDB is prepared to transition to remote learning if circumstances arise in order to protect the

AGENCY NAME:	South Carolina School for the Deaf and the Blind								
AGENCY CODE:	H750	SECTION:	6						

safety and health of students and staff. Additionally, SCSDB has been approved as an e-Learning site in the event that school must be closed due to inclement weather or other emergencies. We have implemented a Learning Management System (CANVAS) to allow students access to teachers and instructional materials in a virtual format. Mifi devices have been secured for students who do not have reliable internet in their homes. As we transition to the 2022-2023 school year, SCSDB is reopening sports, off-campus activities, and visitors, all of which were suspended during the pandemic.

Goal 3 Update:

For SCSDB, Goal 3 focuses on the Division of Outreach Services and provides strategic targets to meet the needs of children with sensory disabilities across South Carolina. The Division of Outreach Services is a key component for SCSDB in meeting the overall agency mission and vision, and through this division, SCSDB provides services to children and their families in their local communities across the state. Program focus under Goal 3 includes Statewide Early Intervention Services, Statewide Blind and Visually Impaired Education Services, Statewide Deaf and Hard of Hearing Education Services, Statewide Interpreting Services, and supporting accessibility to instructional materials from children in South Carolina through the Braille Production Center.

In recent years, SCSDB has made great strides in rebranding Statewide Early Intervention Services. Traditionally, Early Intervention Services has provided support to children and their families from birth to age 3. However, in recent years, SCSDB has expanded services to include children up to age 6. SCSDB continues to serve over 500 children statewide each year. Due to COVID, SCSDB Early Intervention Services adapted and transitioned to provide much needed services to children and their families through alternate methods to assure safety of all stakeholders. Families were supported through the most effective method to include but not limited to FaceTime sessions, emails, phone calls, Zoom meetings, and so on. Under the Department of Health and Human Services for such programs, telehealth processes, and Medicaid billing, SCSDB followed said guidance to ensure compliance with provision of these needed services. Additionally, continued training was provided to staff in order to keep abreast of current trends and best practices for children with sensory disabilities.

This past year, Statewide Blind and Visually Impaired Education Services supported 353 children across South Carolina. Children received services in 46 school districts. In addition to services provided by teachers of the visually impaired, Orientation and Mobility services were provided to 110 children in school districts and an additional 45 children on campus. SCSDB served 19 Access Technology students and 25 Project Magnify students. Statewide Deaf and Hard of Hearing Education Services provided services to 197 students this past year across the South Carolina. Children received services in 25 school districts.

As both of the above programs work in sync with local school districts to provide much needed services for children with sensory disabilities, SCSDB Division of Outreach Services accommodated the needs of individual students and the modalities of learning while impacted by COVID-19. Although models varied, each teacher and service provider worked closely with each district to provide services through either a virtual, in-person, or hybrid model. For the upcoming school year, SCSDB Division of Outreach Services will continue to support local school districts and will be able to accommodate face to face, hybrid, and virtual learning dependent upon the need to individual school districts at any given point in time.

AGENCY NAME:	South Carolina School for the Deaf and the Blind								
AGENCY CODE:	H750	SECTION:	6						

In the area of Interpreting Services, in recent years, SCSDB has committed to one full-time staff interpreter for the Charleston/Low Country region, one full-time interpreter for the Columbia/Midlands region, and three full-time interpreters for the Spartanburg/Upstate region. Additionally, in order to meet interpreting needs, SCSDB has typically utilized 15 contract interpreters throughout the state. In addition to face-to-face interpreting, SCSDB has worked to meet interpreting needs through the expansion of technology in interpreting. Video phones are available on the main campus in Spartanburg and in Outreach office, in order to take advantage of federally funded video relay services to access on-demand interpreting services as needed for IEP and other critical academic related meetings conducted over the phone. This has freed up resources to cover requests which require an interpreter to be physically present.

In order to increase opportunities for accessibility, SCSDB offered 39 American Sign Language classes this past year. Participants included 42 staff members and 166 outside participants from the community. The American Sign Language Department at SCSDB successfully implemented virtual American Sign Language classes this past year and will offer both in-person and virtual classes this next school year.

Other information from the Division of Outreach Services includes the following:

- Kelly's Kids served 15 children this past school year.
- SCSDB served 13 children through Little Locomotives as part of Early Intervention Services
- 40 trainings and workshops were provided by the Deaf-Blind Project
- 158 children are registered with the Deaf-Blind Project
- The Instructional Materials Center served 310 children to have accessible materials this past year
- The Braille Production Center produced 75,206 pages of Braille this past year
- The Braille Production Center produced 14,963 tactile graphics this past year

The Division of Outreach Services also includes an early childhood education program, Kelly's Kids, on the main campus in Spartanburg, South Carolina. This program serves children ages 0 up to age 3 on a daily basis during the school year. This program is in partnership with Spartanburg County First Steps and is limited to children in Spartanburg County. This past year, 15 children were served through Kelly's Kids. SCSDB is investigating the feasibility of continuing this partnership. Currently, the majority of the children served through Kelly's Kids do not have an identified sensory loss. In order to reach more children and families needing specialized supports in the areas of deafness and blindness, SCSDB is researching options for providing the birth to age 3 programs in each of the three school programs with the sole focus on children who are deaf or blind.

Risk Management and Mitigation Strategies

SCSDB's failure to achieve the agency's mission limits opportunities for children with sensory disabilities in South Carolina. The educational objectives at SCSDB are developed using the general educational standards provided through the SC Code of Laws and the interpretation of those statutes by the SCDOE. These objectives focus on continual improvement in SCSDB's ability to provide the highest quality educational programs for the deaf, blind and multi-sensory disabled children that are served throughout the state. Failure to meet these objectives would negatively impact educational services to children.

AGENCY NAME:	South Carolina School for the Deaf and the Blind								
AGENCY CODE:	H750	SECTION:	6						

SCSDB continually seeks assistance and guidance from the SCDOE to eliminate any negative impacts. The expansion of Outreach Services has allowed SCSDB to meet the growing need for services across South Carolina. Additionally, the campus master plan will allow SCSDB to develop a long-range plan for facilities and infrastructure. This plan is needed to avoid reactive repairs and to provide a safe, accessible, and conducive learning environment for the children served.

AGENCY NAME:	South Carolina School for the Deaf and the Blind								
AGENCY CODE:	H750	SECTION:	6						

South Carolina School for the Deaf and the Blind

Board of Commissioners

The SCSDB Foundation CEO Sam Hook President Jolene Madison

		J			1	
Chief Information Officer Trad Robinson	Education Services Director Dee Stark	Special Education Services Director Kristi Harding	Residential Life Director John Reynolds	Chief of Staff and Operations Scott Ramsey	Outreach Services Director Scott Falcone	Fine Arts Director Josh Padgett
Power School Coordinator Debi Carden	Applied Academic Center Principal Cherie Winkler	Special Education Coordinator Mindy Connolly	Residential Life Associate Director Michael Marts	Chief Financial Officer Ben Riddle	Vision Consultant/ Principal of Vision Services Marty McKenzie	Music Teacher Carrie Page
Public Information Staff DeDe Ward	Blind Education Principal Valerie Feiling	Nursing Administrator Meredith Revan	Residential Life Associate Director Josh Joseph	Director of Facilities and Transportation Joe Walker	Interpreting Services and ASL Program Manager Eric Weber	Music Teacher Tamara Costa
Administrative Assistant Dorothy Bevill	Cedar Springs Academy Principal Sarah Davis	Student Transition Coordinator Darryl Goodwin	Residential Life Associate Director Alesha Mohrmann	President's Office Administrative Coordinator Mary Hayes	Early Intervention Program Manager Elaine Gentry	Art Teacher Elizabeth List
Audio-Visual Specialist Regina Hamilton	Deaf Education Principal Keith Van Fossen	School Psychologists David Clough Tracy Krout-Watson Susan Pfister Cartwright	Residential Life Associate Director Latarsha Durrah	Campus Events/Community Coordinator Loreta Dylgjeri	Principal of Deaf/HH Services Kelly Birmingham	Art Teacher Christopher Turne
Information Technology Manager Tim Smith	Data and Special Projects Manager Le'Tesha Gray	Assistive Technology Coordinator Allison Tracy	Residential Life Associate Director Delbert Means	Public Safety Director Jamie Elam	Kelly's Kids Center Director Kristin Milner	Art Teacher Laura Elia
Technology Integration Specialist Elizabeth Osment	Curriculum and Assessment Coordinator Gabi Wriborg	Records/Family Support Specialist Tammy Johnson	Residential Life Associate Director Brian Wagner	HR Director and EEO Coordinator Monique Mosley	Instructional Resources Program Manager Jill Ischinger	
	Guidance Counselor Ashley Gibbs	Medicaid Administration Coordinator Tracey Sommers	Residential Life Associate Director Sherri Gory	Campus Security Staff/Welcome Center Milan Popat, Lead Erin Waaser	Administrative Assistant/Supervisor Arlyn Yant	
		School-Based Mental Health Counselor Jameka Moses	Administrative Assistant Barbara Fay	Joey Hines Robyn Adams	Access Technology and Outreach Contracts Program Manager Clay Jeffcoat	
		Audiologist Pam Brown	Recreational Coordinator Antiwan Tate		DHH of Hearing Consultant/Deaf Blind Project Program Robert Hill	
			Director of Athletics Michael Sims		Visual Language Services Director Arlene Gunderson	
				l		I

Reorganization and Compliance

as submitted for the Accountability Report by:

Primary Contact

H750 - SCHOOL FOR THE DEAF & BLIND

First Name	Last Name	Role/Title		Email Address		Phone		
Jolene	Madison	President		jmadison@scsdb.o	rg	864-577-7500		
Secondary Con								
First Name	Last Name	Role/Title		Email Address		Phone		
Scott	Ramsey	Chief of Staff and Ope	erations	sramsey@scsdb.org	g	864-577-7522		
Agency Mission					Adopted in:	2009		
	outh Carolina School for thorograms, outreach services.	e Deaf and the Blind (SCSD, and partnerships.	OB) is to ensure that the	he individuals we se	rve realize maximus	n success through high		
Agency Vision					Adopted in:	2012		
	he future is to be the statew	vide leader in education and	accessibility for indi-	viduals who are deaf				
Recommendation	ons for reorganizatio	n requiring legislative	e change:					
None								
·	· ·	eorganization to divis	and the second second	its, or programs	to allow the ag	gency to operate		
more effectively	and efficiently in the	e succeeding fiscal ye	ar:					
None								
Significant even	its related to the agei	ncy that occurred in F	Y2022					
Desc	ription of Event	Start	End	Agency Meas	sures Impacted	Other Impacts		
n/a								
	egislative Services A	C. Code Ann. § 2-1-22 gency for publication				Yes		
Reason agency is or applicable)	nt of compliance: (if							
to the Departme	ent of Archives and F 80) and the South Ca	ious requirements to History? See the Publ rolina Uniform Elect	lic Records Act ((S.C. Code Ann	. § 20-1-10	Yes		
Does the law all	ow the agency to pro	mulgate regulations?				No		
Law number(s) whi	ch gives the agency the lgate regulations:							
Has the agency	promulgated any reg	gulations?				No		
	compliance with S.C f its regulations ever	C. Code Ann. § 1-23-1 y five years?	20 (J), which red	quires an agenc	y to conduct a	Yes		
		<u> </u>	nization and Compliance	Section)				

Strategic Plan Results

FY2022

as submitted for the Accountability Report by:

Goal 1 SCSDB will implement the Profile of the SC Graduate for students with sensory impairments by 2022.

Goal 2 SCSDB will ensure students are served in a safe environment on campus in order to realize their maximum success through updated business continuity models by 2025.

Goal 3 SCSDB Division of Outreach Services will be the statewide leader for individuals who are deaf, blind, or sensory multi-disabled through expanded Outreach Services.

H750 - SCHOOL FOR THE DEAF & BLIND

Perf.						ъ							C. C. F. L.I.D.	
Measure Number	Description	Base	Target	Actual	Value Type	Desired Outcome	Time Applicable	Calculation Method	Data Source	Data Location	Stakeholder Need Satisfied	Primary Stakeholder	State Funded Program Number Responsible	Notes
1.1	100% of SCSDB will meet World Class	Knowledge ar		ives by 2022.						State Objective:	Education, Training, and Hu			
1.1.1	100% of SCSDB students will meet	0.96	1	0.95	Percent	Maintain	State fiscal year	number of students who meet	Brigance	SCSDB Dashboard	Provides focused data on	Students served	0200.150000.000;	Despite student absences due to
	Brigance goals in English Language		-				,	Brigance goals in English	Results/SCSDB		student performance.		0201.10000.000;	COVID-19 isolation and quarantine
	Arts and Mathematics.							Language Arts and	Dashboard/State		•		0202.050000.000;	requirements, the large majority of
								Mathematics / total number of	Report Card				0302.000000.000;	SCSDB students continued to
								students tested	-				0100.010000.000;	demonstrate overall growth
													0400.000000.000;	
													0600.000000.000;	
													9500.050000.000	
					_									
	100% of SCSDB students will meet Individual Education Plan (IEP) goals.	0.93	1	0.88	Percent	Maintain	State fiscal year	number of students who meet Individual Education Plan	IEP Results/SCSDB Dashboard/State	SCSDB Dashboard	Provides focused data on student performance.	Students served	0200.150000.000; 0201.10000.000;	COVID-19 requirements for isolation and quarantine significantly impacted
	individual Education Flan (IEF) goals.							(IEP) goals / total number of	Report Card		student performance.		0202.050000.000;	students' instructional time and
								students with IEP goals	report cura				0302.000000.000;	continuity of learning.
													0100.010000.000;	g
													0400.000000.000;	
													0600.000000.000;	
1.1.2													9500.050000.000	
1.2	100% of SCSDB students will be afford	led World Clas	ss Opportunitie	s by 2020.						State Objective:	Education, Training, and Hu			
1.2.1	A transition plan (post completion plan) will be developed for all students.	1	1	1	Percent	Maintain	State fiscal year	number of students with a transition plan / total number	SCSDB Dashboard/State	SCSDB Dashboard	Provides focused data on student performance.	Students aged 13+	0200.150000.000; 0201.10000.000;	
	will be developed for all students.							of students age 13+	Report Card		student performance.		0201.10000.000;	
								of students age 131	Report Card				0302.000000.000;	
													0100.010000.000;	
													0400.000000.000;	
													0600.000000.000;	
													9500.050000.000	
	SCSDB will collaborate to improve	0.93	1	0.77	Percent	Maintain	State fiscal year	number of students placed	SCSDB	SCSDB Dashboard	Provides focused data on	Exited students	0200.150000.000;	This percentage includes students
	placement opportunities for students post		-					(work, school, VR, etc.) one	Dashboard/State		student performance.		0201.10000.000;	who age out of our non-graded
	school completion.							year post-exit/total number of	Report Card		*		0202.050000.000;	alternate curriculum program. This
								students exited					0302.000000.000;	number is impacted by the fluctuating
													0100.010000.000;	number of graduates in a given year
													0400.000000.000; 0600.000000.000;	as well as the ability to locate all students one year post-graduation. For
													9500.050000.000	example, one student was unable to
													3300.030000.000	be reached. Of the students reached,
														83% were placed.
1.2.2														
1.3	SCSDB students will be afforded skills	development ii	n World Class	Characteristics				•		State Objective:	Education, Training, and Hu	•		
1.3.1	SCSDB will provide work-based learning experiences for students.	1	1	1	Percent	Maintain	State fiscal year	number of high school students participating in work-based	SCSDB Dashboard/State	SCSDB Dashboard	Provides focused data on student performance.	High school students	0200.150000.000; 0201.10000.000;	
I	rearming experiences for students.]	learning opportunities/total	Report Card		student performance.		0201.10000.000;	
								number of high school students	report card				0302.000000.000;	
								~					0100.010000.000;	
													0400.000000.000;	
1													0600.000000.000;	
													9500.050000.000	
	SCSDB will provide expanded learning	1	1	1	Percent	Maintain	State Fiscal Year	number of high school students	SCSDB	SCSDB Dashboard	Provides focused data on	High school students	0200.150000.000;	
	opportunities for students through Career						(July 1 - June 30).	participating in CTE	Dashboard/State		student performance.	-	0201.10000.000;	
	and Technology Education Programs.							opportunities/total number of	Report Card				0202.050000.000;	
								high school students					0302.000000.000;	
İ		1		1			Ì						0100.010000.000; 0400.000000.000;	
													0400.000000.000; 0600.000000.000;	
122													9500.050000.000	
1.3.2	SCSDB will develop and implement a M	l Aaster Campus	s Safety Plan.				l			State Objective:	Maintaining Safety, Integrity	and Security		
2.1.1	SCSDB will provide facilities that are	0.1	0.33	0.33	Percent	Complete	Other	Percent of master plan	Master Plan	Office of Chief of	Affords needed information	Students, families, staff	0100.010000.000;	
	safe and conducive to learning for				Complete	•]	completed, as assessed by the		Staff	for future planning to ensure		0600.000000.000;	
1	sensory impaired learners in accordance							agency.			efficiency and effectiveness.		9500.050000.000	
	to the campus master plan.	1		1]							

Perf. Measure						Desired							State Funded Program	
Number	Description	Base	Target	Actual	Value Type	Outcome	Time Applicable	Calculation Method	Data Source	Data Location	Stakeholder Need Satisfied	Primary Stakeholder	Number Responsible	Notes
2.1.2	SCSDB Staff will complete required training related to Covid 19.	0	1	1	Percent	Complete	Calendar Year (January 1 - December 31)	number of staff completing required training / total number of staff	HR Data	Human Resources	Direct benefit to agency staffimproved understanding of COVID safety protocols	Agency staff	0100.010000.000; 0200.150000.000; 0201.10000.000; 0202.050000.000; 0400.000000.000	
2.2	SCSDB will provide safety related train	ning for studen	ts and staff me	mbers on an an	nual basis.		l			State Objective:	Maintaining Safety, Integri	ty and Security		
2.2.1	SCSDB will provide emergency training for staff.	1	1	1	Percent	Complete	Calendar Year (January 1 - December 31)	number of staff completing required training / total number of staff	HR Data	Human Resources	Direct benefit to agency staff—improved understanding of safety protocols	Agency staff	0100.010000.000; 0200.150000.000; 0201.10000.000; 0202.050000.000; 0400.000000.000	
2.2.2	SCSDB will provide emergency training for students.	1	1	1	Percent	Complete	Calendar year	number of students completing required training / total number of students	SCSDB Dashboard	SCSDB Dashboard	Provides information to ensure safety of students	Students served	0100.010000.000; 0200.150000.000; 0201.10000.000; 0202.050000.000; 0400.000000.000	
3.1	Provide Quality Statewide Early Interv	ention Services	s for children w	ith sensory dis	abilities in SC.					State Objective:	Education, Training, and H	uman Development		
3.1.1	Early Intervention Services will be provided to meet the needs of children with sensory disabilities in SC.	543	555	616	Count	equal to or greater than	State fiscal year	Total number of children served	SCSDB Dashboard	SCSDB Dashboard	Provides information on services and supports.	Birth to age 5 children with sensory disabilities in SC and their families	0100.010000.000; 0504.010000.000; 9500.050000.000	Exceeded target
3.1.2	Outreach Services will improve average customer satisfaction in the area of Early Intervention.	0.998	1	1	Percent	Maintain	State fiscal year	Number of positive responses	SCSDB Dashboard		Provides information on services and supports.	Families of birth to age 5 students with sensory disabilities in SC	0100.010000.000; 0504.010000.000; 9500.050000.000	
3.2	Provide Quality Statewide Vision Outro									State Objective:	Education, Training, and H			
3.2.1	Outreach Vision Services will be provided to meet the demands of local school districts.	309	305	353	Count	equal to or greater than	State fiscal year	Total number of children served	SCSDB Dashboard	SCSDB Dashboard	Provides information on services and supports.	Local school districts	0100.010000.000; 0504.010000.000; 9500.050000.000	Exceeded target
3.2.2	Outreach Services will improve average customer satisfaction in the area of Vision Outreach Services.	1	1	1	Percent	Maintain	State fiscal year	# of agree/strongly agree surveys results/total number of surveys returned	SCSDB Dashboard	SCSDB Dashboard	Provides information on services and supports.	Local school districts	0100.010000.000; 0504.010000.000; 9500.050000.000	
3.3	Provide Quality Statewide Deaf and Ha	rd of Hearing	Outreach Serv	ices for childre	n with sensory	disabilities in S	SC .			State Objective:	Education, Training, and H	uman Development		
3.3.1	Outreach Deaf and Hard of Hearing Services will be provided to meet the demands of local school districts.	128	135	197	Count	equal to or greater than	State fiscal year	Total number of children served	SCSDB Dashboard	SCSDB Dashboard	Provides information on services and supports.	Local school districts	0100.010000.000; 0504.010000.000; 9500.050000.000	Exceeded target
3.3.2	Outreach Services will improve average customer satisfaction in the area of Deaf and Hard of Hearing Services.	0.89	1	1	Percent	Maintain	State fiscal year	# of agree/strongly agree surveys results/total number of surveys returned	SCSDB Dashboard	SCSDB Dashboard	Provides information on services and supports.	Local school districts	0100.010000.000; 0504.010000.000; 9500.050000.000	
3.4	Provide Quality Statewide Interpreting				State Objective:	Education, Training, and H								
3.4.1	Interpreting Services will be provided to meet the number of interpreting requests.	2926	3600	2391	Count	equal to or greater than	State fiscal year	Total number of interpreting hours provided	SCSDB Dashboard	SCSDB Dashboard	Provides information on services and supports.	Local school districts, community, and campus programs	0100.010000.000; 0504.010000.000; 9500.050000.000	Due to COVID-19, state-wide requests for interpreting services decreased as meetings/trainings were postponed.
3.4.2	Outreach Services will improve average customer satisfaction in the area of Interpreting Services.	1	1	1	Percent	Maintain	State fiscal year	# of agree/strongly agree surveys results/total number of surveys returned	SCSDB Dashboard	SCSDB Dashboard	Provides information on services and supports.	Local school districts, community, and campus programs	0100.010000.000; 0504.010000.000; 9500.050000.000	

Strategic Plan Development

as submitted for the Accountability Report by

H750 - SCHOOL FOR THE DEAF & BLIND

Goal 1 Enhance recognition and marketing of SCSDB

Goal 2 Operate a residential campus enhancing students' holistic development

Goal 3 Provide exceptional educational programming specific to students with sensory loss

 $\textbf{Goal 4} \qquad \text{Expand outreach services for individuals who are deaf, blind, or sensory multi-disabled}$

Goal 5 Implement campus master plan

Part	Perf.												0	
Section of the control of the cont		Description	Rase	Target	Value Type		Time Applicable	Calculation Method	Data Source	Data Location	Stakeholder Need Satisfied	Primary Stakeholder		Notes
Section of contract residency would have been contracted and contract and contrac	1.1					Outcome	тине террисиоте	Careanaton Method	Data Source			<u>.</u>	- rumber responsible	Title 3
spersy suches and minimate in any suppress pulses are such standing states. Particular amounts being states B	111		0	1		Complete	State Fiscal Year	Percent of project complete	Department records		, 0,		0100 010000 000	
Internation Process	*****		Ü	•		Complete	Diate Fiber Fear	recent of project complete	Department records			r aremo, starr, community		
Secure person and anticological content of the co		information			-									
Secure person and anticological content of the co														
Committee post in the process of post of state from the post of post of the committee post			0	0		Complete	State Fiscal Year	Percent of project complete	Department records			Parents, staff, community		
1.1		social media platforms.			complete					Technology records			9500.050000.000	
Second waterweak strongly social models 10 10 Cent Epiged to we Second Models And Reference of project on the project of the pr	1.1.2										Vision			
Secure public and recording and professional security and profession		Increase awareness through social media	10	10	Count	Equal to or	State Fiscal Year	Number of social media posts	Social Media data	Information	Awareness and engagement	Parents, staff, community	0100.010000.000	
1.2 Count configuration and posteriors 2 4 Count State Fixed Year State Fix								,				,,		
Committy resolution Committee	1.1.3	•				_								
Technology records Coll. 100000000000000000000000000000000000	1.2	Increase use of print marketing and pu	blications		•					State Objective:	Education, Training, and H	uman Development		
Comparison of the Comparison	1.2.1	Continue development of parent and	2	4	Count	Count	State Fiscal Year	Number of publications	Department records	Information	Awareness and engagement	Parents, staff, community	0200.150000.000;	
Increase public ads including billiverses. It I Count Equal to or good friend Year State Friend Year S		community newsletter								Technology records				
Department records Departm														
Decrease public add including billhouseds 1 1 Count grater than State Fixed Year Number of public adds Department records Information Telluristic present Parents, staff, community 950,000,000,000 950,000,000,000														
Increase public ask including billboards, and the advertisements, medial (radio T1) good gians. 1														
Information public advisionments, melia (advisionments, melia) [advisionments, melia (advisionments, melia) [advisionments, melia) [advisionments, melia] [advis														
Increase pelicis de inciding billbook, and incident pillbook, and incident pillbook, and incident pillbook, and incident pillbook. The protect has been protected by the protect has been protected by the protect														
Technology records Part		Increase public ade including hillboards	1	1	Count	Equal to or	State Figural Vent	Number of public ade	Danartmant racords	Information	Awareness and angagement	Paranta staff community		
Part			1	1	Count		State Fiscal Teal	Number of public aus	Department records		Awareness and engagement	r arents, starr, community		
1.2 Develop retrainment plan and materials to reach students who would benefit from SOBB services 1.1 Increase exposure at attended meeting and conference by education services personal 2 10 Count greater than greater than greater than personal 2 10 Count greater than personal 2 10 Count greater than greater than greater than greater than greater than proximate at the personal 2 10 Count greater than greater tha						greater than				reemology records			9300.030000.000	
1.3.1 Develop recreatingent plan and materials to recent students who would braneft from SCDB services and conferences by obsention services personal conference by obsention services personal conference by obsential parent awareness and engagement prents, students, cummunity and Special Education Services date records Department records Education Services and engagement prents, students, cummunity and Special Education Services date records		(
1.3.1 Increase exponer at statewide menting resembly and confirmations by obtained and inference by obtained arrives presented of a discontinuous presented presentations and confirmations by obtained and confirmations are also as a confirmation of the conf	1.2.2													
mad conference by education services personnel mad Special Education Services data records Control	1.3	Develop recruitment plan and material	s to reach stude	ents who would	d benefit from S	SCSDB service	s			State Objective:	Education, Training, and H	uman Development		
personnel Personnel Perso	1.3.1		2	10	Count		State Fiscal Year	Number of presentations	Department records		Awareness and engagement	Parents, students, community		
Increase potential parcett awareness through artendance/exhibits at parent-focused events state-order focused events focus order focus						greater than								
Increase potential purceal awareness Increase students existed events state-wide Increase students purcicipation on athletic teams, clubs, and organizations, by previously previously interest and abilities Increase students purcicipation on athletic teams, clubs, and organizations, by previously opportunities that support attacked interests and abilities Increase students purcicipation on athletic teams, clubs, and organizations, by previously opportunities that support attacked interests and abilities Increase students purcicipation on athletic teams, clubs, and organizations, by previously opportunities that support attacked interests and abilities Increase students purcicipation on athletic teams, clubs, and organizations, by previously opportunities that support attacked interests and abilities Increase students purcicipation on athletic teams, clubs, and organizations, by previously opportunities that support attacked interests and abilities Increase students purcicipation on athletic teams, clubs, and organizations, by previously opportunities that support attacked interests and abilities Increase students purcicipation on athletic teams, clubs, and organizations, by previously opportunities that support attacked interests and abilities Increase students purcicipation on athletic teams, clubs, and organizations, traiting, and Human Devolopment Increase students purcicipation on athletic teams, clubs, and organizations, traiting, and Human Devolopment Increase students purcicipation on athletic teams, clubs, and organization organizations, traiting, and Human Devolopment		personnel												
Increase potential parent awareness through attendance exhibits at parent-focused events attended control of the control of th										data records				
Community Lisison Community Lisison Community Lisison Equal to or greater than Count Equal to or greater than														
Increase potential parent awareness through attendance exhibits at parent-focused events state-wide Increase potential parent awareness and engagement focused events state-wide Increase state-wide Increase spotential parent awareness and engagement focused events state-wide Increase state-wide Increase state-wide Increase state-wide a care care care care care care care c														
Increase potential purent avarences through attendance cochibits at parent focused events state-wide 1.3.2														
through attendance/exhibits at parent-focused events state-wide 1.3.2		Increase potential parent awareness	4	4	Count	Equal to or	State Fiscal Year	Number of events attended	Department records	Community Liaison	Awareness and engagement	Parents, students, community	0200.150000.000:	
2.1.1 Increase student interests and abilities 2.1.2 Increase extracurricular arts-based programs 2.1.2 Increase extracurricular arts-based programs 2.1.3 Increase extracurricular arts-based programs 2.1.4 Increase extracurricular arts-based programs 2.1.5 Increase extracurricular arts-based programs 2.1.6 Increase extracurricular arts-based programs 2.1.7 Increase extracurricular arts-based programs 2.1.8 Increase extracurricular arts-based programs 2.1.9 Increase extracurricular arts-based programs 2.1.1 Increase extracurricular arts-based programs 2.1.2 Increase extracurricular arts-based programs 2.1.3 Increase extracurricular arts-based programs 2.1.4 Increase extracurricular arts-based programs 2.1.5 Increase extracurricular arts-based programs 2.1.6 Increase extracurricular arts-based programs 2.1.7 Increase extracurricular arts-based programs 2.1.8 Increase extracurricular arts-based programs 2.1.9 Increase extracurricular arts-based programs 2.1.1 Increase extracurricular arts-based programs 2.1.2 Increase extracurricular arts-based programs 2.1.3 Increase extracurricular arts-based programs 2.1.4 Increase extracurricular arts-based programs 2.1.5 Increase extracurricular arts-based programs 2.1.7 Increase extracurricular arts-based programs 2.1.8 Increase extracurricular arts-based programs 2.1.9 Increase extracurricular arts-based programs 2.1.1 Increase extracurricular arts-based programs 2.1.2 Increase extracurricular arts-based programs 2.1.3 Increase extracurricular arts-based programs 2.1.4 Increase extracurricular arts-based programs 2.1.5 Increase extracurricular arts-based programs 2.1.7 Increase extracurricular arts-based programs 2.1.8 Increase extracurricular arts-based programs 2.1.9 Increase extracurricular arts-based programs 2.1.1 Increase extracurricular arts-based programs 2.1.2 Increase extracurricular arts-based programs 2.1.3 Increase extracurricular arts-based programs 2.1.4 Increase extracurricular arts-based programs 2.1.5 Increase extracu			•	·								,,,		
2.1 Conduct extracurricular activities for a wide range of ages, interests, and ability levels 2.1.1 Increase student participation on abhletic teams, clibs, and organizations, by providing opportunities that support student interests and abilities 2.1.2 Increase extracurricular arts-based programs 2.1.2 Increase extracurricular arts-based programs 2.1.3 Increase extracurricular arts-based programs 2.1.4 Increase interests, and ability levels 2.1.5 State Fiscal Year greater than greater t		focused events state-wide				_							0202.050000.000;	
2.1 Conduct extracurricular activities for a wide range of ages, interests, and ability levels 2.1.1 Increase student participation on athletic teams, clubs, and organizations, by providing opportunities that support student interests and abilities 2.1.2 Increase extracurricular arts-based programs 2.1.2 Increase extracurricular arts-based programs 2.1.3 Increase extracurricular arts-based programs 2.1.4 Increase extracurricular arts-based programs 2.1.5 Increase extracurricular arts-based programs 2.1.6 Increase extracurricular arts-based programs 2.1.7 Increase extracurricular arts-based programs 2.1.8 Increase extracurricular arts-based programs 2.1.9 Increase extracurricular arts-based programs 2.1.0 Increase extracurricular arts-based programs 2.1.1 Increase extracurricular arts-based programs 3.1														
2.1 Conduct extracurricular activities for a wide range of ages, interests, and ability levels 2.1.1 Increase student participation on athletic teams, clubs, and organizations, by providing opportunities that support student interests and abilities 2.1.2 Increase extracurricular arts-based programs 2.1.2 Increase extracurricular arts-based programs 2.1.3 Increase extracurricular arts-based programs 2.1.4 Increase extracurricular arts-based programs 2.1.5 Increase extracurricular arts-based programs 2.1.6 Increase extracurricular arts-based programs 2.1.7 Increase extracurricular arts-based programs 3.1.8 Equal to or greater than greater than programs offered 4.1.7 Increase extracurricular arts-based programs 4.1.8 Equal to or greater than programs offered 5.1.8 Equal to or greater than participating 5.1.8 Equal to or greater than participating 6.1.8 Equal to or greater than participating 7.1.8 Equal to or greater than participating 8.1.8 Equal to or greater than participation and the participation on athletic teams, clubs, and greater than participation on athletic teams, clubs, and greater than participation on athletic teams, clubs, and greater than participation on athletic teams, clubs, and depth and participation on athle														
2.1.1 Conduct extracurricular activities for a wide range of ages, interests, and ability leves 2.1.1 Increase student participation on athletic student interests and abilities 2.1.2 Increase extracurricular arts-based programs 2.1.3 Increase extracurricular arts-based programs 2.1.4 Increase extracurricular arts-based programs 2.1.5 Increase extracurricular arts-based programs 2.1.6 Increase extracurricular arts-based programs 2.1.7 Increase extracurricular arts-based programs 2.1.8 Increase extracurricular arts-based programs 2.1.9 Increase extracurricular arts-based programs 2.1.1 Increase extracurricular arts-based programs 2.1.2 Increase extracurricular arts-based programs 2.1.2 Increase extracurricular arts-based programs 2.1.3 Increase extracurricular arts-based programs 2.1.4 Increase extracurricular arts-based programs 2.1.5 Increase extracurricular arts-based programs 2.1.6 Count programs 2.1.7 Count programs 2.1.8 Increase extracurricular arts-based programs officed 2.1.8 Increase extracurricular arts-based programs officed 3.2 Count programs 4.2 Count programs 4.2 Count programs 5.2 Count programs officed 5.2 Count programs 5.2 Cou														
2.1.1 Increase student participation on athletic teams, clubs, and organizations, by providing opportunities that support student interests and abilities 2.1.2 Increase extracurricular arts-based programs 2.1.2 Increase extracurricular arts-based programs 2.1.3 Increase extracurricular arts-based programs 2.1.4 Increase extracurricular arts-based programs 2.1.5 Increase extracurricular arts-based programs 2.1.6 Conduct extracurricular arts-based programs 2.1.7 State Fiscal Year greater than lead to organize that the participating arts-based programs offered 2.1.8 Increase extracurricular arts-based programs 2.1.9 Increase extracurricular arts-based programs 3.1.0 Equal to organize that the programs offered are percent of students and ability level. 3.1.1 Equal to organize that the program offered are percent of students and abilities 4.1.2 Increase extracurricular arts-based programs 4.1.3 Increase extracurricular arts-based programs 5.1.4 Equal to organize that the program offered are percent of students and abilities 5.1.4 Education, Training, and Human Development 6.200,150000,000; 6.201,10000,000; 6.202,050000,000; 6.201,10000,000; 6.202,050000,000; 6.200,150000,000;														
2.1.1 Increase student participation on athletic teams, clubs, and organizations, by providing opportunities that support student interests and abilities 2.1.2 Increase extracurricular arts-based programs 2.1.3 Increase extracurricular arts-based programs 3.5 State Fiscal Year participating participating Attendance reports records 4.5 State Fiscal Year participating Percent of students participations participat	1.3.2									64-4011	F.I	D	2200.020000.000	
teams, clubs, and organizations, by providing opportunities that support student interests and abilities 2.1.2 Increase extracurricular arts-based programs 3.1.2 Increase extracurricular arts-based programs 4.1.2 Increase extracurricular arts-based programs 5.1.2 Increase extracurricular arts-based programs 5.1.2 Increase extracurricular arts-based programs 6.1.3 Increase extracurricular arts-based programs offered 6.1.4 Increase extracurricular arts-based programs offered 7.1.2 Increase extracurricular arts-based programs offered 8.1.3 Increase extracurricular arts-based programs offered 8.2 Increase extracurricular arts-based programs offered 8.3 Increase extracurricular arts-based programs offered 8.4 Increase extracurricular arts-based programs offered 8.5 Increase extracurricular arts-based programs offered 9.5 Incr	2.1						See Fig. 17	n	A44 1				0200 150000 000	
Providing opportunities that support student interests and abilities	2.1.1		0.25	0.9	Percent		State Fiscal Year		Attendance reports		Health and wellness	Students, staff		
Student interests and abilities Stud						greater than		participating		records				
2.1.2 Increase extracurricular arts-based programs 2 2 Count programs 2 2 Count Equal to or greater than 2 3 Count Equal to or greater than Count programs offered Count programs offered Count programs Count pro														
2.1.2 Increase extracurricular arts-based programs 2 2 Count programs Equal to or greater than State Fiscal Year programs offered Department records Fine Arts records Social and emotional well-being Students, staff 0200.150000.000; 0201.50000.000; 0202.050000.000; 0202.050000.000; 0202.05000.00000; 0202.05000.0000; 0202.05000.0000; 0202.05000.0000; 0202.05000.0000; 0202.05000.0000; 0202.05000.0000; 0202.05000.0000; 0202.05000.0000; 0202.05000.0000; 0202.05000.0000; 0202.05000.0000; 0202.05000.0000; 0202.05000.00000.0000; 0202.05000.00000.0000; 0202.05000.00000.0000; 0202.05000.00000.00000.0000; 0202.05000.00000.0000.0000.00000.00000.00000.0000		statem merests and aomities												
2.1.2 Increase extracurricular arts-based programs 2 2 Count programs 2 2 Count programs 2 2 Count programs 2 3 Count programs 2 3 Count programs 3 Count progra														
2.1.2 Increase extracurricular arts-based programs 2														
programs greater than programs offered being 0201.10000.000; 0202.050000.000; 0100.010000.000; 0100.01000.000; 0100.01000.000; 0400.00000.000; 0400.00000.000; 0500.05000.0000.000; 0500.05000.0000.0						1							9809.260000X000	
programs greater than programs offered being 0201.10000.000; 0202.050000.000; 0100.010000.000; 0100.010000.000; 0400.00000.000; 0400.00000.000; 0600.00000.000; 0500.05000.0000.000; 0500.05000.000; 0500.050000.000; 0500.050000.000; 0500.050000.000; 0500.050000.000; 0500.050000.000; 0500.050000.000; 0500.050000.000; 0500.050000.000; 0500.050000.000; 0500.050000.000; 0500.050000.000; 0500.050000.000; 0500.05000.000; 0500.050000.000; 0500.05000.0000.0	2.1.2	Increase extracurricular arts-based	2	2	Count	Equal to or	State Fiscal Year	Number of extracurricular arts	Department records	Fine Arts records	Social and emotional well-	Students, staff	0200.150000.000;	
0100.010000.000; 0400.000000.000; 06600.00000.000; 9500.050000.000; 9809.260000X000									-					
0400.000000.000; 0600.000000.000; 9500.050000.000; 9809.260000X000														
0600.00000.000; 9500.050000.000; 9809.260000X000														
9500.050000.000; 9809.260000X000						l								
9809.260000X000						l								
						l								
3.1 Increase literacy and technology skills for students and staff State Objective: Education, Training, and Human Development													7007.2000007000	

Perf. Measure					Desired							State Funded Program
Number	Description	Base	Target	Value Type	Outcome	Time Applicable	Calculation Method	Data Source	Data Location	Stakeholder Need Satisfied	Primary Stakeholder	Number Responsible Notes
3.1.1	Students in Kindergarten through 5th grade receiving instruction from the SCSDB Reading Interventionist will demonstrate growth related to reading fluency	0.75	0.9	Percent	Equal to or greater than	State Fiscal Year	Percent of K-5th grade students demonstrating growth	Fountas and Pinnell Benchmark Assessments	Education Services data	Academic achievement	Students, staff	0200.150000.000; 0201.10000.000; 0202.050000.000; 0302.000000.000; 0100.010000.000; 0400.000000.000; 0600.000000.000; 9500.050000.000
3.1.2	Certified staff will demonstrate increased proficiency with targeted assistive technologies	0	0	Percent	Equal to or greater than	State Fiscal Year	Percent of staff demonstrating proficiency	Pre- and post-survey data	Education Services data	Academic achievement and accessibility	Students	0100.010000.000; 0200.150000.000; 0201.10000.000; 0202.050000.000; 0400.000000.000
3.1.3	Certified teachers will demonstrate active monthly usage of the Learning Object Repository	0	0	Percent	Equal to or greater than	State Fiscal Year	Percent of staff actively using the LOR	LOR usage reports	Education Services data	Academic achievement	Certified staff, students	0100.010000.000; 0200.150000.000; 0201.10000.000; 0202.050000.000; 0400.000000.000
3.2	Increase social-emotional learning and	well-being							State Objective:	Education, Training, and H		
3.2.1	Develop and implement a Social Emotional Learning (SEL) program with ongoing training for certified staff	0	1	Percent	Equal to or greater than	State Fiscal Year	Percent of certified staff participating in Professional Learning Communities focused on SEL	Sign in sheets	Education Services data	Social and emotional well- being	Certified staff, students	0100.010000.000; 0200.150000.000; 0201.10000.000; 0202.050000.000; 0400.000000.000
3.3	Increase college and career readiness sk									Education, Training, and H		
3.3.1	12th grade students in the School for the Blind and the School for the Deaf will earn a minimum of three industry credentials	0	1	Percent	Equal to or greater than	State Fiscal Year	Percent of 12th graders earning three or more industry credentials	Education records/transcripts	Education Services data	College and career readiness	High school students	0200.150000.000; 0201.10000.000; 0202.050000.000; 0302.000000.000; 0100.010000.000; 0400.000000.000; 0600.000000.000; 9500.050000.000
4.1	Implement statewide Visual Language S old and support language development a				eds for d/Deaf :	and Hard-of-Hearin	g children birth to five years		State Objective:	Education, Training, and H	uman Development	
4.1.1	Establish Deaf Mentoring/Coaching program by offering training to d/Deaf and Hard-of-Hearing mentors/coaches to increase visual language exposure for children and families served	0	15	Count	Equal to or greater than	State Fiscal Year	Total number of trained deaf mentor/coaches	Department records	SCSDB Dashboard	Provides information services and support	Deaf and hard-of-hearing children age 0-5	0100.010000.000; 0504.010000.000; 9500.050000.000
4.1.2	Provide visual language assessment training to measure language development outcomes for d/Deaf and Hard-of-Hearing children	0	0	Count	Equal to or greater than	State Fiscal Year	Total number of assessments provided to children	Department records	SCSDB Dashboard	Provides information services and support	Deaf and hard-of-hearing children age 0-5	0100.010000.000; 0504.010000.000; 9500.050000.000
4.2	Deliver technical assistance and training					nsory loss (Deafblin	d) designed to		State Objective:	Education, Training, and H	uman Development	
	improve communication strategies and	access to the	general educat	ion curriculum	ı							
4.2.1	Increase number of newly identified children with Deafblindness for reporting to the National Child Count	24	20	Count	Equal to or greater than	State Fiscal Year	Number of newly identified Deafblind children reported on the National Child Count	Department records	SCSDB Dashboard	Provides an accurate count of students who are Deafblind in SC	NCDB/OSEP	0100.010000.000; 0200.150000.000; 0201.100000.000; 0202.050000.000; 0504.010000.000; 9500.050000.000
4.2.2	Provide professional development opportunities to meet the needs of early intervention and school district personnel and families	40	40	Count	Equal to or greater than	State Fiscal Year	Total number of workshops and trainings provided	Department records	SCSDB Dashboard	Provides information services and support	Early intervention team members, local school district personnel, families	0100.010000.000; 0504.010000.000; 9500.050000.000
5.1	Develop and implement a 5-year SC Per	rmanent Impr	ovement Plan a	ligned with the	campus maste	er plan			State Objective:	Maintaining Safety, Integri	ty and Security	
5.1.1	Complete demolition phase of campus master plan, removing all building that do not require a replacement prior to demolition	0	1	Percent complete	Complete	State Fiscal Year	Percent of buildings removed	Department records	Capital Projects records	Safety and security	Students, staff, community	0100.010000.000; 0600.000000.000; 9500.050000.000

Perf. Measure Number	Description	Base	Target	Value Type	Desired Outcome	Time Applicable	Calculation Method	Data Source	Data Location	Stakeholder Need Satisfied	Primary Stakeholder	State Funded Program Number Responsible	
5.1.2	Complete renovation of campus buildings, including roof replacement, as identified by the campus master plan and CPIP	0	0	Percent	Complete		Percent of renovations completed as assessed by the agency	Department records	Capital Projects records	Safety and security	Students, staff, community	0100.010000.000; 0600.000000.000; 9500.050000.000	

Budget Data

as submitted for the Accountability Report by: H750 - SCHOOL FOR THE DEAF & BLIND

				(Actual)		(Actual)	(Actual)	(Actual)			(Projected)	(Projected)	(Projected)
State Funded Program No.	State Funded Program Title	Description of State Funded Program		General		Other	Federal	Total	(Projected) General2		Other	Federal4	Total
0100.010000.000	Administration	Provides logistical support for all other program areas, strategic leadership, and oversight of compliance with regulatory standards. Includes campus safety and security. Also includes all technology related costs.	S	4,477,171.00	\$	552,194.00	\$ 53,656.00	\$ 5,083,021.00	\$ 4,701,029.55	S	579,803.70	\$ 56,338.80	\$ 5,337,172.05
0106.050000X000	S C Assoc For The Blind	Pass through appropriation	\$	138,256.00	\$	-	\$ -	\$ 138,256.00	\$ 138,256.00	\$	-	\$ -	\$ 138,256.00
0200.150000.000	Multihandicapped Education	Specialized instruction and educational services for students who are deaf, blind, and sensory multi-disabled. Educational programming and services are provided through age 21.	\$	851,094.00	\$	629,725.00	\$ -	\$ 1,480,819.00	\$ 893,648.70	S	661,211.25	\$ -	\$ 1,554,859.95
0201.100000.000	Blind Education	Specialized instruction and educational services for students who are blind/visually impaired. Educational programming and services are provided through age 21.	\$	740,697.00	\$	623,952.00	\$ -	\$ 1,364,649.00	\$ 777,731.85	S	655,149.60	\$ -	\$ 1,432,881.45
0202.050000.000	Deaf Education	Specialized instruction and educational services for students who are deathard of hearing. Educational programming and services are provided through age 21.	\$	630,914.00	S	453,990.00	\$ -	\$ 1,084,904.00	\$ 662,459.70	S	476,689.50	\$ -	\$ 1,139,149.20
0302.000000.000	Student Support Services	Specifically designed support services for students with sensory disabilities.	\$	1,403,029.00	\$	2,810,752.00	\$ 134,347.00	\$ 4,348,128.00	\$ 1,473,180.45	S	2,951,289.60	\$ 141,064.35	\$ 4,565,534.40
0400.000000.000	Residential Life	Provides students with opportunities to learn essential life skills.	\$	2,068,951.00	\$	115,224.00	\$ -	\$ 2,184,175.00	\$ 2,172,398.55	\$	120,985.20	\$ -	\$ 2,293,383.75
0504.010000.000	Outreach Services	The provision of services to individuals with sensory disabilities, their families, and the professionals who serve them.	\$	830,883.00	\$	4,509,723.00	\$ 1,182,452.00	\$ 6,523,058.00	\$ 872,427.15	S	4,735,209.15	\$ 1,241,574.60	\$ 6,849,210.90
0600.000000.000	Physical Support	Responsible for the development, maintenance, housekeeping, and grounds keeping of the 160 acre, 38 building, 162 year-old campus.	\$	2,054,490.00	\$	-	\$ -	\$ 2,054,490.00	\$ 2,157,214.50	\$	-	\$ -	\$ 2,157,214.50
9500.050000.000	State Employer Contributions	Employer paid fringe benefits	\$	3,444,484.00	S	3,339,153.00	\$ 307,157.00	\$ 7,090,794.00	\$ 3,616,708.20	\$	3,506,110.65	\$ 322,514.85	\$ 7,445,333.70
9800.010000X000	Early Childhood Center	State appropriation for special capital project	\$	55,004.00	\$	-	\$ -	\$ 55,004.00	\$ -	\$	-	\$ -	\$ -
9804.210000X000	Auditory Enhancement	State appropriation for special project (audiology services)	\$	35,252.00	\$	-	\$ -	\$ 35,252.00	\$ -	S	-	\$ -	\$ -
9805.200000X000	Audio Description Devices	State appropriation for special project	\$	784.00	\$	-	\$ -	\$ 784.00	\$ -	\$	-	\$ -	\$ -
9809.240000X000	Records Management	State appropriation for special project	\$	22,273.00	\$	-	\$ -	\$ 22,273.00	\$ -	\$	-	\$ -	\$ -
9809.260000X000	School Buses	State appropriation for the purchase of school buses	\$	-	\$	-	\$ -	\$ -	-	S	-	\$ -	\$ -
9810.220000X000	Distance Learning	State appropriation for special project	\$	1,531.00	\$	-	\$ -	\$ 1,531.00	\$ -	\$	-	\$ -	\$ -
9810.230000X000	Educational Technology	State appropriation for special project	\$	11,865.00	\$	-	\$ -	\$ 11,865.00	\$ -	\$	-	\$ -	\$ -
9810.250000X000	Student Response Services	State appropriation for special project	\$	6,931.00	\$	-	\$ -	\$ 6,931.00	\$ -	\$	-	\$ -	\$ -

Legal Data as submitted for the Accountability Report by: H750 - SCHOOL FOR THE DEAF & BLIND

Law number	Jurisdiction	Туре	Description	Purpose the law serves:	Notes:	Changes made during FY2022
§ 59-47-10	State	Statute	Code of Law for Agency/School to provide educational services for children with sensory disabilities	,	Education for children with sensory disabilities	
\$ 59-47-100	State	Statute	Code of Law for Agency/School to provide educational services for children with sensory disabilities	Requires a service	Education for children with sensory disabilities	No Change
§ 59-47-110	State	Statute	Code of Law for Agency/School to provide educational services for children with sensory disabilities	Requires a service	Education for children with sensory disabilities	No Change
\$ 59-47-120	State	Statute	Code of Law for Agency/School to provide educational services for children with sensory disabilities	*	Education for children with sensory disabilities	No Change
§ 59-47-20	State	Statute	Code of Law for Agency/School to provide educational services for children with sensory disabilities	Requires a service	Education for children with sensory disabilities	No Change
§ 59-47-30	State	Statute	Code of Law for Agency/School to provide educational services for children with sensory disabilities	Requires a service	Education for children with sensory disabilities	No Change
§ 59-47-40	State	Statute	Code of Law for Agency/School to provide educational services for children with sensory disabilities	*	Education for children with sensory disabilities	C
\$ 59-47-50	State	Statute	Code of Law for Agency/School to provide educational services for children with sensory disabilities	Requires a service	Education for children with sensory disabilities	No Change
\$ 59-47-60	State	Statute	Code of Law for Agency/School to provide educational services for children with sensory disabilities	Requires a service	Education for children with sensory disabilities	No Change
§ 59-47-70	State	Statute	Code of Law for Agency/School to provide educational services for children with sensory disabilities	Requires a service	Education for children with sensory disabilities	No Change
§ 59-47-80	State	Statute	Code of Law for Agency/School to provide educational services for children with sensory disabilities	Requires a service	Education for children with sensory disabilities	No Change
\$ 59-47-90	State	Statute	Code of Law for Agency/School to provide educational services for children with sensory disabilities	Requires a service	Education for children with sensory disabilities	No Change
DEA	Federal	Statute	This law ensures services to children with disabilities	Requires a service	Education for children with disablities	No Change
McKinney-Vento	Federal	Statute	Homeless	Requires a service	Education for homeless students	No Change
Perkins IV	Federal	Statute	Career and Technology Education	Requires a service	Career and Technology Education for children	No Change
Fitle 59 Ch 47	State	Statute	Code of Law for Agency/School	Requires a service	Education for children with sensory disabilities	No Change
Γitle II	Federal	Statute	Highly Qualified Teachers	Requires a service	Professional Development for teachers	No Change
Title III	Federal	Statute	ESOL	Requires a service	Education for English as a Second Language students	No Change

Services Data as submitted for the 2022 Accountability Report by: H750 - SCHOOL FOR THE DEAF & BLIND

				Division or major organizational unit	Description of division or major	Primary negative impact if	Changes made to services	Summary of changes to
Description of Service	Description of Direct Customer	Customer Name	Others Impacted by Service	Division or major organizational unit providing the service.	organizational unit providing the service.		during FY2022	Summary of changes to services
Comprehensive educational	General Public		Families	Educational, Residential, and Related		Students with sensory disabilities	No Change	
programming and services to meet the educational and accessibility needs for children with sensory disabilities.		disabilities in SC		Services	Carolina	would not be afforded quality educational opportunities specifically designed to meet sensory impairments	Ü	
Educational services and support to school districts in South Carolina to meet the educational and accessibility needs for children with sensory disabilities.	School districts across the state of SC serving students with vision impairments	School districts	Students; families	Outreach	Vision Services	School districts would be unable to provide students with vision impairment with the educational opportunities specifically designed to for the blind/visually impaired.	No Change	
Educational services and support to school districts in South Carolina to meet the educational and accessibility needs for children with sensory disabilities.	School districts across the state of SC serving students who are deat/hard of hearing	School districts	Students; families	Outreach	Deaf/Hard of Hearing Services	School districts would be unable to provide students who are deafbard of hearing with educational opportunities specifically designed to for the students with hearing loss.	No Change	
Educational and community based interpreting	Executive Branch/State Agencies	Executive Branch; state agencies		Outreach	Interpreting Services	Individuals with hearing loss would not be afforded appropriate access as required by ADA	No Change	
Educational and community based interpreting	Judicial Branch	Judicial branch		Outreach	Interpreting Services	Individuals with hearing loss would not be afforded appropriate access as required by ADA	No Change	
Educational and community based interpreting	Local Governments	Local Governments		Outreach	Interpreting Services	Individuals with hearing loss would not be afforded appropriate access as required by ADA	No Change	
Educational and community based interpreting	Industry	Industry		Outreach	Interpreting Services	Individuals with hearing loss would not be afforded appropriate access as required by ADA	No Change	
Educational and community based interpreting	Professional Organization	Professional Organization		Outreach	Interpreting Services	Individuals with hearing loss would not be afforded appropriate access as required by ADA	No Change	
Educational and community based interpreting	Private/Public Entities in South Carolina requesting interpreting services	General Public		Outreach	Interpreting Services	Individuals with hearing loss would not be afforded appropriate access	No Change	
Large Print and Braille Materials		School districts	Students; families	Outreach	Children with sensory disabilities across South Carolina	Students with vision loss would not be afforded accessible instructional materials	No Change	
Early Intervention Services for children with sensory disabilities and their families	DHHS and BabyNet	Children birth to age 5 with sensory loss	families	Outreach	Early Intervention Services	Children birth to age 5 with sensory loss would not be afforded specialized intervention services to support hearing and/or vision loss	No Change	
Statewide Deaf/Hard of Hearing Consultant for the SC Department of Education	SCDOE	Executive Branch; state agencies		Outreach	Statewide Deaf/Hard of Hearing Consultant	Individuals with hearing loss would not be afforded appropriate accessibility/supports	No Change	
Statewide Vision Consultant for the SC Department of Education	SCDOE	Executive Branch; state agencies		Outreach	Statewide Vision Consultant	Iindividuals with vision loss would not be afforded appropriate accessibility/supports	No Change	
Preschool program for children with sensory disabilities in Spartanburg County	Spartanburg County First Steps	General Public		Outreach	Kelly's Kids	Children birth to age 3 with sensory losswould not be afforded specialized intervention services to support hearing and/or vision loss	No Change	

70	000
	022

Partnerships Data as submitted for the 2022 Accountability Report by:

H750 - SCHOOL FOR THE DEAF & BLIND

Type of Partner Entity	Name of Partner Entity	Description of Partnership	Change to the partnership during the past fiscal year
Professional Association	AdvancEd	Accreditation	Amend
Local Government	Local Law Enforcement	SROs	No Change
State Government	SC Commission for the Blind	Workplace training for future transition	No Change
State Government	SC Department of Corrections	Braille Production Center-Leath Correction Facility	No Change
State Government	SC Department of Education	Educational Programs	No Change
K-12 Education Institute	SC School Districts	Provide specialized instructional services for children with sensory impairments	No Change
State Government	SC Vocational Rehabilitation	Workplace training for future transition	No Change
Professional Association	SCASA	Educational Professional Development	No Change
State Government	SCDDSN	Service provider for EI services for children with disabilities	No Change
State Government	SCDHHS/Baby Net	Early Intervention services for children ages 0 - 3	No Change
K-12 Education Institute	Spartanburg School Districts 6 and 7	Spartanburg School Districts 6 and 7	No Change
Higher Education Institute	USC Upstate	Training in the Universal Braille Code	No Change
Non-Government Organization	Arts in Basic Curriculum Institute	Fine Arts Grant and state-wide teacher partnership	Add

Reports Data as submitted for the Accountability Report by: H750 - SCHOOL FOR THE DEAF & BLIND

Report Name	Law Number (if applicable)	Summary of information requested in the report	Date of most recent submission DURING the past fiscal year	Reporting Frequency	Type of entity/entities	Method to access the report	Direct access hyperlink or agency contact (if not provided to LSA for posting online)	Changes to this report during the past fiscal year	Explanation why a report wasn't submitted
Agency Accountability Report	§1-1-810	The report "must contain the agency's or department's mission, objectives to accomplish the mission, and performance measures that show the degree to which objectives are being met." Agencies must "identify key program area descriptions and expenditures and link these to key financial and performance results measures."	September-21	Annually	Governor or Lt. Governor AND Legislative entity or entities	Provided to LSA for posting online		No Change	
Agency Technology Plan	SC H4100, Part 1B, Proviso 1.70	To provide 5 year technology plan/Support for Erate	December-21	Annually	South Carolina state agency or agencies	Available on another website	Trad Robinson trobinson@scsdb.org	No Change	
Annual Budget Submission	SC H4100, Part 1B, Proviso 117.1	To provide budget request annually to the EBO	September-21	Annually	South Carolina state agency or agencies	Available on another website	https://admin.sc.gov/sites/default/files/budget/FY23%20H750%20- %20School%20for%20The%20D caf%20and%20The%20Blind%20 REVISED%2012.8.21.pdf	, c	
CAFR		Provides a consolidated annual finance report	October-21	Annually	South Carolina state agency or agencies	Available on another website	https://eg.sc.gov/financial- reports/annual-comprehensive- financial-reports-acfrs	No Change	
Child Counts Data Reports	Title 1, Part A, Subsection 618 of IDEA	Provides data analysis for School Profile Reports	November-21	Annually	South Carolina state agency or agencies	Available on another website	https://enrich.scsdb.org/StateColle ctionsAu/ViewCollectionPeriod.as px?per=9b38ac72-316c-4869-81cf afeebb12402f	_	
Civil Rights Data Collection	CFR § 100.6(b); 34 CFR § 106.71; 34 CFR § 104.61	Ensures OCR compliance	July-21	Annually	Entity within federal government	Available on another website	https://ocrdata.ed.gov/	No Change	
CPIP	§2-47-45	Provides a long range facilities plan for agency capital improvement projects	June-22	Annually	South Carolina state agency or agencies	Available on another website	https://www.admin.sc.gov/sites/de fault/files/budget/2021/%20/Compr ethensive%20Permanent%20Impr ovement%20Plam%20- %20Statewide%20- %20Statewide%20- %20Summary.pdf	No Change	
Drop Out/Truancy Data Collection	Reg. 43-247	Provides agency with summary information on student truancy and drop outs	October-21	Annually	South Carolina state agency or agencies	Available on another website	https://enrich.scsdb.org/StateColle ctionsAu/ViewCollectionPeriod.as px?per=5caa3338-48b0-4a54- 83be-e75a87f6dd30	No Change	
EEO Report to General Assembly		To provide updated EEO information about agency	October-21	Annually	South Carolina state agency or agencies	Provided to LSA for posting online	https://scstatchouse.gov/reports/H umanAffairsComm/SCHAC%20R eport%20to%20the%20General% 20Assembly%202022.pdf	_	
Fees and Fines Report	§59-47-100	Agency report of all aggregate amounts of fines and fees that were charged and collected by the agency in the previous fiscal year	September-21	Annually	South Carolina state agency or agencies	Available on another website	www.scsdb.org	No Change	
Fine Arts Strategic Plan		Fine Arts Strategic Planning	June-22	Annually	South Carolina state agency or agencies	Available on agency's website	https://www.grantinterface.com/H ome/Logon?urlkey=scarts	No Change	

Report Name	Law Number (if applicable)	Summary of information requested in the report	Date of most recent submission DURING the past fiscal year	Reporting Frequency	Type of entity/entities	Method to access the report	Direct access hyperlink or agency contact (if not provided to LSA for posting online)	Changes to this report during the past fiscal year	Explanation why a report wasn't
HR Audit Report		Annual agency HR Audit		Every Two years	South Carolina state agency or agencies	Electronic copy available upon request	Monique Mosley mmosley@scsdb.org	No Change	An annual HR audit was not completed in FY2022 due to satisfactory results in the May 2021 audit and this placed the agency on a 2 year review cycle with the next scheduled HR audit in FY2023.
Minority Utilization Plan		To provide update on agencies use of minority businesses	November-21	Quarterly	South Carolina state agency or agencies	Available on another website	https://osmba.sc.gov/about.html	No Change	
OSEP District Profiles	IDEA, Section 616©	Special Education Data	May-22	Annually	South Carolina state agency or agencies	Available on another website	https://ed.sc.gov/districts- schools/special-education- services/data-and-technology-d- t/data-collection-and- reporting/district-lea-profiles/ffy- 2019/	No Change	
Perkins Plan	PL 115-224	Agency Acountability Report for Perkins Funding	September-21	Annually	South Carolina state agency or agencies	Available on another website	https://appportal.ed.sc.gov/f5-w- 68747470733a2f2f617070312e65 642c73632e6766765\$/apps/gaps/? urvey/SectionASummary?AP=H6 3010107123_1&EntityCd=5207- 000	No Change	
SCDOE PowerSchool Data Collection Reports		Provides agency with school data collection reporting	June-22	Annually	South Carolina state agency or agencies	Available on another website	https://enrich.scsdb.org/StateColle ctionsAu/ViewCollectionPeriod.as px?per=5caa3338-48b0-4a54- 83be-e75a87f6dd30		
School Strategic and Renewal Plan		Provides agency with 5 year strategic plan for campus based school program	April-22	Annually	South Carolina state agency or agencies	Available on another website	https://appportal.ed.sc.gov/f5-w- 68747470733a2f2f617070312e65 642e73632e676676\$\$/apps/Strate gicRenewal/index.cfm?event=gen eral.index	No Change	
State Auditor's Annual Audit		Annual financial audit by accountants.	July-21	Annually	South Carolina state agency or agencies	Available on another website	https://osa.sc.gov/wp- content/uploads/2021/10/School- for-the-Deaf-and-the-Blind-H75- Final.pdf	No Change	
State Report Card		Provides agency annual report on school performance based upon EOC established standards		Annually	South Carolina state agency or agencies	Available on another website	https://screporteards.com/overvie w/?q=eT0yMDlxJnQ9RCZzaWQ 9NTIwNzAwMA	Amend	Per the SC Department of Education, SCSDB follows the same report card criteria as local school districts rather than a separate report card; however, due to our small sample size, many data points do not apply